



2022-23 MEN'S BASKETBALL GAME NOTES

GAME 20 • SIENA • FRIDAY, JANUARY 27, 2023

7 p.m. • Albany, NY • MVP Arena • ESPNU (Robert Lee & Terrence Oglesby)



Twitter Facebook Instagram @IonaGaels, @IonaGaelsMBB, #GaelNation

2022-23 SCHEDULE/RESULTS

Overall: 13-6 H: 6-1 A: 2-3 N: 5-2 MAAC: 6-2

Date Day Opponent Time/Result

NOVEMBER (2-2)

7 Mon PENN (ESPN+) W, 78-50

11 Fri at Hofstra (FloSports) L, 78-83

Basketball Hall of Fame Showcase - Uncasville, CT

18 Fri vs. Vermont (ESPN+) W, 71-50

Las Vegas Holiday Classic - Las Vegas, NV

27 Sun vs. Santa Clara (PPV) L, 76-86

DECEMBER (7-2)

2 Fri NIAGARA* (ESPN3) W, 78-56

4 Sun CANISIUS* (ESPN+) W, 90-60

6 Tue SAINT LOUIS (ESPN+) W, 84-62

Basketball Hall of Fame Invitational - Brooklyn, NY

11 Sun vs. St. Bonaventure (YES) W, 72-57

Coaches v. Cancer Challenge - Union, NJ (Kean Univ.)

13 Tue vs. Princeton (SNY/ESPN+) W, 70-64

18 Sun at New Mexico (FS1) L, 74-82

Diamond Head Classic - Honolulu, HXC I

22 Thu vs. SMU (ESPN) L, 81-85

23 Fri vs. Seattle (ESPN) W, 83-72

25 Sun vs. Pepperdine (ESPN) W, 76-66

JANUARY (4-2)

1 Sun SAINT PETER'S (ESPN3) W, 73-55

6 Fri at Marist* (ESPN+) W, 84-57

8 Sun at Quinnipiac* (ESPN+) L, 58-81

13 Fri FAIRFIELD* (ESPN+) W, 75-69

15 Sun RIDER* (ESPN3) L, 67-60

20 Fri at Manhattan* (ESPN+) W, 84-76 OT

27 Fri at Siena* (ESPN) 7 p.m.

29 Sun QUINNIPIAC* (ESPN3) 1 p.m.

FEBRUARY

3 Fri MOUNT ST. MARY'S* (ESPN3) 7 p.m.

5 Sun at Fairfield* (ESPN+) 2 p.m.

10 Fri at Canisius* (ESPN/3) 7 p.m.

12 Sun at Niagara* (ESPN+) 1 p.m.

17 Fri MANHATTAN* (ESPN/3) 7 p.m.

19 Sun at Saint Peter's* (ESPN+) 2 p.m.

24 Fri at Mount St. Mary's* (ESPN+) 7 p.m.

26 Sun SIENA* (ESPN3) 1 p.m.

MARCH

2 Thu MARIST* (ESPN3) 7 p.m.

4 Sat at Rider* (ESPN+) 7 p.m.

2023 MAAC Championship - Atlantic City, NJ

7 Tue Opening Round (ESPN+/+)

8 Wed Quarterfinal Round (ESPN+/+)

9 Thu Quarterfinal Round (ESPN+/+)

10 Fri Semifinal Round (ESPN/ESPNNEWS)

11 Sat Championship Game (ESPN)

Home events in CAPS & BOLD;
MAAC Games noted by an asterisk
All times are Eastern

The Iona University men's basketball team (13-6, 6-2 MAAC) heads North to take on Siena (13-7, 7-2 MAAC) in a battle for first place in the MAAC standings Friday night on ESPNU.

IONA VS. SIENA - SERIES HISTORY

- The Gaels and Saints meet for the 121st time in history with Iona holding a 67-53 advantage.
- Siena is tied for the Maroon & Gold's second most frequent opponent (Saint Peter's 127, Fairfield 120).
- Iona maintains the series lead after winning 19 of the last 27 meetings following a 10-game losing streak.
- The Gaels are 29-30 on Siena's home floor.

SCOUTING SIENA (13-7, 7-2 MAAC)

- Siena holds a 7-2 record in MAAC play and stand in first place. The Saints have won eight of their last 10 games.
- Three players average 10 or more points led by **Javian McCollum's** 15.8 ppg. McCollum also leads with 3.8 apg and is No. 2 with 32 3FG. He is fifth in MAAC in scoring and assists.
- Jackson Stormo** averages 13.7 ppg, a team best 1.5 bpg (No. 4 in MAAC) and is No. 2 with 5.3 rpg.
- Andrew Platek** averages 10.4 ppg leads with 45 3FG. His 45.9 3FG% leads the MAAC while his 2.2 makes per game is third.
- Jared Billups** leads with 6.7 rpg.
- The Saints were picked sixth in the MAAC Preseason Coaches' Poll.

GAELS IN MAAC REGULAR SEASON PLAY

- Since the inception of the MAAC in the 1981-82 season, Iona has compiled a 426-257 (.624) record in regular season play.
- The Gaels' 426 wins and .624 win percentage are the highest of any current MAAC member.
- The Gaels became the first team to reach 400 wins with its win at Rider on Dec. 19, 2020.
- Iona is currently 88 wins ahead of Siena, the No. 2 team on the list.

GAELS IN MAAC PLAY AWAY FROM HOME

The Gaels improved to 14 games over .500 in MAAC road contests all-time following its win at Manhattan last Friday. Iona holds a **176-160 (.524)** in its 42nd season in the MAAC.

Iona vs. Siena

Overall: 67-53 (.558) Rick Pitino (7-1)

Home: 27-22

Away: 29-30

Neutral: 11-1

LAST 15 MEETINGS

Date	W-L	Score	Site
2/22/16	W	87-81	A
3/6/16	W	81-70	A
1/27/17	W	77-66	A
2/7/17	L	79-81	H
3/6/17	W	87-86	A
1/11/18	W	71-69	H
2/12/18	L	78-82	A
2/2/19	L	54-56	H
2/13/19	W	57-52	A
3/10/19	W	73-57	Albany
1/31/20	L	64-87	H
2/19/20	L	64-65	A
3/10/21	W	55-52	Atl. Cty.
1/25/22	W	74-57	H
2/11/22	L	64-70	A

120 games






Iona 8,511 pts 70.9 ppg

Siena 8,272 pts 68.9 ppg

GAELS VS. SAINTS

NAME	GP	MIN	PTS	REB	AST
JeanLouis	3	28.3	8.0	3.7	1.7
Slazinski	2	18.5	8.0	2.0	0.0
Joseph	3	29.7	5.0	9.3	2.0
Clayton	2	15.0	3.5	2.5	1.0
Shema	3	8.0	2.7	1.0	0.3
Weiss	2	1.5	0.0	0.0	0.0

LAST GAME'S STARTERS

				
0 JEANLOUIS GR • GUARD	1 CLAYTON JR. SO • GUARD	5 JENKINS JR • GUARD	13 JR JOSEPH JR • FORWARD	55 SHEMA SR • FORWARD
MIN 28.9 PPG 8.7 REB 4.7 AST 2.5 BLK 1.3	MIN 28.8 PPG 15.6 REB 4.3 AST 2.9 FT% 97.9	MIN 34.1 PPG 16.3 REB 4.7 AST 4.8 STL 1.1	MIN 30.4 PPG 15.6 FG% 55.7 REB 8.7 BLK 1.6	MIN 23.3 PPG 5.9 REB 4.2 AST 1.6 BLK 1.5



2022-23 MAAC STANDINGS

SCHOOL	MAAC			OVERALL		
	W	L	PCT	W	L	PCT
SIENA	7	2	.778	13	7	.650
IONA	6	2	.750	13	6	.684
Quinnipiac	6	3	.667	15	5	.750
Rider	6	3	.667	9	9	.500
Fairfield	5	4	.556	9	10	.474
Niagara	5	5	.500	10	9	.526
Manhattan	4	5	.444	6	12	.333
Marist	3	6	.333	7	11	.389
Mt. St. Mary's	3	6	.333	7	13	.350
Canisius	3	7	.300	5	14	.263
Saint Peter's	3	8	.273	8	12	.400

THIS WEEK'S MAAC ACTION

Thursday, January 26, 2023

Fairfield at Mount St. Mary's 7 p.m.

Friday, January 27, 2023

IONA AT SIENA 7 P.M.

Manhattan at Niagara 7 p.m.

Rider at Marist 7 p.m.

Saturday, January 28, 2023

Saint Peter's at Mount St. Mary's 5 p.m.

Sunday, January 29, 2023

Manhattan at Canisius 1 p.m.

QUINNIPIAC AT IONA 1 P.M.

Rider at Fairfield 2 p.m.

Siena at Marist 2 p.m.

Tuesday, January 31, 2023

Marist at Quinnipiac 7 p.m.

Friday, February 3, 2023

Fairfield at Quinnipiac 7 p.m.

MOUNT ST. MARY'S AT IONA 7 P.M.

Saint Peter's at Rider 7 p.m.

Siena at Manhattan 7 p.m.

Canisius at Niagara 8 p.m.

Sunday, February 5, 2023

Canisius at Marist 2 p.m.

IONA AT FAIRFIELD 2 P.M.

Mount St. Mary's at Quinnipiac 2 p.m.

Niagara at Siena 2 p.m.

Rider at Manhattan 2 p.m.

Friday, February 10, 2023

Fairfield at Rider 7 p.m.

IONA AT CANISIUS 7 P.M.

Marist at Saint Peter's 7 p.m.

Quinnipiac at Niagara 7 p.m.

Siena at Mount St. Mary's 7 p.m.



CHASING 1,000

- Junior **Nelly Junior Joseph** has scored **925** points in **70** career games in New Rochelle.
- He is on pace to become the 42nd player in Iona history to record 1,000 career points as a Gael and the first since Rickey McGill and EJ Crawford in 2018-19.
- Several Maroon & Gold performers over the last three seasons have reached the mark for their collegiate careers splitting the effort between Iona and a previous NCAA institution including: **Asante Gist**, **Isaiah Ross**, **Elijah Joiner** and **Tyson Jolly**.

MAAC LEADER BOARD

- **Daniss Jenkins** is the lone MAAC player to appear in the Top 25 of all 11 statistical categories listed on MAACSports.com.
- Jenkins appears on the list for scoring, rebounding, field goal percentage, assists, free throw percentage, steals, 3-point FG percentage, 3-point FG made, blocks, assist/turnover ratio and minutes played.
- **Walter Clayton Jr.** (rebounding) and Rider's Dwight Murray (blocks) appear on 10 of the 11
- Siena's Javian McCollum and Marist's Patrick Garder are on 9 of the 11.

SIX STRAIGHT WEEKLY HONORS

- Juniors **Nelly Junior Joseph** (12/12, 12/19, 12/26, 1/2) and **Daniss Jenkins** (12/5) were named MAAC Player of the Week and freshman **Cruz Davis** was Rookie of the Week in six straight weeks from Dec. 12 - Jan. 9.
- Junior Joseph was also named the MBWA Player of the Week on Dec. 12.
- It was the second time in history a MAAC school has earned the Player of the Week honor five straight times. It eclipsed the program record of four straight set Nov. 29-Dec. 20, 2010 (**Kyle Smyth** and **Mike Glover** [x3]).
- Junior Joseph, has earned six career Player of the Week honors tying **David Laury** and **Scott Machado** for third most at Iona since 1985. Glover and **Mindaugas Timinskas** (7) stand ahead of the Iona junior.
- Four straight Player of the Week honors by one individual has occurred just one other times in the 41-year history of the MAAC. Manhattan's Luis Flores won five straight from Jan. 12-Feb. 10, 2003.
- It is just the fourth time in MAAC history a school has captured at least four in a row, last done by Niagara in 2017-18, also accomplished by Iona in 2010 and Manhattan in 2003..

MID MAJOR POLLING

Iona move back to No. 12 on the CollegeInsider.com Men's Mid-Major Top 25 in the Week 11 release on Jan. 23 following its win over Manhattan.

HYNES DOMINANCE

- Iona had its 21 game Hynes Center winning streak snapped vs. Rider on Jan. 15. With a 6-1 mark to at home to start the 2022-23 campaign, Iona is 19-1 under Rick Pitino while fans have been able to attend.

- It tied the second longest home winning streak in program history, behind 2014-16 (26) and matching 1979-80 and 1951-53.
- The Gaels are 22-3 at home under Coach Pitino and since 2009 they are 157-29 (.844).

ROAD SHOW

- All five true road games for Iona featured the top two largest crowds of the season for its opponent at Hofstra (3,827), New Mexico (14,534), Marist (1,234), Quinnipiac (1,262) and Manhattan (2,345).
- It was Hofstra's largest crowd since the regular season finale in 2019-20 and New Mexico's largest crowd against an opponent other than their in-state arch rival New Mexico State since hosting San Diego State on Mar. 1, 2016.
- The Gaels game at arch-rival Manhattan on Jan. 20 was the Jaspers' first sellout crowd since the Maroon & Gold were in town on Feb. 26, 2016.
- In nine of the 12 true road games Iona played in since in the 2022 calendar year, the program faced either the largest or second largest crowd of the season for its opponent.

WHERE IS IT COMING FROM?

- Five different Gaels have accounted for **18** 20+ point efforts in the team's first **19** contests, tied for the **24th** most in NCAA Division I so far.
- Toledo (27), Detroit (26), Tulane (25) and are the top three teams.
- Indiana is the lone DI programs with seven different 20+ point scorers this year. **16** have six individuals and the Gaels are one of **84** to have five different players.
- Siena is second in the MAAC with **five** players accounting for **14** 20+ point efforts.

BLOCK PARTY

- Through Wednesday's games, Iona ranks No. 2 in the NCAA with 6.2 blocks per game. Utah Valley leads with 6.5.
- Four Gaels average nearly a block or more per game: **Nelly Junior Joseph** (1.58), **Osborn Shema** (1.50), **Berrick JeanLouis** (1.31), and **Daniss Jenkins** (.84).
- Iona recorded 13 blocks in its win over Saint Louis on Dec. 6, the most in a game since a similar effort 18 seasons ago vs. Manhattan at home on Jan. 25, 2004, a span of 592 games. They added 10 in the win over Saint Peter's on Jan. 1 and 12 vs. Rider on Jan. 14.
- The Gaels three 10+ block efforts are tied for second most in the NCAA this season, behind Auburn (4) and matching Illinois, Middle Tennessee and Utah Valley. Only 10 programs in the nation have recorded more than one.
- Since 2001, the program has recorded 16 games with 10 or more blocks and only four with 12 or more, with the two this season.

TAKING CARE OF THE ROCK

- Through its first 19 games and Tuesday's contests, Iona is No. 21 in the NCAA with 10.6 turnovers per game.
- The Gaels rank No. 21 with a +4.0 turnover margin and No. 19 in the country with a 1.44-to-1 assist-to-turnover ratio.
- Iona has committed 10 or less turnovers in nine of its 19 contests.**

TOP 25%

The Gaels other top 80 rankings in the NCAA include:

- Fastbreak Points (24th)
- Three Point Percentage Defense (38th)
- Assists Per Game (47th)
- Scoring Margin (58th)
- Turnovers Forced Per Game (71st)
- Field Goal Percentage Defense (74th)
- Scoring Offense (75th)
- Winning Percentage (77th)

TOP TIER GAELS

Three Iona players rank in the top 75 of an individual statistical category though Thursday's games:

- Walter Clayton Jr.** (FT%, 1st, 97.9)
- Nelly Jr. Joseph** (Double Doubles, 9th, 10)
- Nelly Jr. Joseph** (RPG, 51st, 8.7)
- Nelly Jr. Joseph** (FG%, 53rd, 55.7)
- Daniss Jenkins** (APG, 56th, 4.8)
- Nelly Jr. Joseph** (BPG, 63rd, 1.58)
- Daniss Jenkins** (FGA, 70th, 278)
- Osborn Shema** (BPG, 74th, 1.5)
- Daniss Jenkins** (A/T Ratio, 75th, 2.17)

DYNAMIC (GUARD) DUOS

- Junior **Daniss Jenkins** and sophomore **Walter Clayton** have combined to average 31.9 points per game through the team's first 19 games.
- They currently rank No. 23 in NCAA D-I among guard scoring duos.** Marshall's Taevion Kinsey and Andrew Taylor rank first (40.80 ppg).
- The pair currently rank No. 9 all-time among Iona dynamic guard duos.** Since 1960, a pair of Gael back court mates have averaged 30+ points on 16 occasions (62 years).

TOP 10 IONA GUARD SCORING DUOS

Guard Scoring Duo	Year	PPG
Steve Burt / Ricky Soliver*	2005-06	41.3
Momo Jones / Sean Armand*	2012-13	39.2
Sean Green / Shawn Worthy	1990-91	36.7
Steve Burt / Rory Grimes*	1983-84	35.5
Sean Armand / A.J. English	2013-14	34.7
Tariq Kirksay / Dyree Wilson*	1999-00	33.8
EJ Crawford / Ricky McGill*	2018-19	33.5
Richie Simmonds / Alvin Lott	1986-87	33.1
Daniss Jenkins / Walter Clayton	2022-23	31.9
Art Wiggins / Joe Mazzella	1970-71	31.2

* - Appeared in NCAA Tournament

KING OF THE HILL, TOP OF THE LIST

- No team among the 14 NYC Metropolitan Area Division I basketball programs within 30 miles of the center of NY College basketball, Madison Square Garden has won more games than Iona College in the 27 seasons (515; Hofstra #2, 498).
- Over the last decade-plus, Iona's 261 wins and .643 win percentage are also the best in both categories. (Seton Hall, 238 wins; .583 win pct.)
- Since 1995-96, the Maroon & Gold hold the lead in wins (515), 17 more than Hofstra, 38 more than No. 3 Seton Hall and the top win percentage (.595).
- Iona's 11 postseason appearances (seven NCAA, three NIT, one CIT) since 2010-11 are the most during the time frame, nearly twice as many Seton Hall (5 NCAA, 1 NIT) and St. John's (three NCAA, two NIT).

TOP NEW YORK METRO TEAMS (2010-pres.)*

Team	2010-pres.		1995-pres.	
	W-L	Pct	W-L	Pct.
IONA	261-145	.643	515-351	.595
Seton Hall	238-170	.583	477-387	.552
Wagner	214-160	.572	417-392	.515
Hofstra	226-180	.557	498-369	.574
Long Island	205-186	.524	389-433	.473
St. John's	214-193	.526	455-411	.525

* - all teams with .500 or better record since 2010

ABOUT THAT SCHEDULE

- Iona's 2022-23 non-conference schedule ranked sixth-hardest based on average NET ranking of Division I opponents entering the season.**
- The top 10 lists included: Saint Mary's (72.4), Seton Hall (82.8), UT-Arlington (87.8), Alabama (91.6), Middle Tennessee (92.0), Iona (101.9), Michigan State (103.6), Texas Southern (107.6), North Carolina A&T (114.7) and Auburn (117.4).

MELE KALIKIMAKA ME KA HAU'OLI MAKAHIKI HOU

- For the first time in 78 seasons, Iona played a game on Christmas Day in its win over Pepperdine.
- The Gaels play on New Year's Day for the third time ever this afternoon. It is the first time since 2009 in a loss to Rider at the Hynes Center.

FOUL PLAY

- In its win over Seattle, Iona committed 31 fouls and allowed 45 free throw attempts. Seattle had 20 fouls of their own and allowed 27 freebies.
- It was just the fifth time in the last 13 seasons Iona experienced a combined 70+ combined free throws and first since last January at home vs. Manhattan.
- The 45 free throw attempts by an opponent were the most in the **Rick Pitino**-era at Iona and the most since No. 1 North Carolina attempted 46 on Nov. 18, 2007.
- Among the six times since 2001 an opponent shot 44 or more free throws in a contest; it was Iona's first victory.
- Winning a game under that scenario is rare with NCAA D-I teams posting a 5-28 record when committing 30+ fouls and 4-43 when allowing 40+ free throws.

FUN WITH NUMBERS**Rick Pitino record by month...**

Mth	Pre-Iona	20-21	21-22	22-23	Total
Nov.	71-17	0-1	6-2	2-2	78-22
Dec.	192-45	5-2	4-0	7-2	208-49
Jan.	192-76	0-0	8-1	4-2	202-79
Feb.	174-80	3-2	6-2		183-84
Mar.	138-51	4-1	1-3		143-55
Apr.	3-2	0-0	0-0		3-2
Total	771-271	12-6	25-8	820-291	

Iona All-Time Win-Loss Records**2,157 games played**

All-Time (1940-present) - 1,252-905 (.580)
 Home (1948-present) - 583-194 (.750)
 Away (1948-present) - 376-466 (.447)
 Neutral (1948-present) 217-206 (.513)
 Overtime games (1947-present) - 60-54 (.526)

Home, Away Neutral not available 1940-47

Iona MAAC Records (1982-present)**683 games played**

MAAC All-Time - 426-257 (.624)
 MAAC Home - 241-95 (.717)
 MAAC Away - 176-160 (.524)
 MAAC Neutral - 9-2 (.818)
 MAAC Tournament - 61-28 (.685)

Hynes Athletics Center Records (1974-present)**590 games played**

Overall - 438-152 (.742)
 Non-Conference Games - 197-53 (.788)
 MAAC Games - 241-95 (.717)

INDIVIDUAL CAREER TOTALS

Player	G	Pts	Reb	Ast	Blk	Stl
Joseph	70	925	573	96	121	74
Jenkins	69	727	185	167	41	59
Slazinski	75	495	225	71	14	34
Clayton	48	482	139	98	22	49
JeanLouis	81	464	307	132	69	88
Shema	49	205	157	46	45	17
Davis	18	113	25	19	3	13
Brookshire	36	80	34	20	1	8
Jefferson	13	34	27	15	1	7
Weiss	54	27	20	6	0	12
Sunday	14	25	20	0	3	1
Ayo	9	23	11	3	2	5
Florence	7	7	6	4	1	1
Carey	14	2	5	2	0	0



DOUBLE DIGIT DYNAMICS

Games with: 22-23 21-22 Tot Rec

at least 10 points

Joseph	17	26	54	40-14
Jenkins	17	-	37	24-13
Clayton	12	10	22	14-8
JeanLouis	7	3	16	12-4
Shema	4	1	5	5-0
Slazinski	3	12	20	16-4
Davis	3	-	3	1-2
Brookshire	2	0	2	1-1
Jefferson	1	-	1	0-1

at least 20 points

Clayton	6	1	7	5-2
Jenkins	5	-	7	7-0
Joseph	5	2	7	5-2
Slazinski	1	1	2	1-1
JeanLouis	1	0	1	1-0

at least 30 points

Jenkins	1	-	1	1-0
---------	---	---	---	-----

at least 10 rebounds

Joseph	10	13	27	21-6
Slazinski	2	0	2	0-2
Shema	1	0	3	3-0
Clayton	1	0	1	1-0
JeanLouis	0	0	2	1-1

at least 10 assists

Jenkins	1	-	1	1-0
---------	---	---	---	-----

Double-Doubles

Joseph	10	11	25	20-5
Slazinski	1	0	1	0-1
Clayton	1	0	1	1-0
Jenkins	1	-	1	1-0
JeanLouis	0	0	1	0-1

Leading Scorer (including ties)

Joseph	6	12	20	16-4
Jenkins	6	-	15	8-7
Clayton	6	3	9	6-3
Slazinski	1	2	3	2-1
JeanLouis	1	0	2	2-0

Leading Rebounder (including ties)

Joseph	12	23	45	32-13
Slazinski	3	0	3	1-2
Shema	2	1	4	3-1
JeanLouis	1	3	8	5-3
Jenkins	1	-	1	1-0
Clayton	1	0	1	1-0

Leading Assists (including ties)

Jenkins	11	-	17	12-5
Clayton	6	4	10	8-2
JeanLouis	2	4	11	5-6
Joseph	2	5	10	5-5
Slazinski	2	2	4	2-2
Shema	1	1	2	2-0
Davis	1	-	1	0-1
Brookshire	0	1	1	0-1

PITINO TREE

- Iona played three non-conference opponents whose head coach played for or coached with **Rick Pitino**.
- Santa Clara's **Herb Sendek** served as a graduate assistant for Coach Pitino at Providence from 1985-87 and assistant at Kentucky from 1989-93. He went on to be the head coach at Miami (OH), North Carolina State and Arizona State before his current position at Santa Clara.
- Saint Louis' **Travis Ford** was a three-year point guard for Coach Pitino at Kentucky from 1991-94. He is in his 23rd season as a Division I head coach having led Eastern Kentucky, UMass, and Oklahoma State prior to SLU.
- New Mexico's **Richard Pitino** was on his father's coaching staff at Louisville from 2007-09 and 2011-12. He has been a Division I head coach since 2012 at Florida International and Minnesota before his current gig.

30-PIECED

- Iona's 30-point win over Canisius was its largest margin of victory in a MAAC regular season contest since a 98-64 win at Marist on Feb. 4, 2018.
- It was the largest at the Hynes Center since defeating Saint Peter's 98-61 on Feb. 26, 2012.
- It was Iona's 18th MAAC win of 30+ points in its history.
- The win was also the largest margin of victory by the Gaels under coach Pitino, surpassing their 28-point wins over Penn to open this season and Fairfield to open MAAC play in 2020.
- The Maroon & Gold improved to 10-1 in 30+ point games over the last 13 seasons.

LOU HENSON WATCH LIST

- Nelly Junior Joseph** is the MAAC's lone representative on the 2022-23 Lou Henson National Player of the Year award early season watch list.
- CollegeInsider.com listed 50 players to the watch list for the top mid-major player in Division I.
- While no other MAAC players appear on the list, the Gaels non-conference slate features four including: Hofstra's Aaron Estrada, Penn's Jordan Dingle, Princeton's Tosan Evbuomwan and Seattle's Cameron Tyson.

GAELS PICKED FIRST IN MAAC PRESEASON POLL

- For the second straight year, Iona selected to finish first in the MAAC Preseason Coaches Poll following a regular season championship in 2021-22.
- The Gaels have captured a league best 11 regular season championships in 41 MAAC seasons.

MAAC PRESEASON COACHES POLL

No.	Team (FPV)	Points
1.	IONA (10)	119
2.	Manhattan (1)	104
3.	Rider	101
4.	Quinnipiac	80
5.	Fairfield	77
6.	Siena	70
7.	Marist	41
8.	Niagara	39
	Saint Peter's	39
10.	Mount St. Mary's	34
11.	Canisius	24

JR JOSEPH, CLAYTON JR. NAMED PRESEASON ALL-MAAC

- Junior **Nelly Junior Joseph** and **Walter Clayton Jr.** were Iona's representatives on the Preseason All-MAAC Teams selected by the league's 11 head coaches.
- Junior Joseph was picked on the first team while Clayton Jr. was on the second.

WHO'S BACK?

- Iona returns **seven** players from 2021-22 campaign including starters **Berrick JeanLouis**, **Nelly Junior Joseph** and **Quinn Slazinski**.
- Sophomore **Walter Clayton Jr.** also returns and looks for an elevated role after being a key player off the bench and an MAAC All-Rookie Team selection last year.
- Senior **Osborn Shema** will see minutes in Iona's front-court. When healthy, Shema is an impact performer on the floor.
- Senior captain **Parker Weiss** returns for his fourth season earning a scholarship for his final year.
- Walk-on senior **James Carey** rounds out the Gael returning squad.
- Three of Iona's four graduates from last season are playing pro ball this year: **Dylan van Eyck** (Italy), **Tyson Jolly** (G-League) and **Elijah Joiner** (Cyprus).

WHAT'S NEW?

- Seven players make their Iona debut this season including three transfers and four true freshmen.
- Junior **Daniss Jenkins** comes to Iona via JUCO Odessa College and D-I Pacific. Jenkins was an All-WCC honorable mention selection as a sophomore and All-Rookie as a freshman.
- Sophomore **Anton Brookshire** spent last season in the SEC and Missouri. Brookshire was one of the top scholastic players in Missouri as a high school performer.
- Sophomore **Michael Jefferson** helped lead Northwest Florida State to a JUCO national title while looking to bolster his recruiting profile after graduating high school.

• Texas phenom **Cruz Davis** is joined by Bronx-based Our Savior Lutheran teammates **Sadiku Ibine Ayo** and **Silas Sunday** and Colorado Prep standout **Keither Florence** as Iona's freshman class.

CLASS OF 2022 PROS

- Three of Iona's departing 2021-22 seniors look to continue their basketball careers at the professional level this upcoming season.
- **Tyson Jolly** was the 32nd overall pick by the Greensboro Swarm, the G-League affiliate of the Charlotte Hornets. He is the third Gael in two seasons to be selected in the draft.
- **Dylan van Eyck** signed with Chiusi in the Italian Serie A2 and **Elijah Joiner** with E.N. Paralimni in the Cypriot OPAP Basket League.

EARLY SIGNEE

- **Izaiah Pasha** signed an NLI to play for the Gaels next fall and is the first recruit for the Maroon & Gold for the 2023-24 season.
- Pasha hails from Harrisburg, PA and attends Cardinal O'Hara High School in the suburbs of Philadelphia.
- A 6-5 scoring wing, he thrived at both guard spots as a junior after playing at the wing position in his first two scholastic seasons.
- He chose Iona over offers from Delaware, Xavier, VCU, George Washington, Towson, St. Joseph's and La Salle, among others.

REGULAR SEASON CHAMPS

- Last season Iona claimed its MAAC-record 11th regular season championship.
- Iona last won the regular season title in 2018-19 and has earned five in the last 11 seasons.
- The Gaels regular season titles have come in 1982-83, 1984-85, 1995-96, 1996-97, 1997-98, 2000-01, 2011-12, 2013-14, 2014-15, 2018-19 and 2021-22.

20/20 VISION

- Iona has recorded 23 20+ win seasons in the 77-year history of the program.
- Last season was the 10th 20+ win campaign since 2009-10, spanning the last 13 seasons.
- Iona's has won at least 25 games for the seventh time including four in the last 12 seasons.

20+ WIN SEASONS

1949-50 (21), 1978-79 (23), 1979-80 (29), 1981-82 (24), 1982-83 (22), 1983-84 (23), 1984-85 (26), 1995-96 (21), 1996-97 (22), 1997-98 (27), 1999-00 (20), 2000-01 (22), 2005-06 (23), 2009-10 (21), 2010-11 (25), 2011-12 (25), 2012-13 (20), 2013-14 (22), 2014-15 (26), 2015-16 (22), 2016-17 (22), 2017-18 (20), 2021-22 (25).

17 MAAC WINS

- Iona was the sixth team to earn 17 or more MAAC victories in a single-season. The last team to do such was Monmouth five seasons ago (18 wins, 2016-17).
- Iona's matched its single-season record of 17 set in back-to-back campaigns in 2013-14 and 2014-15.
- The six teams that have won 17 games, include Iona three times, Monmouth twice (2015-16, 2016-17) and Siena (2009-10).
- Monmouth's 18 wins in 2016-17 is the MAAC record.

RICK PITINO ERA YEAR THREE

- Iona College is in its third season under Hall of Fame head coach **Rick Pitino** in 2022-23.
- Coach Pitino was tabbed to lead the program on March 14, 2020 after **Tim Cluess** stepped down for health reasons following the most successful decade in Iona basketball history.
- Coach Pitino spent the prior two seasons Panathinaikos B.C. (PAN-ah-tin-IKE-ohs) in the EuroLeague in Greece.
- The Naismith Hall of Famer begins his 34th year as a head coach of an NCAA Division I program.
- Coach Pitino has led Hawaii, Boston University, Providence, Kentucky, Louisville and Iona to **820** career wins, seven final fours, and two national titles among his numerous career accomplishments.
- The New York native returned home to the Metropolitan area where it all started. Growing up in Manhattan, Pitino starred for the CHSAA's St. Dominic High School on Long Island before his collegiate playing days at UMass and long coaching career.
- He also coached several years with the New York Knicks and Boston Celtics in the NBA.

LET IT RAIN

- After **19 games**, Iona has made a three-pointer in **462** straight and **909** out of its last **911** games.
- In 2019-20, the Gaels eclipsed their previous program record of 385 straight from Jan. 5, 1994 - Dec. 16, 2006.
- The Gaels have failed to hit a three-pointer in just 18 of their **1,137** games played since the line was adopted for the 1986-87 season.

IONA IN SEASON OPENERS

- The Gaels have now posted a 52-24 record in their first game of the season since 1945.
- Iona opened the season at home for the second straight season and the third time in last eight seasons in 2022-23.
- The Maroon & Gold is 17-2 all-time in season openers at the Hynes Center and 37-5 all-time, earning six straight wins.



MAAC PRESEASON COACHES POLL

No.	Team (FPV)	Points
1.	IONA (10)	119
2.	Manhattan (1)	104
3.	Rider	101
4.	Quinnipiac	80
5.	Fairfield	77
6.	Siena	70
7.	Marist	41
8.	Niagara	39
	Saint Peter's	39
10.	Mount St. Mary's	34
11.	Canisius	22

MAAC PRESEASON ALL-MAAC TEAMS

First Team

Supreme Cook	Fairfield
NELLY JR JOSEPH	IONA
Jose Perez	Manhattan
Matt Balanc	Quinnipiac
Dwight Murray Jr.	Rider

Second Team

Jordan Henderson	Canisius
Walter Clayton Jr.	Iona
Ant Nelson	Manhattan
Noah Thomasson	Niagara
Jackson Stormo	Siena

Third Team

Jake Wojcik	Fairfield
Jalen Benjamin	Mount St. Mary's
Dezi Jones	Quinnipiac
Mervin James	Rider
Allen Powell	Rider

NEW YORK METROPOLITAN STANDINGS

School	2010-pres			1995-pres		
	W-L	PCT		W-L	PCT	
IONA	261-145	.643		515-351	.595	
Seton Hall	238-170	.583		477-387	.552	
Wagner	214-160	.572		417-392	.515	
Hofstra	226-180	.557		498-369	.574	
Long Island	205-186	.524		389-433	.473	
St. John's	214-193	.526		455-411	.525	
N.J.I.T.	177-200	.469		329-446	.425	
Saint Peter's	185-212	.466		345-484	.416	
Rutgers	184-215	.461		389-461	.458	
Manhattan	174-214	.448		398-429	.481	
St. Francis (NY)	173-211	.451		372-440	.458	
Columbia	144-196	.424		302-445	.404	
Fordham	137-234	.369		271-526	.340	
Fair. Dickinson	132-248	.347		338-483	.412	



COLLEGEINSIDER.COM MID-MAJOR TOP-25

(Week 11, 1/23/22)

2022-23 potential or scheduled opponents in **BOLD**

Rk.	School (FPV)	Pts.	Conf.
1.)	Gonzaga (24)	761	WCC
2.)	Charleston (7)	746	CAA
3.)	Saint Mary's	718	WCC
4.)	Kent State	687	MAC
5.)	Louisiana	588	Sun Belt
6.)	UC Santa Barbara	574	Big West
7.)	Oral Roberts	553	Summit
8.)	Marshall	537	Sun Belt
9.)	Southern Illinois	467	MVC
10.)	Southern Miss	446	Sun Belt
11.)	SEATTLE	397	WAC
12.)	IONA	349	MAAC
13.)	Liberty	346	ASUN
14.)	SANTA CLARA	315	WCC
15.)	UNCW	301	CAA
16.)	Belmont	261	MVC
17.)	Drake	231	MVC
18.)	Utah Valley	223	WAC
19.)	Toledo	217	MAC
20.)	Milwaukee	143	CAA
21.)	Loyola Marymount	118	WCC
22.)	Sam Houston	109	WAC
23.)	Southern Utah	91	WAC
24.)	UMass-Lowell	90	America East
25.)	Stephen F. Austin	86	WAC

OTHERS RECEIVING VOTES: BYU 71, Samford 66, Furman 64, **PRINCETON** 63, Akron 58, Colgate 55, Cornell 39, UC Irvine 35, UNC Asheville 28, Eastern Washington 26, **QUINNIPIAC** 22, Hawaii 20, Ball State 19, Indiana State 19, Kennesaw State 19, Bradley 16, Norfolk State 15, James Madison 14, Towson 12, Youngstown State 12, UC Riverside 8, San Francisco 7, **SIENA** 7, Eastern Kentucky 6, UNCG 5, **HOFSTRA** 4, SIU-Edwardsville 4, Northern Kentucky 2, Stetson 2, Longwood 1, UNCG 1, Yale 1.

ALL-TIME MAAC STANDINGS

(CURRENT TEAMS BY OVERALL WINS)

School	2011-pres		ALL-TIME		FIRST SEAS
	W-L	PCT	W-L	PCT	
IONA	149-60	.713	426-257	.624	1981
SIENA	116-101	.535	338-249	.576	1989
Manhattan	106-113	.484	328-365	.473	1981
Saint Peter's	103-118	.466	325-370	.468	1981
Fairfield	96-123	.438	320-373	.462	1981
Niagara	90-128	.413	291-297	.495	1989
Rider	121-98	.553	262-209	.556	1998
Canisius	105-109	.491	256-328	.438	1989
Marist	75-144	.342	189-282	.401	1998
Quinnipiac	84-98	.462	84-98	.462	2013
Mt. St. Mary's	3-6	.333	3-6	.333	2022

LUCKY 13, SIX CONFERENCES, FIVE TEAMS

- Iona won its league record 13th MAAC Tournament Championship in 2020-21. The next highest total is five, shared by Siena and Manhattan.
- **Rick Pitino** has earned 13 conference tournament championships in 34 seasons as a Division I head coach.
- Coach Pitino has won championships with Boston University (1983), Kentucky (1992-95, 1996), Louisville (2003, 2005, 2009, 2012-14) and Iona (2021).
- Rick Pitino is the only coach in NCAA Div. I history to win tournaments in six difference conferences (ECAC North, SEC, Conference USA, Big East, American and MAAC).
- Coach Pitino is also just the third head coach in D-I history to take five different schools to the NCAA tournament, joining Tubby Smith and Lon Kruger.

SIX DECADE CLUB

- With Iona's win at Hofstra in 2020-21, Naismith Hall of Fame head coach **Rick Pitino** joined an exclusive club, becoming the sixth head coach to win a Division I college basketball game in six different decades.
- Coach Pitino won his first game in the 1970s with the University of Hawaii in 1976. His stint at Boston University wrapped around the turn of the 1980s decade, where he also won games with Providence and Kentucky. He spent eight seasons with the Wildcats, all in the 1990s. His 2000s and 2010s victories all came while at the Louisville. His first win at Iona on Dec. 5, 2020, also his first this decade.
- Coach Pitino joined contemporaries **Cliff Ellis**, **Jim Boeheim** and **Mike Krzyzewski** who joined the list last season.
- **Bill Reinhart** (1910s-1960s, Oregon, George Washington) and **Tony Hinkle** (1920s-1970s, Butler) were the lone members prior to the turn of the calendar in January.
- **Phog Allen** of Kansas lore, came very close— he coached from the 1900s to the 1950s but in the 1910s, his only year at a Div. I school was at Kansas in 1919-20. The Jayhawks won their first four games that season, but the season opener took place on January 6, 1920. Allen remains one of many "five-decaders".
- *Special thanks to research assistance from STATS, Inc.*

MAAC DOMINANCE

- Iona University is one of 15 schools in NCAA Division I to have an all-time winning record against every opponent in its league.
 - One team in just under half of the 32 conferences holds stake to the claim:
- | | |
|----------------------|-----------------------|
| Amer. East - Vermont | American - Cincinnati |
| ACC - UNC | A-Sun - Liberty |
| Big 12 - Kansas | Big Sky - Weber St. |
| Big West - LBSU | C-USA - UAB |
| Ivy - Penn | MAAC - Iona |
| MEAC - Norfolk St. | Pac-12 - UCLA |
| SEC - Kentucky | WCC - Gonzaga |
| WAC - N. Mexico St. | |

TIME OUT FOR BLACK LIVES / MAAC UNITED FOR JUSTICE

- Time Out for Black Lives is an interactive website where coaches and student-athletes from MAAC basketball programs contribute their time and resources to read children's books in entertaining videos, all focusing on Black culture, history, music and myths.
- The program is a part of the MAAC's United for Justice campaign.
- Iona head coach **Rick Pitino** participated in the effort, reading "*A Nation's Hope: The Story of Boxing Legend Joe Louis*," a story written by Matt De La Pena and illustrated by Kadir Nelson.
- Junior Nelly Junior Joseph read "*Why Hippos Live In Water*," a Nigerian myth recounted by Elphinstone Dayrell.
- Log on to www.timeoutforblacklives.com for the initiative's content.
- The initiative was brought to the MAAC by Coach Pitino following his experience in Greece where a similar reading program sought to teach English to Greek children (Time Out for English).

RICHIE GUERIN'S #14 HANGS IN THE RAFTERS

- Iona honored the legacy of **Richie Guerin '54** by retiring his number 14 on Jan. 31, 2014 the first ever in school history.
- Guerin is an Iona College Goal Club (1983), Marine Corps Sports (2004), and Naismith Memorial Basketball Hall of Fame (2013) inductee who starred for the Maroon & Gold from 1951-1954.
- He rewrote the basketball record books at Iona, scoring 1,375 points and graduated as the leading scorer in school history.
- A two-time All-Metropolitan selection with the Gaels, he scored a then school-record 40 points against John Carroll in 1954 and was the first Gael to score 40 or more points in a game.
- Following his playing days at Iona, Guerin played with the National Basketball Association's New York Knicks from 1956-1963 and was a player-coach of the St. Louis/Atlanta Hawks franchise for nine years.
- In 13 years as a professional player, Guerin accumulated 14,676 points (17.3 per game), 4,278 rebounds (5.1 per game), and 4,211 assists (5.0 per game) over 848 games.

GAEL GREATS

In addition to Naismith Hall of Famer **Richie Guerin '54**, here are additional significant names in Iona basketball history:

- **Jim Valvano** - legendary head coach at Iona from 1975-80 who "Dared To Dream" to win a national championship with the Gaels and finally did in 1983, albeit with North Carolina State. Succumbed to cancer in 1993 eight weeks after an impassioned speech at the ESPY Awards that year which in which he announced creation of The V Foundation for Cancer Research and its motto, "Don't Give Up... Don't Ever Give Up."
- **Jeff Ruland '91** - All-American during his time at Iona and, two-time NBA All-Star with the Washington Bullets, Philadelphia 76ers and Detroit Pistons. Following his career, returned to Iona and served as head coach from 1998-2007 where he won three MAAC Championships.
- **Tim Cluess** - head coach from 2010-2020. At the helm during one the Gaels' most successful decades in program history. Cluess won 199 games in nine seasons on the sideline including six NCAA appearances, five MAAC tournament championships, and four MAAC regular season titles. He is the all-time MAAC leader in MAAC tournament victories.
- **Pat Kennedy** - head coach from 1980-86. Went on to coach at Florida State, DePaul, Montana, and Towson following a highly successful tenure in New Rochelle.
- **Warren Isaac '65** - Iona's only 50-point scorer, Isaac played six seasons in Europe following his tenure at Iona. A New York City school legend, Isaac started for Power Memorial paving the way for NBA Hall of Famer Kareem Abdul-Jabbar a 1965 graduate of the high school.
- **Tim Welsh** - head coach from 1995-98 who went on to coach in the Big East with Providence for 10 seasons. Currently an ESPN college basketball analyst. Holds the highest career winning percentage ever at Iona.
- **Kevin Willard** - Iona coach from 2007-10, now head coach at Big 10's Maryland. Helped turn around a program which won two games in the season prior to his arrival to 20 wins in his final season in Maroon & Gold.
- **Steve Burt '84 & Steve Burt '06** - All-time NCAA father/son scoring leaders, both netting over 2,000 career points. Burt, the father, had a four-season NBA career and most notably appeared off the bench for the Phoenix Suns in the 1992 NBA Playoffs. He was inducted into the prestigious NYC Basketball Hall of Fame this past fall. Burt, the son, continues to play professionally in Europe.
- **Sean Green '91** - Played 84 NBA games over three seasons for the Indiana Pacers, Philadelphia 76ers and Utah Jazz from 1991-94. Currently a high school basketball coach in Southern California.
- **Scott Machado '12** - The last Gael to appear in an NBA game. Machado played in regular season NBA contests in 2012-13 with the Houston Rockets and postseason with the Golden State Warriors. Played the majority 2018-19 season in the NBA G-League for the South Bay Lakers and played four games with the Los Angeles Lakers. The MAAC & Iona's all-time assist leader. He currently plays professionally in Australia.
- **Bob Santini '53** - Iona's first NBA player, appeared in four games with the New York Knicks in 1955-56.

NOTABLE ALUMNI (ATHLETICS/POP CULTURE)

- **Brendan Malone '62** - longtime NBA assistant coach, last with the Detroit Pistons from 2014-16.
- **Don McLean** - Singer-songwriter noted most famous for his 1971 single "American Pie".
- **Dennis Leonard** - Kansas City Royals Hall of Famer and 12-year MLB veteran who won 20 games on three occasions from 1977-80. He was inducted in May 2015 into the New York Baseball Hall of Fame.
- **Kyle Flood '93** - Former head football coach at Rutgers, current OC and OL coach at Texas.
- **Maggie Timoney '89** - The Iona women's basketball Hall of Famer recently became the first female CEO of Heineken USA.
- **Jason Motte** - Major League Baseball relief pitcher recorded the final out of the 2011 World Series with the world champion St. Louis Cardinals. Has also appeared in Major League games with the Chicago Cubs, Colorado Rockies and Atlanta Braves.

TALE OF THE TAPE

MAAC Rnk	Iona		Siena	MAAC Rnk
	13-6 / 6-2	Record / MAAC	13-7 / 7-2	
	6-4 (W1)	Last 10 Games (Streak)	8-2 (L1)	
	78/72/78	RPI*/NET*/KenPom	166/169/175	
1st	76.4	Scoring Offense	69.9	3rd
8th	67.4	Scoring Defense	67.4	7th
1st	+9.0	Scoring Margin	+2.6	3rd
1st	.455	FG%	.448	2nd
7th	.331	3-pt FG%	.361	1st
4th	.729	FT%	.762	1st
2nd	.414	Opponent FG%	.454	10th
3rd	.300	Opponent 3-pt FG%	.323	5th
4th-9th	35.9-36.1	Rebounding	34.1-30.8	8th-1st
6th	-0.2	Rebound Margin	+3.4	4th
1st	15.4	Assists/game	12.3	6th
1st	10.6	Turnovers/game	13.6	8th
2nd	7.4	Steals/game	5.4	8th
1st	6.2	Blocks/game	4.8	2nd
1st	1.45	Assist/Turnover Ratio	0.91	7th
7th	6.7	3FG Made	6.5	8th
80th	109.2	Adj. Off. Efficiency^	104.0	172nd
91st	99.1	Adj. Def. Efficiency^	104.2	188th
84th	69.2	Tempo^	67.0	201st

^from KenPom.com (rank in nation)

*from WarrenNolan.com (as of 1/24/23)

- **Leonard Korir '12** - a two time NCAA track and field champion while at Iona, Korir represented Team USA in the 2016 Rio Olympic Games in the 10,000-meter event. He is currently ranked as the top American marathon runner on WorldAthletics.org.
- **Ignacio Maganto** - was selected by the LA Galaxy with the 21st pick in the first round of the 2015 MLS SuperDraft, the first Major League Soccer draft pick in Iona history. Maganto scored his first MLS goal with the Galaxy in the spring of 2015.
- **Mariano Rivera III '15** - Earned his degree in May 2015 and was selected in the fourth round by the Washington Nationals.

MAROON & GOLD ON FACEBOOK, TWITTER & INSTAGRAM

Follow Iona Athletics on your favorite social media sites at @IonaGaels and receive immediate updates on the Gaels. The men's basketball program can be found at @IonaGaelsMBB. A list of student-athletes and coaches on social media can be found on the roster page in the game notes package.

IONA UNIVERSITY NOTES OF INTEREST

- Founded in 1940, Iona is inspired by the legacy of Blessed Edmund Rice and the Christian Brothers, embodying opportunity, justice and the liberating power of education.
- Building on its proud legacy, Iona officially became a University on July 1, 2022, turning the page to the next chapter ahead.
- With a total enrollment of nearly 4,000 students and an alumni base of over 50,000 around the world, Iona is a diverse community of learners and scholars.
- Iona University is a small Catholic liberal arts school that has emerged as an anomaly in higher education, with new-student enrollment spiking over 30 percent in three years.
- Iona students can expect small class sizes, engaged professors and a wide range of undergraduate and graduate programs within the School of Arts & Science, LaPenta School of Business NewYork-Presbyterian Iona School of Health Sciences and Hynes Institute for Entrepreneurship & Innovation.
- Iona now has two campuses in Westchester County, N.Y., just north of New York City. Iona's beautiful 45-acre campus in New Rochelle, N.Y., and new 28-acre campus in Bronxville, N.Y., are both just 30 minutes via Metro-North train to Midtown Manhattan.
- With the support of a \$20 million gift from NewYork-Presbyterian, Iona has established the NewYork-Presbyterian Iona School of Health Sciences on its new Bronxville campus, developing a premier new school in collaboration with one of the nation's top hospitals.
- The flagship building of Iona's new Bronxville campus has been named the Kelly Center for Health Sciences thanks to benefactors Al and Peggy Kelly. Both are double alumni and longtime Iona basketball fans; Al Kelly is the CEO of Visa.

- Iona also continues to beautify its New Rochelle campus, where it opened a vibrant new green space called the "Murphy Green" in the heart of campus.
- It pays to go to Iona: 92 percent of Iona graduates are employed full-time or enrolled in graduate school within six months of graduation. Iona is also in the top 4 percent nationwide for its long-term return on investment, according to Georgetown University's Center on Education and the Workforce.
- Iona is adding two new Division I Varsity programs next year – men's lacrosse and women's acrobatics & tumbling.
- Iona also continues to expand its Club Sports program, which is geared toward those with an interest in organized sports outside of Iona's rigorous Division I Athletics program.
- Iona's esports club won the Metro Atlantic Athletic Conference in Rocket League last year.
- Tradition: Iona's world renowned Pipe Band performs at major campus events, and even leads the University's march up Fifth Avenue in the New York City St. Patrick's Day parade.
- Iona hired Hall of Fame men's basketball coach Rick Pitino in March 2020; he is eager to claim the team's 14th MAAC Championship and go further in the NCAA Tournament than ever before!
- Members of the Iona community are known as Gaels, who are people with Irish-Gaelic ancestry.
- Notable Iona alumni include Alfred F. Kelly Jr., CEO of Visa Inc.; Margaret C. Timoney, CEO of HEINEKEN USA; and musician Don McLean, most famous for his song "American Pie."



PRESIDENT SEAMUS CAREY, Ph.D.

- Seamus Carey, Ph.D., serves as the ninth president of Iona University.
- A Bronx native and first-generation college student, Carey began his Iona presidency in July 2019.
- Just a few months into his leadership, President Carey was among the first to contend with the COVID-19 pandemic. He swiftly closed campus in March due to Iona's proximity to the New Rochelle outbreak, shifting all learning to online platforms.
- Pushing to innovate and lead through the pandemic, Iona was also one of the first in the nation to resume in-person classes in August 2020.

- Propelling the University on a path of innovation, President Carey has since overseen the school's growth and expansion to include the acquisition of a new second campus in Bronxville, the launch of the NewYork-Presbyterian Iona School of Health Sciences and new programs inside and outside the classroom.
- President Carey also successfully led the transition to become Iona University, reflecting both the strength and diversity of its academic programs.
- New student enrollment is up over 30% under President Carey's leadership.



WHAT IS A GAEL?

- The symbol of Iona University's athletic teams is the popular Gael. A Gael is anyone of Irish-Gaelic ancestry, consistent with the Irish tradition of Iona.
- The University was founded in 1940 by the Congregation of Christian Brothers, commonly known as the Irish Christian Brothers.
- The Gael, which is depicted as a spunky character, provides Iona with a nickname consistent with the school motto, certa bonum certamen ("fight the good fight") and personifies strength.



IONA
UNIVERSITY



Rick PITINO

Head Coach

Massachusetts '74 - Third Season

Naismith Hall of Famer Rick Pitino was named head basketball coach of Iona College on March 14, 2020. Coach Pitino has taken four different programs to the NCAA tournament and coached two national championship teams. During his 34 previous seasons as a collegiate head coach, Rick Pitino held a **820-291** overall record and a 54-20 record in the NCAA Tournament. He became the first coach to take three different schools to the NCAA Final Four and first coach to win an NCAA Championship at two different schools. Pitino holds the third highest winning percentage in NCAA Tournament games (.740) among all active coaches.

Pitino, who has a stellar reputation for success on the court and a dedication to student-athlete academic success, has served as head coach of the University of Louisville (2001-2017, winning the 2013 NCAA Championship), University of Kentucky (1989-1997, winning the 1996 NCAA Championship), Providence College (1985-1987), Boston University (1978-1983) and Hawaii (last six games 1975-1976). And, while often choosing to do so anonymously, Rick has served as a charitable benefactor for a broad spectrum of worthy causes.

THE PITINO FILE

Year at Iona:	Third Season
Birth Date:	September 18, 1952
Age:	70
Hometown:	New York, N.Y.
Wife:	Joanne
Children:	Michael, Christopher, Richard, Ryan and Jacqueline
High School:	St. Dominic HS Oyster Bay, N.Y.
College:	BA, Univ. of Massachusetts, 1974

BASKETBALL COACHING EXPERIENCE

1974-75	Grad. Asst. Coach	Hawaii
1975-76	Assistant Coach	Hawaii
1976	Interim Head Coach	Hawaii
1976-78	Assistant Coach	Syracuse
1978-83	Head Coach	Boston U.
1983-85	Assistant Coach	NY Knicks (NBA)
1985-87	Head Coach	Providence
1987-89	Head Coach	New York Knicks
1989-97	Head Coach	Kentucky
1997-2001	President/Head Coach	BOS Celtics (NBA)
2001-16	Head Coach	Louisville
2018-20	Head Coach	Panathinaikos B.C. (EuroLeague)
2020-Pres.	Head Coach	Iona

AWARDS/ACCOLADES

1979	New England Coach of the Year
1983	New England Coach of the Year
1987	John Wooden Coach of the Year
1987	NABC Coach of the Year
1987	The Sporting News Coach of the Year
1990	Basketball Times Coach of the Year
1991	The Sporting News Coach of the Year
1991	SEC Coach of the Year
1996	SEC Coach of the Year
2005	C-USA Coach of the Year
2013	ESPN for Best Coach/Manager
2013	Naismith Memorial Basketball Hall of Fame
2022	MAAC Coach of the Year

RICK PITINO HEAD COACHING RECORD

Year	School	Conference	Overall	Home	Conf. (Pl.)	Postseason
1975-76	Hawaii	Indep.	2-4	2-2		
1978-79	Boston Univ.	Indep.	17-9	12-4		
1979-80	Boston Univ. ¹	ECAC-N	21-9	15-1	19-7 (T-1st)	NIT Second Round
1980-81	Boston Univ.	ECAC-N	13-14	9-5	13-13 (T-4th)	
1981-82	Boston Univ.	ECAC-N	19-9	14-4	6-2 (4th)	
1982-83	Boston Univ. ¹⁰	ECAC-N	21-10	13-3	8-2 (T-1st)	NCAA Preliminary Round
1985-86	Providence	Big East	17-14	14-7	7-9 (5th)	NIT Semifinal
1986-87	Providence	Big East	25-9	13-3	10-6 (4th)	NCAA Final Four
1989-90	Kentucky	SEC	14-14	13-2	10-8 (T-4th)	
1990-91	Kentucky	SEC	22-6	13-0	14-4 (1st)	
1991-92	Kentucky ¹⁰	SEC	29-7	15-2	12-4 (1st-E)	NCAA Elite Eight
1992-93	Kentucky[®]	SEC	30-4	16-0	13-3 (2nd-E)	NCAA Final Four
1993-94	Kentucky ¹⁰	SEC	27-7	13-1	12-4 (2nd-E)	NCAA Second Round
1994-95	Kentucky ¹⁰	SEC	28-5	12-1	14-2 (1st-E)	NCAA Elite Eight
1995-96	Kentucky¹	SEC	34-2	13-0	16-0 (1st-E)	NATIONAL CHAMPION
1996-97	Kentucky[®]	SEC	35-5	12-1	13-3 (2nd-E)	NCAA Finalist
2001-02	Louisville	C-USA	19-13	16-3	8-8 (T-8th)	NIT Second Round
2002-03	Louisville [®]	C-USA	25-7	16-2	11-5 (3rd)	NCAA Second Round
2003-04	Louisville	C-USA	20-10	13-2	9-7 (T-6th)	NCAA First Round
2004-05	Louisville[®]	C-USA	33-5	15-2	14-2 (1st)	NCAA Final Four
2005-06	Louisville	Big East	21-13	19-3	6-10 (T-11th)	NIT Semifinal
2006-07	Louisville	Big East	24-10	16-4	12-4 (T-2nd)	NCAA Second Round
2007-08	Louisville	Big East	27-9	15-2	14-4 (T-2nd)	NCAA Elite Eight
2008-09	Louisville ¹⁰	Big East	31-6	16-2	16-2 (1st)	NCAA Elite Eight
2009-10	Louisville	Big East	20-13	15-4	11-7 (T-5th)	NCAA First Round
2010-11	Louisville	Big East	25-10	19-2	12-6 (T-3rd)	NCAA First Round
2011-12	Louisville[®]	Big East	30-10	16-4	10-8 (7th)	NCAA Final Four
2012-13	Louisville[®]	Big East	35-5	15-1	14-4 (T-1st)	NATIONAL CHAMPION
2013-14	Louisville ¹⁰	American	31-6	16-2	15-3 (T-1st)	NCAA Sweet 16
2014-15	Louisville	ACC	27-9	15-4	12-6 (4th)	NCAA Elite Eight
2015-16	Louisville	ACC	23-8	18-1	12-6 (4th)	
2016-17	Louisville	ACC	25-9	16-1	12-6 (T-2nd)	NCAA Second Round
2020-21	Iona [®]	MAAC	12-6	4-2	6-3 (T-2nd)	NCAA First Round
2021-22	Iona ¹	MAAC	25-7	13-0	17-3 (1st)	NIT First Round
2022-23	Iona	MAAC	13-6	6-1	6-2 (2nd)	
Hawaii (1 seas.)			2-4 (.333)		0-0 (.000)	
Boston Univ. (5 seas.)			91-51 (.641)		46-24 (.657)	
Providence (2 seas.)			42-23 (.646)		17-15 (.531)	
Kentucky (8 seas.)			219-50 (.814)		104-28 (.788)	
Louisville (16 seas.)			416-143 (.744)		188-88 (.681)	
Iona (2+ seas.)			50-20 (.714)		29-8 (.784)	
NCAA (34+ seas.)			820-291 (.738)		384-163 (.702)	

11 Regular Season Conference Championships (¹) | 13 Conference Tournament Championships ([®])

22 NCAA Tournament Appearances (Five Schools) | 7 Final Four Appearances (Three Schools)

2 National Championships (Two Schools)

CAREER STATISTICS FOR CURRENT PLAYERS

BROOKSHIRE, Anton

				Field Goals		3-Point		F-Throws		Rebounds									Scoring	
SEASON	TEAM	GP-GS	MIN/AVG	FG-FGA	FG%	3FG-3FGA	3FG%	FT-FTA	FT%	OFF	DEF	TOT	AVG	PF-FO	A	TO	BLK	STL	PTS	AVG
2021-22	MIZ	18-3	160/8.9	9-34	.265	4-26	.154	5-6	.833	1	13	14	0.8	14-0	14	16	0	6	27	1.5
2022-23	Iona	18-0	152/8.4	18-56	.321	11-41	.268	6-7	.857	5	15	20	1.1	9-0	6	5	1	2	53	2.9
TOTAL FOR Iona		18-0	152/8.4	18-56	.321	11-41	.268	6-7	.857	5	15	20	1.1	9-0	6	5	1	2	53	2.9
TOTAL		36-3	312/8.7	27-90	.300	15-67	.224	11-13	.846	6	28	34	0.9	23-0	20	21	1	8	80	2.2

CAREY, James

				Field Goals		3-Point		F-Throws		Rebounds									Scoring	
SEASON	TEAM	GP-GS	MIN/AVG	FG-FGA	FG%	3FG-3FGA	3FG%	FT-FTA	FT%	OFF	DEF	TOT	AVG	PF-FO	A	TO	BLK	STL	PTS	AVG
2020-21	Iona	4-0	5/1.2	1-2	.500	0-1	.000	0-0	.000	0	0	0	0.0	1-0	0	0	0	0	2	0.5
2021-22	Iona	4-0	9/2.3	0-4	.000	0-2	.000	0-0	.000	0	2	2	0.5	1-0	1	2	0	0	0	0.0
2022-23	Iona	6-0	9/1.5	0-3	.000	0-1	.000	0-0	.000	0	3	3	0.5	0-0	1	2	0	0	0	0.0
TOTAL		14-0	23/1.7	1-9	.111	0-4	.000	0-0	.000	0	5	5	0.4	2-0	2	4	0	0	2	0.1

CLAYTON JR., Walter

				Field Goals		3-Point		F-Throws		Rebounds									Scoring	
SEASON	TEAM	GP-GS	MIN/AVG	FG-FGA	FG%	3FG-3FGA	3FG%	FT-FTA	FT%	OFF	DEF	TOT	AVG	PF-FO	A	TO	BLK	STL	PTS	AVG
2021-22	Iona	32-4	514/16.1	72-166	.434	30-84	.357	59-75	.787	15	56	71	2.2	65-1	51	34	11	24	233	7.3
2022-23	Iona	16-15	457/28.6	84-184	.457	34-86	.395	47-48	.979	9	59	68	4.3	38-1	47	27	11	25	249	15.6
TOTAL		48-19	971/20.2	156-350	.446	64-170	.376	106-123	.862	24	115	139	2.9	103-2	98	61	22	49	482	10.0

DAVIS, Cruz

				Field Goals		3-Point		F-Throws		Rebounds									Scoring	
SEASON	TEAM	GP-GS	MIN/AVG	FG-FGA	FG%	3FG-3FGA	3FG%	FT-FTA	FT%	OFF	DEF	TOT	AVG	PF-FO	A	TO	BLK	STL	PTS	AVG
2022-23	Iona	18-6	343/19.1	43-108	.398	8-32	.250	19-26	.731	7	18	25	1.4	25-0	19	18	3	13	113	6.3
TOTAL		18-6	343/19.1	43-108	.398	8-32	.250	19-26	.731	7	18	25	1.4	25-0	19	18	3	13	113	6.3

FLORENCE, Keither

				Field Goals		3-Point		F-Throws		Rebounds									Scoring	
SEASON	TEAM	GP-GS	MIN/AVG	FG-FGA	FG%	3FG-3FGA	3FG%	FT-FTA	FT%	OFF	DEF	TOT	AVG	PF-FO	A	TO	BLK	STL	PTS	AVG
2022-23	Iona	7-0	36/5.1	3-6	.500	1-2	.500	0-3	.000	2	4	6	0.9	9-0	4	1	1	1	7	1.0
TOTAL		7-0	36/5.1	3-6	.500	1-2	.500	0-3	.000	2	4	6	0.9	9-0	4	1	1	1	7	1.0

IBINE AYO, Sadiku

				Field Goals		3-Point		F-Throws		Rebounds									Scoring	
SEASON	TEAM	GP-GS	MIN/AVG	FG-FGA	FG%	3FG-3FGA	3FG%	FT-FTA	FT%	OFF	DEF	TOT	AVG	PF-FO	A	TO	BLK	STL	PTS	AVG
2022-23	Iona	9-2	96/10.6	9-19	.474	2-8	.250	3-3	1.000	4	7	11	1.2	8-1	3	6	2	5	23	2.6
TOTAL		9-2	96/10.6	9-19	.474	2-8	.250	3-3	1.000	4	7	11	1.2	8-1	3	6	2	5	23	2.6

JEANLOUIS, Berrick

				Field Goals		3-Point		F-Throws		Rebounds									Scoring	
SEASON	TEAM	GP-GS	MIN/AVG	FG-FGA	FG%	3FG-3FGA	3FG%	FT-FTA	FT%	OFF	DEF	TOT	AVG	PF-FO	A	TO	BLK	STL	PTS	AVG
2018-19	NMSU	15-0	93/6.2	14-34	.412	3-19	.158	4-8	.500	5	8	13	0.9	8-0	5	6	1	1	35	2.3
2020-21	Iona	18-18	561/31.2	56-117	.479	17-46	.370	17-30	.567	26	72	98	5.4	62-6	31	33	22	40	146	8.1
2021-22	Iona	32-29	708/22.1	62-133	.466	12-49	.245	8-16	.500	31	90	121	3.8	79-2	56	32	25	28	144	4.5
2022-23	Iona	16-16	461/28.8	58-110	.527	11-29	.379	12-17	.706	22	53	75	4.7	36-1	40	14	21	19	139	8.7
TOTAL FOR Iona		66-63	1730/26.2	176-360	.489	40-124	.323	37-63	.587	79	215	294	4.5	177-9	127	79	68	87	429	6.5
TOTAL		81-63	1824/22.5	190-394	.482	43-143	.301	41-71	.577	84	223	307	3.8	185-9	132	85	69	88	464	5.7

CAREER STATISTICS FOR CURRENT PLAYERS

JEFFERSON, Michael

				Field Goals		3-Point		F-Throws		Rebounds									Scoring	
SEASON	TEAM	GP-GS	MIN/AVG	FG-FGA	FG%	3FG-3FGA	3FG%	FT-FTA	FT%	OFF	DEF	TOT	AVG	PF-FO	A	TO	BLK	STL	PTS	AVG
2022-23	Iona	13-0	188/14.4	12-38	.316	6-22	.273	4-6	.667	11	16	27	2.1	31-0	15	12	1	7	34	2.6
TOTAL		13-0	188/14.4	12-38	.316	6-22	.273	4-6	.667	11	16	27	2.1	31-0	15	12	1	7	34	2.6

JENKINS, Daniss

				Field Goals		3-Point		F-Throws		Rebounds									Scoring	
SEASON	TEAM	GP-GS	MIN/AVG	FG-FGA	FG%	3FG-3FGA	3FG%	FT-FTA	FT%	OFF	DEF	TOT	AVG	PF-FO	A	TO	BLK	STL	PTS	AVG
2019-20	UOP	32-23	704/22.0	69-204	.338	15-61	.246	46-56	.821	4	33	37	1.2	49-1	39	35	13	17	199	6.2
2020-21	UOP	18-18	564/31.3	89-214	.416	10-43	.233	31-43	.721	21	37	58	3.2	25-0	37	27	12	22	219	12.2
2022-23	Iona	19-19	651/34.2	117-278	.421	31-88	.352	44-59	.746	23	67	90	4.7	37-1	91	42	16	20	309	16.3
TOTAL FOR Iona		19-19	651/34.2	117-278	.421	31-88	.352	44-59	.746	23	67	90	4.7	37-1	91	42	16	20	309	16.3
TOTAL		69-60	1918/27.8	275-696	.395	56-192	.292	121-158	.766	48	137	185	2.7	111-2	167	104	41	59	727	10.5

JOSEPH, Nelly

				Field Goals		3-Point		F-Throws		Rebounds									Scoring	
SEASON	TEAM	GP-GS	MIN/AVG	FG-FGA	FG%	3FG-3FGA	3FG%	FT-FTA	FT%	OFF	DEF	TOT	AVG	PF-FO	A	TO	BLK	STL	PTS	AVG
2020-21	Iona	18-16	499/27.7	81-136	.596	0-1	.000	37-58	.638	51	84	135	7.5	60-4	24	41	29	11	199	11.1
2021-22	Iona	33-32	939/28.5	160-292	.548	1-3	.333	109-166	.657	108	164	272	8.2	76-0	49	69	62	36	430	13.0
2022-23	Iona	19-18	574/30.2	113-203	.557	0-3	.000	70-107	.654	64	102	166	8.7	57-1	23	35	30	27	296	15.6
TOTAL		70-66	2012/28.7	354-631	.561	1-7	.143	216-331	.653	223	350	573	8.2	193-5	96	145	121	74	925	13.2

SHEMA, Osborn

				Field Goals		3-Point		F-Throws		Rebounds									Scoring	
SEASON	TEAM	GP-GS	MIN/AVG	FG-FGA	FG%	3FG-3FGA	3FG%	FT-FTA	FT%	OFF	DEF	TOT	AVG	PF-FO	A	TO	BLK	STL	PTS	AVG
2020-21	Iona	10-0	129/12.9	12-21	.571	0-2	.000	7-10	.700	10	26	36	3.6	15-0	5	6	2	3	31	3.1
2021-22	Iona	21-1	221/10.5	26-42	.619	2-8	.250	14-21	.667	11	34	45	2.1	31-0	13	11	16	4	68	3.2
2022-23	Iona	18-14	416/23.1	43-86	.500	9-26	.346	11-21	.524	26	50	76	4.2	37-0	28	14	27	10	106	5.9
TOTAL		49-15	766/15.6	81-149	.544	11-36	.306	32-52	.615	47	110	157	3.2	83-0	46	31	45	17	205	4.2

SLAZINSKI, Quinn

				Field Goals		3-Point		F-Throws		Rebounds									Scoring	
SEASON	TEAM	GP-GS	MIN/AVG	FG-FGA	FG%	3FG-3FGA	3FG%	FT-FTA	FT%	OFF	DEF	TOT	AVG	PF-FO	A	TO	BLK	STL	PTS	AVG
2019-20	LOU	15-0	44/2.9	3-8	.375	3-6	.500	6-8	.750	2	8	10	0.7	4-0	3	4	0	0	15	1.0
2020-21	LOU	20-8	422/21.1	39-90	.433	11-47	.234	35-47	.745	19	52	71	3.6	31-0	11	12	1	10	124	6.2
2021-22	Iona	33-23	654/19.8	89-241	.369	36-106	.340	63-76	.829	33	71	104	3.2	34-0	44	43	11	20	277	8.4
2022-23	Iona	7-3	186/26.5	29-68	.426	9-31	.290	12-16	.750	10	30	40	5.7	13-1	13	12	2	4	79	11.3
TOTAL FOR Iona		40-26	839/21.0	118-309	.382	45-137	.328	75-92	.815	43	101	144	3.6	47-1	57	55	13	24	356	8.9
TOTAL		75-34	1306/17.4	160-407	.393	59-190	.311	116-147	.789	64	161	225	3.0	82-1	71	71	14	34	495	6.6

SUNDAY, Silas

				Field Goals		3-Point		F-Throws		Rebounds									Scoring	
SEASON	TEAM	GP-GS	MIN/AVG	FG-FGA	FG%	3FG-3FGA	3FG%	FT-FTA	FT%	OFF	DEF	TOT	AVG	PF-FO	A	TO	BLK	STL	PTS	AVG
2022-23	Iona	14-1	68/4.8	11-22	.500	0-0	.000	3-4	.750	9	11	20	1.4	10-0	0	3	3	1	25	1.8
TOTAL		14-1	68/4.8	11-22	.500	0-0	.000	3-4	.750	9	11	20	1.4	10-0	0	3	3	1	25	1.8

WEISS, Parker

				Field Goals		3-Point		F-Throws		Rebounds									Scoring	
SEASON	TEAM	GP-GS	MIN/AVG	FG-FGA	FG%	3FG-3FGA	3FG%	FT-FTA	FT%	OFF	DEF	TOT	AVG	PF-FO	A	TO	BLK	STL	PTS	AVG
2019-20	Iona	5-0	10/2.0	0-7	.000	0-7	.000	0-2	.000	0	0	0	0.0	2-0	0	0	0	0	0	0.0
2020-21	Iona	11-0	26/2.3	2-3	.667	1-2	.500	0-0	.000	1	0	1	0.1	2-0	0	0	0	1	5	0.5
2021-22	Iona	19-0	95/5.0	1-9	.111	1-9	.111	0-0	.000	3	6	9	0.5	7-0	3	2	0	4	3	0.2
2022-23	Iona	19-1	190/10.0	7-20	.350	5-15	.333	0-0	.000	4	6	10	0.5	15-0	3	4	0	7	19	1.0
TOTAL		54-1	320/5.9	10-39	.256	7-33	.212	0-2	.000	8	12	20	0.4	26-0	6	6	0	12	27	0.5

IONA SEASON/CAREER STATISTICS

Summary

Player	Season Statistics										Career Statistics									
	GP-GS	MIN/G	FG%	3FG%	FT%	R/G	A/G	STL	BLK	PTS/G	GP-GS	MIN/G	FG%	3FG%	FT%	R/G	A/G	STL	BLK	PTS/G
BROOKSHIRE, Anton	18-0	8.4	.321	.268	.857	1.1	0.3	2	1	2.9	36-3	8.7	.300	.224	.846	0.9	0.6	8	1	2.2
CAREY, James	6-0	1.5	.000	.000	.000	0.5	0.2	0	0	0.0	14-0	1.7	.111	.000	.000	0.4	0.1	0	0	0.1
CLAYTON JR., Walter	16-15	28.6	.457	.395	.979	4.3	2.9	25	11	15.6	48-19	20.2	.446	.376	.862	2.9	2.0	49	22	10.0
DAVIS, Cruz	18-6	19.1	.398	.250	.731	1.4	1.1	13	3	6.3	18-6	19.1	.398	.250	.731	1.4	1.1	13	3	6.3
FLORENCE, Keith	7-0	5.1	.500	.500	.000	0.9	0.6	1	1	1.0	7-0	5.1	.500	.500	.000	0.9	0.6	1	1	1.0
IBINE AYO, Sadiku	9-2	10.6	.474	.250	1.000	1.2	0.3	5	2	2.6	9-2	10.6	.474	.250	1.000	1.2	0.3	5	2	2.6
JEANLOUIS, Berrick	16-16	28.8	.527	.379	.706	4.7	2.5	19	21	8.7	81-63	22.5	.482	.301	.577	3.8	1.6	88	69	5.7
JEFFERSON, Michael	13-0	14.4	.316	.273	.667	2.1	1.2	7	1	2.6	13-0	14.4	.316	.273	.667	2.1	1.2	7	1	2.6
JENKINS, Daniss	19-19	34.2	.421	.352	.746	4.7	4.8	20	16	16.3	69-60	27.8	.395	.292	.766	2.7	2.4	59	41	10.5
JOSEPH, Nelly	19-18	30.2	.557	.000	.654	8.7	1.2	27	30	15.6	70-66	28.7	.561	.143	.653	8.2	1.4	74	121	13.2
SHEMA, Osborn	18-14	23.1	.500	.346	.524	4.2	1.6	10	27	5.9	49-15	15.6	.544	.306	.615	3.2	0.9	17	45	4.2
SLAZINSKI, Quinn	7-3	26.5	.426	.290	.750	5.7	1.9	4	2	11.3	75-34	17.4	.393	.311	.789	3.0	0.9	34	14	6.6
SUNDAY, Silas	14-1	4.8	.500	.000	.750	1.4	0.0	1	3	1.8	14-1	4.8	.500	.000	.750	1.4	0.0	1	3	1.8
WEISS, Parker	19-1	10.0	.350	.333	.000	0.5	0.2	7	0	1.0	54-1	5.9	.256	.212	.000	0.4	0.1	12	0	0.5

Scoring

Player	Season Statistics									Career Statistics								
	FG-FGA	FG%	3FG-3FGA	3FG%	FT-FTA	FT%	PTS	PTS/G		FG-FGA	FG%	3FG-3FGA	3FG%	FT-FTA	FT%	PTS	PTS/G	
BROOKSHIRE, Anton	18-56	.321	11-41	.268	6-7	.857	53	2.9		27-90	.300	15-67	.224	11-13	.846	80	2.2	
CAREY, James	0-3	.000	0-1	.000	0-0	.000	0	0.0		1-9	.111	0-4	.000	0-0	.000	2	0.1	
CLAYTON JR., Walter	84-184	.457	34-86	.395	47-48	.979	249	15.6		156-350	.446	64-170	.376	106-123	.862	482	10.0	
DAVIS, Cruz	43-108	.398	8-32	.250	19-26	.731	113	6.3		43-108	.398	8-32	.250	19-26	.731	113	6.3	
FLORENCE, Keith	3-6	.500	1-2	.500	0-3	.000	7	1.0		3-6	.500	1-2	.500	0-3	.000	7	1.0	
IBINE AYO, Sadiku	9-19	.474	2-8	.250	3-3	1.000	23	2.6		9-19	.474	2-8	.250	3-3	1.000	23	2.6	
JEANLOUIS, Berrick	58-110	.527	11-29	.379	12-17	.706	139	8.7		190-394	.482	43-143	.301	41-71	.577	464	5.7	
JEFFERSON, Michael	12-38	.316	6-22	.273	4-6	.667	34	2.6		12-38	.316	6-22	.273	4-6	.667	34	2.6	
JENKINS, Daniss	117-278	.421	31-88	.352	44-59	.746	309	16.3		275-696	.395	56-192	.292	121-158	.766	727	10.5	
JOSEPH, Nelly	113-203	.557	0-3	.000	70-107	.654	296	15.6		354-631	.561	1-7	.143	216-331	.653	925	13.2	
SHEMA, Osborn	43-86	.500	9-26	.346	11-21	.524	106	5.9		81-149	.544	11-36	.306	32-52	.615	205	4.2	
SLAZINSKI, Quinn	29-68	.426	9-31	.290	12-16	.750	79	11.3		160-407	.393	59-190	.311	116-147	.789	495	6.6	
SUNDAY, Silas	11-22	.500	0-0	.000	3-4	.750	25	1.8		11-22	.500	0-0	.000	3-4	.750	25	1.8	
WEISS, Parker	7-20	.350	5-15	.333	0-0	.000	19	1.0		10-39	.256	7-33	.212	0-2	.000	27	0.5	

Totals

Player	Season Statistics									Career Statistics								
	O-REB	D-REB	TOTAL	PF	FO	A	TO	A/TO		O-REB	D-REB	TOTAL	PF	FO	A	TO	A/TO	
BROOKSHIRE, Anton	5	15	20	9	0	6	5	1.2		6	28	34	23	0	20	21	1.0	
CAREY, James	0	3	3	0	0	1	2	0.5		0	5	5	2	0	2	4	0.5	
CLAYTON JR., Walter	9	59	68	38	1	47	27	1.7		24	115	139	103	2	98	61	1.6	
DAVIS, Cruz	7	18	25	25	0	19	18	1.1		7	18	25	25	0	19	18	1.1	
FLORENCE, Keith	2	4	6	9	0	4	1	4.0		2	4	6	9	0	4	1	4.0	
IBINE AYO, Sadiku	4	7	11	8	1	3	6	0.5		4	7	11	8	1	3	6	0.5	
JEANLOUIS, Berrick	22	53	75	36	1	40	14	2.9		84	223	307	185	9	132	85	1.6	
JEFFERSON, Michael	11	16	27	31	0	15	12	1.3		11	16	27	31	0	15	12	1.3	
JENKINS, Daniss	23	67	90	37	1	91	42	2.2		48	137	185	111	2	167	104	1.6	
JOSEPH, Nelly	64	102	166	57	1	23	35	0.7		223	350	573	193	5	96	145	0.7	
SHEMA, Osborn	26	50	76	37	0	28	14	2.0		47	110	157	83	0	46	31	1.5	
SLAZINSKI, Quinn	10	30	40	13	1	13	12	1.1		64	161	225	82	1	71	71	1.0	
SUNDAY, Silas	9	11	20	10	0	0	3	0.0		9	11	20	10	0	0	3	0.0	
WEISS, Parker	4	6	10	15	0	3	4	0.8		8	12	20	26	0	6	6	1.0	

SEASON/CAREER HIGHS

#0 - BERRICK JEANLOUIS

Season High		Career High
23, vs. UVM (11/18/22)	PTS	23, vs. UVM (11/18/22)
8, 2x (at QUI, 1/8/23)	REB	11, 2x (vs. QUI, 3/9/21)
10, vs. UVM (11/18/22)	FG	10, vs. UVM (11/18/22)
2, 4x (at MAN, 1/20/23)	3FG	3, 2x (vs. MAN, 2/12/21)
4, at MAN (1/20/23)	FT	4, at MAN (1/20/23)
9, vs. RID (1/15/23)	AST	9, vs. RID (1/15/23)
4, vs. STL (12/6/22)	BLK	4, 2x (vs. STL, 12/6/22)
2, 7x (at MAN, 1/20/23)	STL	5, vs. SIE (3/10/21)
37, vs. RID (1/15/23)	MIN	40, 2x (vs. SIE, 3/10/21)

#1 - WALTER CLAYTON

Season High		Career High
26, vs. SCU (11/27/22)	PTS	26, vs. SCU (11/27/22)
12, vs. STL (12/7/22)	REB	12, vs. STL (12/7/22)
8, 2x (at MAN, 1/20/23)	FG	8, 3x (at MAN, 1/20/23)
6, 2x (vs. SMU, 12/22/22)	3FG	6, 2x (vs. SMU, 12/22/22)
6, 4x (vs. PRIN, 12/13/22)	FT	6, 7x (vs. PRIN, 12/13/22)
7, vs. Penn (11/7/22)	AST	7, vs. Penn (11/7/22)
1, 11x (at MAN, 1/20/23)	BLK	2, vs. UNA (11/20/21)
4, 2x (at MAN, 1/20/23)	STL	4, 3x (at MAN, 1/20/23)
40, at MAN (1/20/23)	MIN	40, at MAN (1/20/23)

#2 - SADIKU IBINE AYO

Season High		Career High
7, vs. SEA (12/23/22)	PTS	7, vs. SEA (12/23/22)
6, vs. SEA (12/23/22)	REB	6, vs. SEA (12/23/22)
3, 2x (vs. SEA, 12/23/22)	FG	3, 2x (vs. SEA, 12/23/22)
1, 2x (at MAR, 1/6/23)	3FG	1, 2x (at MAR, 1/6/23)
2, vs. SPU (1/1/23)	FT	2, vs. SPU (1/1/23)
2, at UNM (12/18/22)	AST	2, at UNM (12/18/22)
1, at QUI (1/8/23)	BLK	1, at QUI (1/8/23)
2, 2x (vs. SEA, 12/23/22)	STL	2, 2x (vs. SEA, 12/23/22)
21, vs. SEA (12/23/22)	MIN	21, vs. SEA (12/23/22)

#3 - CRUZ DAVIS

Season High		Career High
16, at MAR (1/6/23)	PTS	16, at MAR (1/6/23)
3, 3x (at MAN, 1/20/23)	REB	3, 3x (at MAN, 1/20/23)
8, at MAR (1/6/23)	FG	8, at MAR (1/6/23)
3, vs. FFD (1/13/23)	3FG	3, vs. FFD (1/13/23)
5, at QUI (1/8/23)	FT	5, at QUI (1/8/23)
3, 2x (at QUI, 1/8/23)	AST	3, 2x (at QUI, 1/8/23)
1, 3x (vs. RID, 1/15/23)	BLK	1, 3x (vs. RID, 1/15/23)
3, vs. RID (1/15/23)	STL	3, vs. RID (1/15/23)
35, at QUI (1/8/23)	MIN	35, at QUI (1/8/23)

#4 - PARKER WEISS

Season High		Career High
8, vs. BONA (12/11/22)	PTS	8, vs. BONA (12/11/22)
2, 2x (at MAR, 1/6/23)	REB	2, 4x (at MAR, 12/3/21)
3, vs. BONA (12/11/22)	FG	3, vs. BONA (12/11/22)
2, vs. BONA (12/11/22)	3FG	2, vs. BONA (12/11/22)
0	FT	0
2, vs. PRIN (12/13/22)	AST	2, vs. PRIN (12/13/22)
0	BLK	0
3, vs. SMU (12/22/22)	STL	3, vs. SMU (12/22/22)
24, vs. SMU (12/22/22)	MIN	24, vs. SMU (12/22/22)

#5 - DANISS JENKINS

Season High		Career High
31, vs. NIA (12/2/22)	PTS	31, vs. NIA (12/2/22)
9, 2x (vs. SPU, 1/1/23)	REB	9, 2x (vs. SPU, 1/1/23)
12, vs. NIA (12/2/22)	FG	12, vs. NIA (12/2/22)
4, vs. SMU (12/22/22)	3FG	4, vs. SMU (12/22/22)
6, vs. FFD (1/13/23)	FT	13, vs. SMC (1/4/20)
10, at MAR (1/6/23)	AST	10, at MAR (1/6/23)
3, 2x (vs. SPU, 1/1/23)	BLK	3, 3x (vs. SPU, 2/20/21)
3, 4x (vs. PEP, 12/25/22)	STL	4, at SMC (2/25/21)
44, at MAN (1/20/23)	MIN	52, vs. SMC (1/4/20)

#11 - QUINN SLAZINSKI

Season High		Career High
20, 2x (at HOF, 11/11/22)	PTS	20, 3x (at HOF, 11/11/22)
12, at UNM (12/18/22)	REB	12, at UNM (12/18/22)
6, 2x (at HOF, 11/11/22)	FG	6, 5x (at HOF, 11/11/22)
3, vs. Penn (11/7/22)	3FG	4, vs. YALE (12/12/21)
6, at HOF (11/11/22)	FT	8, 2x (at SLU, 1/8/22)
4, at HOF (11/11/22)	AST	5, vs. FFD (2/20/22)
1, 2x (vs. FFD, 1/13/23)	BLK	3, vs. HARV (11/13/21)
2, vs. SEA (12/23/22)	STL	2, 5x (vs. SEA, 12/23/22)
37, at HOF (11/11/22)	MIN	37, at HOF (11/11/22)

#12 - ANTON BROOKSHIRE

Season High		Career High
14, at QUI (1/8/23)	PTS	14, at QUI (1/8/23)
4, 2x (at QUI, 1/8/23)	REB	4, 2x (at QUI, 1/8/23)
5, at QUI (1/8/23)	FG	5, at QUI (1/8/23)
4, at QUI (1/8/23)	3FG	4, at QUI (1/8/23)
3, vs. FFD (1/13/23)	FT	3, vs. FFD (1/13/23)
1, 6x (at MAR, 1/6/23)	AST	3, 2x (vs. E. III., 12/7/21)
1, vs. FFD (1/13/23)	BLK	1, vs. FFD (1/13/23)
0	STL	2, 2x (at Ark., 1/12/22)
16, at QUI (1/8/23)	MIN	25, vs. E. III. (12/7/21)

#13 - NELLY JUNIOR JOSEPH

Season High		Career High
26, vs. SEA (12/23/22)	PTS	28, vs. HARV (11/13/21)
14, vs. SPU (1/1/23)	REB	15, 2x (at MON, 1/22/22)
11, vs. BONA (12/11/22)	FG	11, vs. BONA (12/11/22)
0	3FG	1, vs. UNA (11/20/21)
10, 2x (vs. SPU, 1/1/23)	FT	10, 2x (vs. SPU, 1/1/23)
3, 2x (vs. SPU, 1/1/23)	AST	5, at MAN (3/3/22)
6, at HOF (11/11/22)	BLK	6, 2x (at HOF, 11/11/22)
3, 3x (at MAN, 1/20/23)	STL	4, vs. SIE (1/25/22)
38, 2x (vs. SMU, 12/22/22)	MIN	38, 2x (vs. SMU, 12/22/22)

#23 - MICHAEL JEFFERSON

Season High		Career High
12, vs. SCU (11/27/22)	PTS	12, vs. SCU (11/27/22)
4, 2x (vs. PRIN, 12/13/22)	REB	4, 2x (vs. PRIN, 12/13/22)
4, vs. SCU (11/27/22)	FG	4, vs. SCU (11/27/22)
2, 2x (vs. CAN, 12/4/22)	3FG	2, 2x (vs. CAN, 12/4/22)
2, vs. SCU (11/27/22)	FT	2, vs. SCU (11/27/22)
3, vs. BONA (12/11/22)	AST	3, vs. BONA (12/11/22)
1, vs. SCU (11/27/22)	BLK	1, vs. SCU (11/27/22)
2, 2x (vs. CAN, 12/4/22)	STL	2, 2x (vs. CAN, 12/4/22)
24, vs. NIA (12/2/22)	MIN	24, vs. NIA (12/2/22)

#24 - KEITHER FLORENCE

Season High		Career High
5, at MAR (1/6/23)	PTS	5, at MAR (1/6/23)
3, at MAR (1/6/23)	REB	3, at MAR (1/6/23)
2, at MAR (1/6/23)	FG	2, at MAR (1/6/23)
1, at MAR (1/6/23)	3FG	1, at MAR (1/6/23)
0	FT	0
2, at MAR (1/6/23)	AST	2, at MAR (1/6/23)
1, at MAR (1/6/23)	BLK	1, at MAR (1/6/23)
1, at MAR (1/6/23)	STL	1, at MAR (1/6/23)
14, at MAR (1/6/23)	MIN	14, at MAR (1/6/23)

#33 - SILAS SUNDAY

Season High		Career High
5, vs. PRIN (12/13/22)	PTS	5, vs. PRIN (12/13/22)
3, 3x (vs. RID, 1/15/23)	REB	3, 3x (vs. RID, 1/15/23)
2, 4x (vs. PRIN, 12/13/22)	FG	2, 4x (vs. PRIN, 12/13/22)
0	3FG	0
2, vs. SPU (1/1/23)	FT	2, vs. SPU (1/1/23)
0	AST	0
1, 3x (at QUI, 1/8/23)	BLK	1, 3x (at QUI, 1/8/23)
0	STL	0
9, vs. NIA (12/2/22)	MIN	9, vs. NIA (12/2/22)

#44 - JAMES CAREY

Season High		Career High
0	PTS	5, vs. PSUB (11/20/19)
1, 2x (vs. STL, 12/6/22)	REB	1, 5x (vs. STL, 12/6/22)
0	FG	2, vs. PSUB (11/20/19)
0	3FG	1, 2x (at Swarth, 12/7/19)
0	FT	0
1, at MAR (1/6/23)	AST	1, 2x (at MAR, 1/6/23)
0	BLK	0
0	STL	1, at Swarth (12/7/19)
2, 4x (at MAR, 1/6/23)	MIN	5, vs. RID (12/3/21)

#55 - OSBORN SHEMA

Season High		Career High
14, vs. SPU (1/1/23)	PTS	14, vs. SPU (1/1/23)
10, vs. STL (12/6/22)	REB	10, 3x (vs. STL, 12/6/22)
5, 2x (at MAR, 1/6/23)	FG	5, 3x (at MAR, 1/6/23)
2, 2x (at MAN, 1/20/23)	3FG	2, 2x (at MAN, 1/20/23)
3, vs. SPU (1/1/23)	FT	3, 4x (vs. SPU, 1/1/23)
6, vs. FFD (1/13/23)	AST	6, vs. FFD (1/13/23)
4, 2x (vs. SEA, 12/23/22)	BLK	4, 3x (vs. SEA, 12/23/22)
2, vs. RID (1/15/23)	STL	2, 2x (vs. RID, 1/15/23)
39, at MAN (1/20/23)	MIN	39, at MAN (1/20/23)

THE LAST TIME... (TEAM STATISTICS)

The Last Time	Iona	Gms Since	Opponent	Gms Since
Game Duration				
Played in Overtime	Iona 84, Manhattan 76 OT (1/20/23)	1	Iona 84, Manhattan 76 OT (1/20/23)	1
Won in Overtime	Iona 84, Manhattan 76 OT (1/20/23)	1	Niagara 100, Iona 91 OT (2/29/20)	75
Played in Double Overtime	Iona 87, Quinnipiac 82 2OT (2/2/18)	144	Iona 87, Quinnipiac 82 2OT (2/2/18)	144
Won in Double Overtime	Iona 87, Quinnipiac 82 2OT (2/2/18)	144	Manhattan 73, Iona 73 2OT (2/14/13)	311
Played in Triple Overtime	Canisius 90, Iona 88 3OT (1/30/05)	573	Canisius 90, Iona 88 3OT (1/30/05)	573
Won in Triple Overtime	Never (0-2)		Canisius 90, Iona 88 3OT (1/30/05)	573
Ranked Opponent				
Beat a Ranked Opponent	No. 4 Kansas 96, Iona 83 (11/28/21)	45		
Played a Ranked Opponent	Iona 72, No. 10 Alabama 68 (11/25/21)	47		
Score Margin				
Won by 15-19 points	21, vs. St. Bonaventure (12/11/22)	6	15, Fairfield 67, Iona 52 (12/12/20)	66
Won by 20-29 points	27, Iona 84, Marist 57 (1/6/23)	5	23, Quinnipiac 81, Iona 58 (1/8/23)	4
Won by 30-39 points	30, Iona 90, Canisius 60 (12/4/22)	14	31, Louisville 67, Iona 36 (12/29/07)	488
Won by 40-49 points	44, Iona 105, Bucknell 61 (12/2/00)	709	45, Colorado 99, Iona 54 (12/29/19)	93
Won by 50 points or more	50, Iona 126, Delaware State 76 (11/26/14)	265	50, Iona 54, No. 1 UConn 104 (12/20/03)	615
Score Total				
Scored 100 points or more	103, Iona 103, Monmouth 84 (1/3/19)	121	100, Niagara 100, Iona 91 OT (2/29/20)	75
Scored 90-99 points	90, Iona 90, Canisius 60 (12/4/22)	14	96, No. 4 Kansas 96, Iona 83 (11/28/21)	45
Scored 80-89 points	84, Iona 84, Manhattan 76 OT (1/20/23)	1	81, Quinnipiac 81, Iona 58 (1/8/23)	4
Scored less than 60 points	58, Quinnipiac 81, Iona 58 (1/8/23)	4	57, Iona 84, Marist 57 (1/6/23)	1
Scored less than 50 points	49, Manhattan 72, Iona 49 (2/2/20)	83	48, Iona 72, Quinnipiac 48 (3/9/21)	57
Scored less than 40 points	39, Manhattan 52, Iona 39 (2/9/09)	444	39, Iona 62, Loyola (Md.) 39 (3/7/03)	623
Both teams scored less than 60	Iona 54, Liberty 50 (11/19/21)	49		
Both teams scored less than 50	Iona 49, Saint Peter's 48 (2/28/10)	408		
Field Goal Percentage				
Shot 70.0% or better from the floor	70.0%, vs. Wagner (12/3/02)	646		
Shot 60.0-69.9% from the floor	61.2%, vs. Manhattan (1/14/22)	37	60.0%, vs. SMU (12/22/22)	9
Shot 55.0-59.9% from the floor	55.4%, at Marist (1/6/23)	5	56.0%, at New Mexico (12/18/22)	10
Shot 30-35.0% from the floor	32.7%, at Fairfield (12/12/20)	66	30.9%, vs. Saint Louis (12/6/22)	13
Shot 25.0-29.9% from the floor	29.7%, at Quinnipiac (1/8/23)	4	29.3%, vs. Seattle (3/9/21)	8
Shot less than 25.0% from the floor	23.7%, vs. St. Bonaventure (11/19/04)	590	23.7%, vs. St. Bonaventure (11/19/04)	590
Three Point Field Goals				
Made 24 or more three-point FGs	24, vs. Delaware State (11/26/14)*	265	Never	
Made 20-23 three-point FGs	20, at Holy Cross (12/19/17)	156	Never	
Made 19 three-point FG	19, vs. Fairfield (12/1/15)	231	Never	
Made 19 three-point FG	19, vs. Monmouth (3/8/15)	237		
Made 18 three-point FG	18, vs. Liberty (12/18/12)	328	Never	
Made 18 three-point FG	18, at Albany (11/23/10)	402		
Made 17 three-point FG	17, vs. Monmouth (1/26/20)	85	17, at Colorado (12/29/19)	93
Made 16 three-point FG	16, vs. Rider (1/14/18)	149	16, vs. Fairfield (1/5/19)	120
Made 15 three-point FG	15, vs. North Carolina (3/22/19)	100	15, at Niagara (2/29/20)	75
Made 10-14 three-point FG	13, vs. SMU (12/22/22)	9	14, at Hofstra (11/11/22)	18
Did not make a three-pt. FG	0-10, at Marist (12/5/08)	463	0-12, vs. St. John's (12/17/17)	157
Free Throws				
Attempted 50 or more FT	50 (38-50), at Marist (1/28/05)	574	54 (38-54), vs. Niagara (3/6/04)	593
Attempted 40 or more FT	42 (32-42), vs. Harvard (11/13/21)	51	45 (32-45), vs. Seattle (12/23/22)	8
Made 35 or more FT	34 (34-40), vs. Canisius (3/9/13)	306	38 (38-54), vs. Niagara (3/6/04)	593
Made 30 or more FT	30 (30-35), vs. Marist (2/16/20)	79	45 (32-45), vs. Seattle (12/23/22)	8
Rebounds				
Had 55 or more rebounds	51, vs. Coppin State (12/23/20)	63	56, at Niagara (12/29/17)	154
Had 50-54 rebounds	50, vs. Belmont (11/26/21)	46	52, vs. North Carolina (3/22/19)	100
Had 45-49 rebounds	48, at Manhattan (1/20/23)	1	46, at Manhattan (1/20/23)	1
Had 40-44 rebounds	40, at Marist (1/6/23)	5	42, at Quinnipiac (1/8/23)	4
Had 25 or less rebounds	21, vs. SMU (12/22/22)	9	25, vs. Coppin State (12/23/20)	63
Assists				
Had 35 or more assists	35, vs. Delaware State (11/26/14)*	265		
Had 30-34 assists	34, vs. Niagara (1/4/14)	291	30, at Yale (12/22/18)	123
Had 28-29 assists	29, vs. Marist (2/8/15)	246	28, at No. 1 UConn (12/20/03)	615
Had 25-27 assists	25, vs. Coastal Carolina (11/19/17)	162	26, at Colorado (12/29/19)	93
Had 20-24 assists	21, vs. St. Bonaventure (12/11/22)	12	22, vs. Kansas (11/28/21)	45
Steals				
Made 15-19 steals	15, vs. Siena (2/13/16)	211	16, at Monmouth (1/5/20)	91
Made 20 or more steals	20, at Loyola (Md.) (1/6/08)	485	19, vs. Wagner (12/4/01)	675
Turnovers				
Had 25 or more turnovers	27, vs. Monmouth (2/19/21)	59	25, vs. Long Beach State (11/19/18)	130
Had 20-24 turnovers	20, vs. Manhattan (2/12/21)	62	21, vs. SMU (12/22/22)	9
Had 6-10 turnovers	7, at Quinnipiac (1/8/23)	4	8, at Quinnipiac (1/8/23)	4
Had 5 or less turnovers	5, vs. Penn (11/7/22)	19	5, vs. Belmont (11/26/21)	46
Blocks				
Blocked 10 or more shots	13, Saint Louis (12/6/22)	13	10, vs. Saint Peter's (2/15/19)	108
Double Digit Scorers				
Seven or more players	vs. Niagara (1/4/14)	291		
Six players	vs. Marist (1/18/19)	117		
Five players	at Manhattan (1/20/23)	1	at Manhattan (1/20/23)	1
Four players	vs. Rider (1/13/23)	2	vs. St. Bonaventure (12/11/22)	12
Zero Players	vs. Siena (12/7/09)	430	vs. Quinnipiac (3/9/21)	57

THE LAST TIME AN IONA PLAYER...

Points Scored

Scored 50 or more	50 – Warren Issac vs. Bates (Dec. 18, 1964)
Scored 45-49 points	45 – A.J. English vs. Monmouth (Jan. 15, 2016)
Scored 40-44 points	40 – Rickey McGill at Rider (Feb. 25, 2018)
Scored 35-39 points	38 – Jordan Washington vs. Rider (Feb. 19, 2017)
Scored 30-34 points	31 – Daniss Jenkins vs. Niagara (Dec. 2, 2022)
Scored 25-29 points	26 – Nelly Junior Joseph vs. Seattle (Dec. 23, 2022)
Scored back-to-back 30+ point efforts	A.J. English at Monmouth, at Siena (Feb. 19-22, 2015)
Two players had at least 30 points	Mike Glover (34) and Scott Machado (33) vs. Saint Joseph's (Nov. 23, 2011)
Two players had at least 20 points	Walter Clayton Jr. (22) and Nelly Junior Joseph (20) vs. SMU (Dec. 22, 2022)
Three players had at least 20 points	Asante Gist (23), Tajuan Agee (21), E.J. Crawford (21) vs. Princeton (Dec. 17, 2019)

Three-Point Field Goals

Hit more than 10 3-point field goals	13 – A.J. English vs. Fairfield (Dec. 1, 2015) (School/MAAC Record)
Hit 10 3-point field goals	10 – Sean Armand vs. Siena (Jan. 3, 2012)
Hit 9 3-point field goals	9 – Isaiah Williams vs. Monmouth (Mar. 8, 2015)
Hit 8 3-point field goals	8 – Deyshonee Much at Canisius (Feb. 5, 2016)
Hit 7 3-point field goals	7 – Rickey McGill vs. North Carolina (Mar. 22, 2019)
Hit 6 3-point field goals	6 – Walter Clayton Jr. vs. SMU (Dec. 22, 2022)
Hit 5 3-point field goals	5 – Isaiah Ross vs. Monmouth (Feb. 20, 2021)

Free Throws

Made at least 10 free throws	10 – Nelly Junior Joseph vs. Saint Peter's (Jan. 1, 2023)
Made at least 15 free throws	16 – Devon Clarke at Fairfield (Dec. 7, 2008)

Rebounds

Had 20 or more rebounds	20 – Jonathan Duck vs. Seton Hall (Nov. 24, 1990)
Had 18 or more rebounds	18 – David Laury at Marist (Feb. 20, 2015)
Had 17 or more rebounds	17 – Tajuan Agee vs. Niagara (Jan. 12, 2020)
Had 15 rebounds or more	15 – Nelly Jr. Joseph vs. Niagara (Jan. 16, 2022)
Two players had 10 rebounds or more	Walter Clayton Jr. (12) and Osborn Shema (10) vs. Saint Louis (Dec. 6, 2022)
Three players had 10 rebounds or more	Berrick JeanLouis (11), Dylan van Eyck (10), Osborn Shema (10) vs. Quinnipiac (Mar. 9, 2021)

Assists

Had 17 or more assists	17 – Danny Doyle vs. Fairfield (Feb. 19, 1994) (school record)
Had 16 assists	16 – Scott Machado vs. Manhattan (Jan. 12, 2012)
Had 15 assists	15 – Scott Machado vs. Nevada (Feb. 18, 2012)
Had 14 assists	14 – Rickey McGill vs. Canisius (Jan. 8, 2017)
Had 13 assists	13 – A.J. English vs. Monmouth (Feb. 14, 2014)
Had 12 assists	12 – Rickey McGill vs. Canisius (Jan. 21, 2018)
Had 11 assists	11 – Dylan van Eyck at Marist (Dec. 1, 2021)
Had 10 assists	10 – Daniss Jenkins at Marist (Jan. 6, 2023)
Had back-to-back 10+ assist efforts	Scott Machado (2 gms, Dec. 21-29, 2011)
Had three straight 10+ assist efforts	Scott Machado (5 gms, Nov. 17-28, 2011)
Had four straight 10+ assist efforts	Scott Machado (5 gms, Nov. 17-28, 2011)
Had five straight 10+ assist efforts	Scott Machado (5 gms, Nov. 17-28, 2011)

Steals

Had 10 or more steals	10 – Ricky Solver vs. Portland State (Nov. 25, 2005)
Had 9 steals	9 – Ricky Rivers vs. Akron (Dec. 4, 1993)
Had 8 steals	8 – Ricky Solver at Rider (Feb. 11, 2006)
Had 7 steals	7 – A.J. English vs. Monmouth (Jan. 15, 2016)
Had 6 steals	6 – Deyshonee Much vs. NJIT (Dec. 14, 2016)
Had 5 steals	5 – Dylan van Eyck vs. Harvard (Nov. 13, 2021)

Blocks

Had 10 or more blocks	11 – Nakiea Miller vs. Fairfield (March 5, 2000)
Had 9 blocks	9 – Greg Jenkins vs. Manhattan (Jan. 25, 2004)
Had 8 blocks	8 – Nakiea Miller vs. St. Francis NY (Nov. 28, 2000)
Had 7 blocks	7 – Isaiah Williams at Manhattan (Feb. 28, 2014)
Had 6 blocks	6 – Nelly Jr. Joseph at Hofstra (Nov. 11, 2022)
Had 5 blocks	5 – Nelly Jr. Joseph vs. Marist (Jan. 2, 2022)

Double-Doubles

Registered a double-double	Nelly Jr. Joseph (15p/11r) vs. Manhattan (Jan. 20, 2023)
Back-to-back double-doubles	Nelly Jr. Joseph (7 gms, Dec. 25, 2022 - Jan. 20, 2023)
Three straight double-doubles	Nelly Jr. Joseph (7 gms, Dec. 25, 2022 - Jan. 20, 2023)
Four straight double-doubles	Nelly Jr. Joseph (7 gms, Dec. 25, 2022 - Jan. 20, 2023)
Five straight double-doubles	Nelly Jr. Joseph (7 gms, Dec. 25, 2022 - Jan. 20, 2023)
Six straight double-doubles	Nelly Jr. Joseph (7 gms, Dec. 25, 2022 - Jan. 20, 2023)
Seven straight double-doubles	Nelly Jr. Joseph (7 gms, Dec. 25, 2022 - Jan. 20, 2023)
Eight straight double-doubles	Mike Glover (8 gms, Nov. 30-Dec. 29, 2010)
At least two players had a double-double	Daniss Jenkins (23p, 10a), Nelly Jr. Joseph (19p/12r) at Marist (Jan. 6, 2023)
Three or more players had a double-double	Mike Glover (13p/12r), Taaj Ridley (16p/12r), Scott Machado (14p/11a) vs. Purdue (Nov. 17, 2011)

IONA'S TRIPLE-DOUBLES...

Nakiea Miller (14p/10r/11b) vs. Fairfield (Mar. 5, 2000)
Scott Machado (10p/11r/10a) vs. Marist (Feb. 12, 2012)
Isaiah Washington (14p/10r/11a) at Canisius (Feb. 27, 2020)

GAELS BY THE NUMBERS... (UNDER PITINO AT IONA IN PARENTHESIS)

Iona Record:

Overall	13-6 (50-20)
MAAC	6-2 (29-8)
At the Hynes Athletics Center	6-1 (23-3)
On the Road	2-3 (13-11)
Neutral Sites	5-2 (14-6)
MAAC Home Games	4-1 (17-2)
MAAC Away Games	2-1 (12-6)
MAAC Neutral Games	0-0 (0-0)
Leading at the half	10-2 (36-6)
Trailing at the half	2-4 (10-12)
Tied at the half	1-0 (4-2)
Overtime	1-0 (3-0)
After a win	7-5 (35-14)
After a loss	6-1 (15-5)

Day of the Week:

Sunday	4-4 (12-6)
Monday	1-0 (1-1)
Tuesday	2-0 (10-1)
Wednesday	0-0 (3-3)
Thursday	0-1 (1-2)
Friday	6-1 (16-3)
Saturday	0-0 (7-4)

Month:

November	2-2 (8-5)
December	7-2 (16-4)
January	4-2 (12-3)
February	0-0 (9-4)
March	0-0 (5-4)

Tip-off Time

Day games	5-4 (17-9)
Night games (after 5 p.m.)	8-2 (33-11)

When Iona Scores

Less than 50 points	0-0 (0-0)
50-59 points	0-1 (2-3)
60-69 points	0-1 (4-5)
70-79 points	8-3 (24-10)
80-89 points	4-1 (16-2)
90-99 points	1-0 (4-0)
More than 99 points	0-0 (0-0)

When Opponent Scores:

Less than 50 points	0-0 (2-0)
50-59 points	6-0 (15-0)
60-69 points	5-0 (20-3)
70-79 points	2-1 (10-8)
80-89 points	0-5 (3-8)
90-99 points	0-0 (0-1)
More than 99 points	0-0 (0-0)

When Iona's FG Percentage is:

Less than 35%	0-1 (2-2)
35-39.9%	0-1 (3-5)
40-44.9%	4-1 (15-4)
45-49.9%	6-3 (17-7)
50% or higher	3-0 (13-2)

When Opponents' FG Percentage is:

Less than 35%	4-0 (12-1)
35-39.9%	6-0 (20-0)
40-44.9%	1-1 (7-7)
45-49.9%	1-2 (8-5)
50% or higher	1-3 (3-7)

When Iona's 3FG Percentage is:

Less than 35%	8-3 (27-12)
35% or greater	5-3 (23-8)
35-39.9%	2-1 (8-2)
40-44.9%	2-1 (6-2)
45-49.9%	0-0 (7-1)
50% or higher	1-1 (2-3)

When Opponents' FG Percentage is:

Less than 35%	11-2 (43-10)
35% or greater	2-4 (7-10)
35-39.9%	2-0 (4-1)
40-44.9%	0-1 (1-4)
45-49.9%	0-2 (0-3)
50% or higher	0-1 (2-2)

At the Free Throw Line:

When Iona makes more FTs	6-1 (28-3)
When Iona shoots more FTs	5-1 (27-4)
When opponents make more FTs	7-5 (21-17)
When opponents shoot more FTs	8-5 (21-15)
When free throws made are equal	0-0 (1-0)
When free throws shot are equal	0-0 (2-1)

From Behind the Arc:

When Iona makes more threes	10-2 (31-8)
When opponents make more threes	2-4 (15-10)
Three pointers are equal	1-0 (4-2)

Rebounds:

When Iona out rebounds opponent	7-3 (32-6)
When opponent out rebounds Iona	6-3 (17-13)
When rebounds are equal	0-0 (1-1)

Assists:

When Iona has more assists	11-1 (43-6)
When opponent has more assists	2-5 (5-14)
When assists are equal	0-0 (2-0)

Turnovers:

When Iona has more TOs	2-0 (16-12)
When opponent has more TOs	11-6 (29-8)
When turnovers are equal	0-0 (5-0)

Margin of Victory/Loss:

1 point	0-0 (1-2)
2 points	0-0 (0-1)
4 points or less	0-2 (7-6)
5-9 points	3-2 (16-7)
Less than 10	3-4 (23-13)
10 or more	10-2 (27-7)
10-14 points	2-1 (7-4)
15-19 points	2-0 (8-1)
20 or more points	6-1 (12-2)

Uniform Color

White	5-1 (23-5)
Maroon	2-2 (11-6)
Gold	2-3 (12-9)
Grey	4-0 (4-0)

Assists:

	Iona	Opponent
Less than 10	0-2 (3-4)	3-0 (16-2)
10-14	4-2 (12-10)	8-2 (30-6)
15-19	6-2 (23-6)	2-4 (4-10)
15+	9-2 (35-6)	2-4 (4-12)
20+	3-0 (12-0)	0-0 (0-2)
25+	0-0 (0-0)	0-0 (0-0)
30+	0-0 (0-0)	0-0 (0-0)

3-Pt Field Goals:

	Iona	Opponent
Less than 5	0-1 (9-4)	4-0 (16-2)
Less than 10	13-5 (41-16)	13-5 (46-18)
5-9	13-4 (32-12)	9-5 (30-16)
10-14	0-1 (9-4)	0-1 (4-2)
15-19	0-0 (0-0)	7-1 (18-3)
10+	0-1 (9-4)	0-1 (4-2)
15+	0-0 (0-0)	0-0 (0-0)
20+	0-0 (0-0)	0-0 (0-0)

Turnovers:

	Iona	Opponent
Less than 5	0-0 (0-0)	0-0 (0-0)
Less than 10	6-2 (9-3)	1-2 (3-5)
5-9	6-2 (9-3)	1-2 (3-5)
10-14	5-3 (27-6)	6-1 (24-10)
15-19	2-1 (12-10)	4-1 (19-3)
10+	7-4 (41-17)	12-4 (47-15)
15+	2-1 (14-11)	6-3 (23-5)
20+	0-0 (2-1)	2-2 (4-2)

Free Throw Made:

	Iona	Opponent
Less than 5	0-0 (0-1)	1-0 (2-0)
Less than 10	5-2 (7-6)	5-0 (14-1)
5-9	5-2 (7-5)	4-0 (12-1)
10-14	3-3 (17-10)	4-2 (17-5)
15-19	3-1 (14-2)	3-1 (11-7)
10+	8-4 (43-14)	8-6 (36-19)
15+	5-1 (26-4)	4-4 (19-14)
20+	2-0 (12-2)	1-3 (8-7)

Free Throw Att:

	Iona	Opponent
Less than 5	0-0 (0-0)	0-0 (0-0)
Less than 10	2-0 (2-2)	1-0 (3-1)
5-9	2-0 (2-2)	1-0 (3-1)
10-14	4-3 (6-6)	3-1 (10-1)
15-19	1-2 (12-8)	4-2 (13-4)
10+	11-6 (48-18)	12-6 (47-19)
15+	7-3 (42-12)	9-5 (37-18)
20+	6-1 (30-4)	5-3 (24-14)

Free Throw Pct:

	Iona	Opponent
50-59.9%	0-1 (1-7)	2-0 (6-1)
60-69.9%	3-0 (8-2)	7-0 (16-4)
70-79.9%	7-3 (22-9)	2-3 (14-10)
80-89.9%	1-2 (15-9)	1-3 (6-4)
90-100%	2-0 (2-0)	0-0 (2-1)
Less than 75%	7-4 (28-12)	12-2 (36-9)
75% or greater	6-2 (22-8)	1-4 (14-11)

IONA GAME-BY GAME TEAM STATISTICS

Opponent	Date	Score		Total		3-Pointers		Free throws		Rebounds				PF	A	TO	BLK	STL	PTS	AVG
				FG-FGA	PCT	3FG-3FGA	PCT	FT-FTA	PCT	OFF	DEF	TOT	AVG							
Penn	11/07/2022	78-50	W	31-76	.408	8-25	.320	8-11	.727	16	28	44	44.0	13	21	5	6	9	78	78.0
at Hofstra	11/11/2022	78-83	L	32-67	.478	6-17	.353	8-11	.727	14	25	39	41.5	18	17	8	7	4	78	78.0
vs Vermont	11/18/2022	71-50	W	29-59	.492	6-22	.273	7-9	.778	8	23	31	38.0	15	11	9	3	8	71	75.7
vs Santa Clara	11/26/2022	76-86	L	30-62	.484	9-21	.429	7-10	.700	4	16	20	33.5	21	13	13	6	8	76	75.8
Niagara	12/02/2022	78-56	W	31-68	.456	7-18	.389	9-10	.900	12	26	38	34.4	20	12	9	9	8	78	76.2
Canisius	12/04/2022	90-60	W	33-59	.559	8-16	.500	16-21	.762	7	27	34	34.3	16	24	11	7	13	90	78.5
Saint Louis	12/06/2022	84-62	W	33-73	.452	7-18	.389	11-12	.917	16	27	43	35.6	17	19	10	13	6	84	79.3
vs St. Bonaventure	12/11/2022	72-57	W	27-54	.500	6-19	.316	12-20	.600	8	26	34	35.4	9	21	19	6	7	72	78.4
vs Princeton	12/13/2022	70-64	W	25-59	.424	5-18	.278	15-20	.750	11	20	31	34.9	16	16	6	4	6	70	77.4
at New Mexico	12/18/2022	74-82	L	29-71	.408	3-24	.125	13-16	.813	14	22	36	35.0	24	14	12	0	9	74	77.1
vs SMU	12/22/2022	81-85	L	28-58	.483	13-22	.591	12-14	.857	8	13	21	33.7	18	7	18	4	10	81	77.5
vs Seattle U	12/23/2022	83-72	W	28-59	.475	5-20	.250	22-27	.815	8	33	41	34.3	31	16	15	9	7	83	77.9
vs Pepperdine	12/25/2022	76-66	W	31-63	.492	7-21	.333	7-12	.583	9	29	38	34.6	17	16	14	0	6	76	77.8
Saint Peter's	01/01/2023	73-55	W	23-52	.442	7-23	.304	20-29	.690	13	29	42	35.1	15	13	6	10	6	73	77.4
at Marist	01/06/2023	84-57	W	36-65	.554	7-17	.412	5-8	.625	8	32	40	35.5	14	19	6	5	3	84	77.9
at Quinnipiac	01/08/2023	58-81	L	19-64	.297	6-26	.231	14-19	.737	14	20	34	35.4	18	5	7	5	4	58	76.6
Fairfield	01/13/2023	75-69	W	27-55	.491	6-15	.400	15-21	.714	9	22	31	35.1	11	14	12	6	6	75	76.5
Rider	01/15/2023	67-70	L	23-58	.397	5-21	.238	16-28	.571	17	20	37	35.2	15	16	11	12	9	67	76.0
at Manhattan	01/20/2023	84-76	Wot	32-79	.405	6-21	.286	14-19	.737	21	27	48	35.9	17	19	11	6	12	84	76.4
Total		1452		547-1201	.455	127-384	.331	231-317	.729	217	465	682	35.9	325	293	202	118	141	1452	76.4
Opponents		1281		453-1094	.414	108-360	.300	267-375	.712	209	477	686	36.1	293	249	278	55	94	1281	67.4

Iona Averages

Games Played	Points/game	FG Pct	3FG Pct	FT Pct	Rebounds/game	Assists/game	Turnovers/game	Assist/Turnover ratio	Steals/game	Blocks/game
19	76.4	45.5	33.1	72.9	35.9	15.4	10.6	1.5	7.4	6.2

OPPONENT GAME-BY GAME TEAM STATISTICS

Opponent	Date	Score		Total		3-Pointers		Free throws		Rebounds				PF	A	TO	BLK	STL	PTS	AVG
				FG-FGA	PCT	3FG-3FGA	PCT	FT-FTA	PCT	OFF	DEF	TOT	AVG							
Penn	11/07/2022	78-50	W	18-55	.327	3-25	.120	11-17	.647	11	31	42	42.0	13	14	18	8	3	50	50.0
at Hofstra	11/11/2022	78-83	L	27-55	.491	14-29	.483	15-19	.789	5	23	28	35.0	10	19	9	3	3	83	66.5
vs Vermont	11/18/2022	71-50	W	21-50	.420	2-12	.167	6-13	.462	10	24	34	34.7	17	8	17	1	4	50	61.0
vs Santa Clara	11/26/2022	76-86	L	26-50	.520	8-16	.500	26-29	.897	7	28	35	34.8	10	12	20	3	7	86	67.3
Niagara	12/02/2022	78-56	W	19-53	.358	2-11	.182	16-24	.667	11	25	36	35.0	13	7	14	3	5	56	65.0
Canisius	12/04/2022	90-60	W	23-69	.333	7-22	.318	7-11	.636	20	22	42	36.2	18	11	20	2	5	60	64.2
Saint Louis	12/06/2022	84-62	W	21-68	.309	5-19	.263	15-21	.714	22	25	47	37.7	12	10	17	5	5	62	63.9
vs St. Bonaventure	12/11/2022	72-57	W	24-62	.387	5-14	.357	4-7	.571	14	23	37	37.6	15	12	21	4	13	57	63.0
vs Princeton	12/13/2022	70-64	W	25-48	.521	6-17	.353	8-15	.533	6	26	32	37.0	16	19	13	0	2	64	63.1
at New Mexico	12/18/2022	74-82	L	28-50	.560	5-17	.294	21-29	.724	4	31	35	36.8	15	19	16	3	5	82	65.0
vs SMU	12/22/2022	81-85	L	33-55	.600	6-13	.462	13-16	.813	8	21	29	36.1	13	10	21	4	6	85	66.8
vs Seattle U	12/23/2022	83-72	W	17-58	.293	6-24	.250	32-45	.711	13	24	37	36.2	20	11	12	3	5	72	67.3
vs Pepperdine	12/25/2022	76-66	W	24-62	.387	5-24	.208	13-21	.619	11	25	36	36.2	14	13	12	0	3	66	67.2
Saint Peter's	01/01/2023	73-55	W	20-54	.370	3-17	.176	12-18	.667	9	22	31	35.8	23	11	7	3	5	55	66.3
at Marist	01/06/2023	84-57	W	20-55	.364	6-22	.273	11-16	.688	6	23	29	35.3	13	9	10	2	2	57	65.7
at Quinnipiac	01/08/2023	58-81	L	26-61	.426	8-23	.348	21-24	.875	10	32	42	35.8	17	16	9	2	2	81	66.6
Fairfield	01/13/2023	75-69	W	28-62	.452	5-20	.250	8-10	.800	11	23	34	35.6	17	18	13	4	6	69	66.8
Rider	01/15/2023	67-70	L	27-58	.466	6-14	.429	10-14	.714	13	21	34	35.6	21	17	14	3	6	70	66.9
at Manhattan	01/20/2023	84-76	Wot	26-69	.377	6-21	.286	18-26	.692	18	28	46	36.1	16	13	15	2	7	76	67.4
Total		1281		453-1094	.414	108-360	.300	267-375	.712	209	477	686	36.1	293	249	278	55	94	1281	67.4
Iona		1452		547-1201	.455	127-384	.331	231-317	.729	217	465	682	35.9	325	293	202	118	141	1452	76.4

Opponents Averages

Games Played	Points/game	FG Pct	3FG Pct	FT Pct	Rebounds/game	Assists/game	Turnovers/game	Assist/Turnover ratio	Steals/game	Blocks/game
19	67.4	41.4	30.0	71.2	36.1	13.1	14.6	0.9	4.9	2.9

IONA POINTS-REBOUNDS-ASSISTS

Opponent	Date	Score		0	1	2	3	4	5	11	12	13	23	24
				JEANLOUIS,	CLAYTON JR	IBINE AYO,	DAVIS,CRUZ	WEISS,PARK	JENKINS,DA	SLAZINSKI,	BROOKSHIRE	JOSEPH,NEL	JEFFERSON,	FLORENCE,K
Penn	11/07/2022	78-50	W	12-4-3	9-4-7	DNP	DNP	0-1-0	19-6-5	16-5-2	4-1-1	13-10-1	0-3-2	DNP
at Hofstra	11/11/2022	78-83	L	11-5-2	9-5-3	DNP	3-1-1	0-1-0	13-2-3	20-10-4	3-0-1	17-9-1	2-2-2	DNP
vs Vermont	11/18/2022	71-50	W	23-5-2	14-7-3	DNP	5-0-0	0-1-0	20-8-3	DNP	0-2-0	8-5-3	0-0-0	DNP
vs Santa Clara	11/26/2022	76-86	L	4-2-4	26-1-0	DNP	8-1-1	0-0-0	16-1-4	DNP	6-3-0	4-3-1	12-2-1	DNP
Niagara	12/02/2022	78-56	W	5-4-1	13-3-0	DNP	2-2-3	0-1-0	31-4-5	DNP	3-2-1	10-10-0	3-3-1	0-0-0
Canisius	12/04/2022	90-60	W	16-7-3	21-1-4	DNP	7-2-0	2-0-0	10-3-9	DNP	0-4-1	12-2-1	8-4-4	2-1-1
Saint Louis	12/06/2022	84-62	W	8-4-4	20-12-6	DNP	0-0-0	3-0-0	21-4-5	DNP	0-0-0	16-5-0	3-2-1	DNP
vs St. Bonaventure	12/11/2022	72-57	W	4-3-2	16-7-4	DNP	2-1-2	8-2-0	11-4-7	DNP	0-0-0	24-10-2	1-0-2	DNP
vs Princeton	12/13/2022	70-64	W	0-4-1	20-6-5	DNP	7-0-0	3-1-2	20-3-3	DNP	3-0-0	10-8-2	0-4-0	DNP
at New Mexico	12/18/2022	74-82	L	8-5-2	14-4-3	6-2-2	8-0-0	0-0-0	5-3-2	8-12-2	0-0-0	21-6-1	DNP	DNP
vs SMU	12/22/2022	81-85	L	0-0-0	22-1-0	0-0-0	8-2-1	3-0-0	18-4-2	8-4-2	0-0-0	20-8-2	0-0-0	DNP
vs Seattle U	12/23/2022	83-72	W	DNP	5-3-2	7-6-1	6-3-1	0-0-0	19-3-8	9-8-2	0-0-1	26-7-0	0-2-0	DNP
vs Pepperdine	12/25/2022	76-66	W	DNP	18-2-2	2-1-0	0-0-1	0-0-0	11-9-8	12-0-1	DNP	20-13-0	4-3-1	DNP
Saint Peter's	01/01/2023	73-55	W	DNP	18-5-1	2-0-0	5-2-2	0-0-0	9-9-6	DNP	6-0-0	16-14-3	1-2-1	0-0-0
at Marist	01/06/2023	84-57	W	4-8-3	DNP	3-1-0	16-2-0	0-2-0	23-5-10	DNP	2-1-1	19-12-2	DNP	5-3-2
at Quinnipiac	01/08/2023	58-81	L	2-8-0	DNP	0-0-0	13-2-3	0-0-0	17-5-0	DNP	14-4-0	10-10-1	DNP	0-1-1
Fairfield	01/13/2023	75-69	W	11-5-2	DNP	DNP	9-1-2	0-0-0	16-7-2	6-1-0	12-2-0	17-10-2	DNP	DNP
Rider	01/15/2023	67-70	L	13-5-9	3-1-1	3-0-0	10-3-1	0-1-1	16-3-3	DNP	0-0-0	18-13-0	DNP	0-0-0
at Manhattan	01/20/2023	84-76	Wot	18-6-2	21-6-6	0-1-0	4-3-1	0-0-0	14-7-6	DNP	0-1-0	15-11-1	DNP	0-1-0

Opponent	Date	Score		33	44	55
				SUNDAY,SIL	CAREY,JAME	SHEMA,OSBO
Penn	11/07/2022	78-50	W	0-3-0	0-1-0	5-1-0
at Hofstra	11/11/2022	78-83	L	0-2-0	DNP	DNP
vs Vermont	11/18/2022	71-50	W	DNP	DNP	1-1-0
vs Santa Clara	11/26/2022	76-86	L	DNP	DNP	0-5-2
Niagara	12/02/2022	78-56	W	4-2-0	0-0-0	7-7-1
Canisius	12/04/2022	90-60	W	4-2-0	0-1-0	8-7-1
Saint Louis	12/06/2022	84-62	W	4-1-0	0-1-0	9-10-3
vs St. Bonaventure	12/11/2022	72-57	W	0-0-0	DNP	6-5-2
vs Princeton	12/13/2022	70-64	W	5-2-0	DNP	2-3-3
at New Mexico	12/18/2022	74-82	L	2-0-0	DNP	2-1-2
vs SMU	12/22/2022	81-85	L	DNP	DNP	2-2-0
vs Seattle U	12/23/2022	83-72	W	DNP	DNP	11-7-1
vs Pepperdine	12/25/2022	76-66	W	DNP	DNP	9-4-3
Saint Peter's	01/01/2023	73-55	W	2-3-0	0-0-0	14-5-0
at Marist	01/06/2023	84-57	W	0-1-0	0-0-1	12-2-0
at Quinnipiac	01/08/2023	58-81	L	2-0-0	DNP	0-4-0
Fairfield	01/13/2023	75-69	W	0-1-0	DNP	4-0-6
Rider	01/15/2023	67-70	L	0-3-0	DNP	4-5-1
at Manhattan	01/20/2023	84-76	Wot	2-0-0	DNP	10-7-3

STARTING LINEUPS (19 GAMES, EIGHT LINEUPS)

Opponent	F	F	G	G	G	Record
PENN	Jr. Joseph	Slazinski	JeanLouis	Clayton Jr.	Jenkins	-
at Hofstra	Jr. Joseph	Slazinski	JeanLouis	Clayton Jr.	Jenkins	-
vs. Vermont	Jr. Joseph	JeanLouis	Davis	Clayton Jr.	Jenkins	-
vs. Santa Clara	Jr. Joseph	JeanLouis	Davis	Clayton Jr.	Jenkins	1-1
NIAGARA	Jr. Joseph	Shema	JeanLouis	Clayton Jr.	Jenkins	-
CANISIUS	Jr. Joseph	Shema	JeanLouis	Clayton Jr.	Jenkins	-
SAINT LOUIS	Jr. Joseph	Shema	JeanLouis	Clayton Jr.	Jenkins	-
vs. St. Bonaventure	Jr. Joseph	Shema	JeanLouis	Clayton Jr.	Jenkins	-
vs. Princeton	Sunday	Shema	JeanLouis	Clayton Jr.	Jenkins	1-0
at New Mexico	Jr. Joseph	Shema	JeanLouis	Clayton Jr.	Jenkins	-
vs. SMU	Jr. Joseph	Slazinski	JeanLouis	Clayton Jr.	Jenkins	1-2
vs. Seattle	Jr. Joseph	Shema	Ibine Ayo	Clayton Jr.	Jenkins	-
vs. Pepperdine	Jr. Joseph	Shema	Ibine Ayo	Clayton Jr.	Jenkins	2-0
SAINT PETER'S	Jr. Joseph	Shema	Davis	Clayton Jr.	Jenkins	1-0
at Marist	Jr. Joseph	Shema	JeanLouis	Weiss	Jenkins	1-0
at Quinnipiac	Jr. Joseph	Shema	JeanLouis	Davis	Jenkins	-
FAIRFIELD	Jr. Joseph	Shema	JeanLouis	Davis	Jenkins	-
RIDER	Jr. Joseph	Shema	JeanLouis	Davis	Jenkins	1-2
at Manhattan	Jr. Joseph	Shema	JeanLouis	Clayton Jr.	Jenkins	5-1
at Siena						
QUINNIPIAC						
MT. ST. MARY'S						
at Fairfield						
at Canisius						
at Niagara						
MANHATTAN						
at Saint Peter's						
at Mount St. Mary's						
SIENA						
MARIST						
at Rider						

SUPERLATIVES

Individual Superlatives	IONA HIGHS	OPPONENT HIGHS
Points, Game:	31, Daniss Jenkins, vs. Niagara (12/2/22)	27, 2x (Cameron Tyson), vs. Seattle (12/23/22)
Points, 1st Half:	17, Walter Clayton, at Manhattan (1/20/23)	16, Tyler Thomas, at Hofstra (11/11/22)
Points, 2nd Half:	17, Nelly Jr. Joseph, vs. SMU (12/22/22)	21, Dezi Jones, at Quinnipiac (1/8/23)
Points, Overtime:	6, Nelly Jr. Joseph, at Manhattan (1/20/23)	4, 2x (Watson, Stewart), at Manhattan (1/20/23)
Field Goals Made:	12, Daniss Jenkins, vs. Niagara (12/2/22)	11, Zach Nutall, vs. SMU (12/22/22)
Field Goals Attempted:	21, Daniss Jenkins, at Manhattan (1/20/23)	21, Cameron Tyson, vs. Seattle (12/23/22)
FG Pct. (min. 10 att.):	83.3% (10-12), Berrick JeanLouis, at Hofstra (11/11/22)	72.7% (8-11), Keeshawn Kellman, vs. Princeton (12/13/22)
FG Pct. (min. 5 att.):	100% (5-5), Osborn Shema, at Marist (1/6/23)	87.5% (7-8), Keon Ambrose-Hylton, vs. SMU (12/22/22)
3-Point FG Made:	6, 2x (Walter Clayton), vs. SMU (12/22/22)	6, Tyler Thomas, at Hofstra (11/11/22)
3-Point FG Attempted:	10, 2x (Anton Brookshire), at Quinnipiac (1/8/23)	12, Cameron Tyson, vs. Seattle (12/23/22)
3-FG% (4 att.):	100% (4-4), 2x (Daniss Jenkins), vs. Niagara (12/2/22)	60.0% (6-10), Tyler Thomas, at Hofstra (11/11/22)
Free Throws Made:	10, 2x (Nelly Jr. Joseph), vs. Saint Peter's (1/1/23)	14, Dezi Jones, at Quinnipiac (1/8/23)
Free Throws Attempted:	14, 3x (Nelly Jr. Joseph), vs. Rider (1/15/23)	16, Dezi Jones, at Quinnipiac (1/8/23)
FT% (10 att.):	80.0% (8-10), Nelly Jr. Joseph, vs. SMU (12/22/22)	100% (11-11), Jaelen House, at New Mexico (12/18/22)
FT% (7 att.):	85.7% (6-7), 3x (Daniss Jenkins), vs. Fairfield (1/13/23)	100% (11-11), Jaelen House, at New Mexico (12/18/22)
Rebounds:	14, Nelly Jr. Joseph, vs. Saint Peter's (1/1/23)	14, 3x (Josh Roberts), at Manhattan (1/20/23)
Off. Rebounds:	7, Nelly Jr. Joseph, vs. Saint Peter's (1/1/23)	9, Josh Roberts, at Manhattan (1/20/23)
Def. Rebounds:	11, Nelly Jr. Joseph, vs. Pepperdine (12/25/22)	9, 2x (Paul Otieno), at Quinnipiac (1/8/23)
Assists:	10, Daniss Jenkins, at Marist (1/6/23)	8, Matt Allocco, vs. Princeton (12/13/22)
Turnovers:	7, Walter Clayton, vs. SMU (12/22/22)	9, Kyrell Luc, vs. St. Bonaventure (12/11/22)
Blocks:	6, Nelly Jr. Joseph, at Hofstra (11/11/22)	3, 3x (Supreme Cook), vs. Fairfield (1/13/23)
Steals:	4, 2x (Walter Clayton), at Manhattan (1/20/23)	5, Kyrell Luc, vs. St. Bonaventure (12/11/22)
Minutes Played:	44, Daniss Jenkins, at Manhattan (1/20/23)	44, Ant Nelson, at Manhattan (1/20/23)

Team Superlatives	IONA HIGH	IONA LOW	OPPONENT HIGH	OPPONENT LOW
Points	90, 3x (vs. Canisius)	58, at Quinnipiac	86, vs. Santa Clara	50, 2x (vs. Vermont)
Points (1st Half)	45, vs. Saint Louis	28, at Quinnipiac	44, at New Mexico	16, vs. Niagara
Points (2nd Half)	54, vs. Seattle	27, vs. Rider	50, vs. SMU	22, vs. Vermont
Victory Margin	30, vs. Canisius	6, 2x (vs. Fairfield)	23, at Quinnipiac	3, vs. Rider
Field Goals Made	36, at Marist	19, at Quinnipiac	33, vs. SMU	17, vs. Seattle
Field Goals Att.	79, at Manhattan	52, vs. Saint Peter's	69, 2x (at Manhattan)	48, vs. Princeton
Field Goal Pct.	55.9%, vs. Canisius	29.7%, at Quinnipiac	60.0%, vs. SMU	29.3%, vs. Seattle
First Half FG%	55.6%, vs. SMU	26.7%, at Quinnipiac	58.3%, at New Mexico	26.9%, vs. Niagara
Second Half FG%	60.6%, at Marist	29.6%, vs. Rider	65.5%, 2x (vs. SMU)	22.2%, vs. Seattle
3-Pt FG Made	13, vs. SMU	3, at New Mexico	14, at Hofstra	2, 2x (vs. Niagara)
3-Pt FG Attempted	26, at Quinnipiac	15, vs. Fairfield	29, at Hofstra	11, vs. Niagara
3-Pt FG%	59.1%, vs. SMU	12.5%, at New Mexico	50.0%, vs. Santa Clara	12.0%, vs. Penn
Free Throws Made	22, vs. Seattle	5, at Marist	32, vs. Seattle	4, vs. St. Bonaventure
Free Throws Att.	29, vs. Saint Peter's	8, at Marist	45, vs. Seattle	7, vs. St. Bonaventure
Free Throw %	91.7%, vs. Saint Louis	57.1%, vs. Rider	89.7%, vs. Santa Clara	46.2%, vs. Vermont
Offensive Rebounds	21, at Manhattan	4, vs. Santa Clara	22, vs. Saint Louis	4, at New Mexico
Defensive Rebounds	33, vs. Seattle	13, vs. SMU	32, at Quinnipiac	21, 2x (vs. Rider)
Rebounds	48, at Manhattan	20, vs. Santa Clara	47, vs. Saint Louis	28, at Hofstra
Assists	24, vs. Canisius	5, at Quinnipiac	19, 3x (at New Mexico)	7, vs. Niagara
Turnovers	19, vs. St. Bonaventure	5, vs. Penn	21, 2x (vs. SMU)	7, vs. Saint Peter's
Steals	13, vs. Canisius	3, at Marist	13, vs. St. Bonaventure	2, 3x (at Quinnipiac)
Blocked Shots	13, vs. Saint Louis	0, 2x (vs. Pepperdine)	8, vs. Penn	0, 2x (vs. Pepperdine)
Possessions	79, vs. Seattle	60, vs. Saint Peter's	79, vs. Seattle	60, vs. Saint Peter's
Double Digit Scorers	5, at Manhattan	2, at New Mexico	5, 3x (at Manhattan)	1, 2x (at Marist)

LAST TIME OUT... (IONA 84, MANHATTAN 76 • JAN. 20, 2023)



Official Basketball Box Score - Final

Iona at Manhattan

01/20/23 Draddy Gymnasium, Riverdale, NY
2022-23 Men's Basketball

Game Time: 7:00 PM

Game Duration: 2:07

Attendance: 2,345

Officials: Tommy Morrissey, Tim Smith, Adam Vandenburg

Iona - 84

Record: 13-6 (6-2)

NO.	Name	Min	FG M-A	3P M-A	FT M-A	Rebounds OR DR TOT	Fouls PF FD	TP	AS	TO	ST	Blocks BS BA	+/-
13	Nelly Joseph	F 27:17	7-11	0-0	1-2	4 7 11	4 2	15	1	3	3	0 0	17
55	Osborn Shema	F 38:12	4-10	2-3	0-0	5 2 7	2 2	10	3	0	1	3 0	-1
0	Berrick JeanLouis	G 32:52	6-10	2-2	4-4	1 5 6	4 3	18	2	1	2	2 0	18
1	Walter Clayton Jr.	G 40:02	8-17	2-8	3-3	1 5 6	1 3	21	6	2	4	1 0	12
5	Daniss Jenkins	G 43:34	5-21	0-6	4-6	3 4 7	1 4	14	6	1	2	0 1	11
3	Cruz Davis	29:49	1-8	0-2	2-2	1 2 3	3 1	4	1	2	0	0 1	-4
4	Parker Weiss	00:41	0-0	0-0	0-0	0 0 0	0 0	0	0	1	0	0 0	-2
33	Silas Sunday	04:27	1-1	0-0	0-0	0 0 0	1 0	2	0	0	0	0 0	1
12	Anton Brookshire	01:35	0-0	0-0	0-0	0 1 1	1 0	0	0	0	0	0 0	-3
2	Sadiku Ibene Ayo	03:00	0-0	0-0	0-0	1 0 1	0 0	0	0	1	0	0 0	-5
24	Keither Florence	03:31	0-1	0-0	0-2	1 0 1	0 1	0	0	0	0	0 0	-4
Team						4 1 5		0		0			
Totals			32-79	6-21	14-19	21 27 48	17 16	84	19	11	12	6 2	8

Technical Fouls::NONE

Shooting By Period			
1st FG%	16-35	45.7%	
3PT%	3-9	33.3%	
FT%	4-4	100%	
2nd FG%	11-37	29.7%	
3PT%	2-11	18.2%	
FT%	5-9	55.6%	
OT FG%	5-7	71.4%	
3PT%	1-1	100.0%	
FT%	5-6	83.3%	
GM FG%	32-79	40.5%	
3PT%	6-21	28.6%	
FT%	14-19	73.7%	

Dead Ball Rebounds: 3, 1

Manhattan - 76

Record: 6-11 (4-4)

NO.	Name	Min	FG M-A	3P M-A	FT M-A	Rebounds OR DR TOT	Fouls PF FD	TP	AS	TO	ST	Blocks BS BA	+/-
23	Josh Roberts	F 31:55	4-8	0-0	1-2	9 5 14	3 3	9	1	1	0	2 0	-1
34	Logan Padgett	F 11:32	0-1	0-1	2-2	1 0 1	1 1	2	0	0	0	0 0	-9
3	Ant Nelson	G 43:40	3-17	0-4	4-6	1 6 7	3 4	10	7	3	2	0 2	-7
24	Marques Watson	G 31:19	5-9	0-2	0-0	0 2 2	1 0	10	0	2	2	0 1	-7
55	Nick Brennen	G 37:47	4-9	3-6	1-3	0 4 4	2 1	12	2	2	0	0 1	-8
4	Samir Stewart	31:24	5-14	3-7	5-6	2 2 4	3 4	18	2	4	1	0 1	-1
10	Adam Cisse	06:04	0-2	0-0	0-0	2 3 5	2 0	0	1	0	1	0 0	-9
14	Raziel Hayun	09:46	1-2	0-1	2-3	0 0 0	0 1	4	0	0	0	0 0	0
0	James Jewell	13:31	4-6	0-0	2-2	0 2 2	0 2	10	0	2	1	0 1	1
11	Daniel Schreier	08:02	0-1	0-0	1-2	1 2 3	1 1	1	0	1	0	0 0	1
Team						2 2 4		0		0			
Totals			26-69	6-21	18-26	18 28 46	16 17	76	13	15	7	2 6	-8

Technical Fouls::NONE

Shooting By Period			
1st FG%	10-29	34.5%	
3PT%	2-10	20.0%	
FT%	6-10	60%	
2nd FG%	13-30	43.3%	
3PT%	4-7	57.1%	
FT%	10-14	71.4%	
OT FG%	3-10	30.0%	
3PT%	0-4	0.0%	
FT%	2-2	100%	
GM FG%	26-69	37.7%	
3PT%	6-21	28.6%	
FT%	18-26	69.2%	

Dead Ball Rebounds: 5, 0

	ION	MAN
Biggest lead	15 (2nd 16:55)	2 (1st OT 4:38)
Best Scoring Run	9 (1st OT 2:53)	9 (2nd 10:57)
Lead Changes	4	
Times Tied	5	
Time with Lead	41:21	00:50

	ION	MAN
Points from		
Turnovers	16	17
Paint	52	38
Second Chance	16	13
Fast Breaks	10	11
Bench	6	33

Period by Period Scoring				
	1st	2nd	OT1	TOT
ION	39	29	16	84
MAN	28	40	8	76

IONA PERFORMERS

- Walter Clayton Jr. shot 8-of-17 with two three-pointers and a 3-for-3 effort from the line to account for his 21 points. He added six rebounds, six assists and four steals in 40 minutes of action. Clayton missed three of the previous four full games with an injury and was limited to 16 minutes in his last appearance vs. Rider.
- Berrick JeanLouis posted 18 points, and stuffed the stat sheet with six rebounds, two assists, two steals and two blocks in 33 minutes.
- Nelly Junior Joseph recorded his seventh straight double-double with 15 points and 11 rebounds. He played 27 of the 45 minutes due to foul issues.
- Daniss Jenkins added 14 points. He made up for a rough shooting night by posting seven rebounds, six assists and two steals with just one turnover in 44 minutes.
- Osborn Shema had 10 points, seven rebounds, three assists and three blocks. The seven-foot post player stepped out and hit two clutch three pointers for the Gaels down the stretch.

THE OPPONENT

- The Jaspers also had five double-digit scorers led by Samir Stewart's 18.
- Ant Nelson had 10 points, seven rebounds and seven assists but was just 3-for-17 from the field.
- Josh Roberts had nine points and a game-high 14 rebounds.

TEAM STATISTICS

- Iona outshot Manhattan 40.5%-37.7%. The Gaels were 5-of-7 (71.4%) in the overtime period while limiting the Jaspers to 3-for-10 (30.0%) in the final five minutes.
- Manhattan held a 48-46 advantage on the boards, but Iona led 13-10 in second chance points and recorded 21 offensive boards.
- The Gaels had 19 assists and 11 turnovers while the Jaspers had 13 and 15. Despite four less giveaways Iona trailed 17-16 in points off the turnovers.
- The Maroon & Gold held a significant advantage inside, outscoring their opponent 52-38 in the paint.

LAST TIME VS. SIENA... (SIENA 70, IONA 64 • FEB. 11, 2022)



Official Basketball Box Score - Final

Iona at Siena

02/11/22 MVP Arena, Albany
2021-22 Siena Men's Basketball

Game Time: 9:00 PM

Game Duration: 2:16

Attendance: 6,383

Officials: Jeffrey Anderspm, Clarence Armstrong, Tommy Dineen

Iona - 64

Record: 19-5 (11-2)

NO.	Name	Min	FG M-A	3P M-A	FT M-A	Rebounds OR DR TOT	Fouls PF FD	TP	AS	TO	ST	Blocks BS BA	+/-
0	Berrick JeanLouis	F 21:35	3-6	0-1	1-3	2 2 4	3 3	7	2	0	1	0 1	-9
24	Dylan van Eyck	F 21:36	1-6	0-4	2-2	1 3 4	1 2	4	1	1	2	0 0	-4
55	Osborn Shema	F 03:30	0-0	0-0	2-2	1 0 1	0 1	2	0	0	1	0 0	0
2	Elijah Joiner	G 29:31	6-14	2-6	1-1	0 1 1	5 2	15	2	2	0	0 2	0
25	Tyson Jolly	G 39:34	7-21	4-8	2-2	1 2 3	4 3	20	2	1	0	1 1	-6
23	Nelly Joseph	33:26	0-4	0-0	0-0	1 11 12	2 0	0	3	3	1	3 1	-4
13	Walter Clayton Jr.	17:20	1-5	0-2	3-4	0 4 4	5 3	5	1	0	0	0 1	3
3	Ryan Myers	09:25	1-2	0-0	0-2	0 1 1	1 1	2	0	1	0	0 0	-7
11	Quinn Slazinski	18:33	4-6	1-2	0-0	0 1 1	1 0	9	0	2	1	0 1	-3
50	Trey James	02:55	0-0	0-0	0-0	0 0 0	0 0	0	0	0	0	0 0	-1
1	Colton Cashaw	02:24	0-0	0-0	0-0	0 0 0	1 0	0	0	0	0	0 0	1
4	Parker Weiss	00:11	0-0	0-0	0-0	0 0 0	0 0	0	0	0	0	0 0	0
Team						3 1 4		0		1			
Totals			23-64	7-23	11-16	9 26 35	23 15	64	11	11	6	4 7	-6

Technical Fouls::NONE

Shooting By Period			
1 st	FG%	10-33	30.3%
	3PT%	3-13	23.1%
	FT%	1-3	33.3%
2 nd	FG%	13-31	41.9%
	3PT%	4-10	40.0%
	FT%	10-13	76.9%
GM	FG%	23-64	35.9%
	3PT%	7-23	30.4%
	FT%	11-16	68.8%

Dead Ball Rebounds: 4, 1

Siena - 70

Record: 11-9 (8-4)

NO.	Name	Min	FG M-A	3P M-A	FT M-A	Rebounds OR DR TOT	Fouls PF FD	TP	AS	TO	ST	Blocks BS BA	+/-
55	Jackson Stormo	F 36:48	7-11	0-0	0-0	3 3 6	2 1	14	0	0	1	1 1	10
0	Nick Hopkins	G 18:27	1-6	1-4	2-3	0 0 0	1 1	5	2	3	1	1 0	3
1	Jared Billups	G 29:08	0-1	0-0	2-4	0 8 8	4 2	2	0	2	2	4 1	-1
3	Colby Rogers	G 36:16	3-9	2-6	7-8	0 6 6	3 4	15	3	3	0	1 0	4
11	Anthony Gaines	G 31:45	7-11	0-0	7-11	0 9 9	3 9	21	1	2	0	0 1	7
25	Aidan Carpenter	03:48	0-1	0-1	0-0	0 0 0	0 0	0	1	0	0	0 0	0
14	Jordan Kellier	03:12	0-0	0-0	0-0	0 0 0	1 0	0	0	1	1	0 0	-4
24	Michael Baer	20:35	0-1	0-0	2-4	0 4 4	0 2	2	0	0	1	0 0	7
2	Javian McCollum	20:01	2-5	1-2	6-6	0 0 0	1 4	11	1	1	0	0 1	4
Team						1 3 4		0		1			
Totals			20-45	4-13	26-36	4 33 37	15 23	70	8	13	6	7 4	6

Technical Fouls::NONE

Shooting By Period			
1 st	FG%	10-23	43.5%
	3PT%	2-9	22.2%
	FT%	2-8	25%
2 nd	FG%	10-22	45.5%
	3PT%	2-4	50.0%
	FT%	24-28	85.7%
GM	FG%	20-45	44.4%
	3PT%	4-13	30.8%
	FT%	26-36	72.2%

Dead Ball Rebounds: 4, 0

	ION	SIE	Points from	ION	SIE	Period by Period Scoring			
Biggest lead	10 (2 nd 14:06)	8 (2 nd 3:38)	Turnovers	9	10		1st	2nd	TOT
Best Scoring Run	8 (2 nd 18:52)	7 (2 nd 8:37)	Paint	26	28	ION	24	40	64
Lead Changes	4		Second Chance	2	6	SIE	24	46	70
Times Tied	5		Fast Breaks	4	4				
Time with Lead	23:16	11:15	Bench	16	13				

IONA PERFORMERS

- Tyson Jolly led Iona with 20 points in the loss. He hit four three-pointers while adding three rebounds and two assists.
- Elijah Joiner scored 15 points and dished out two assists.
- Quinn Slazinski had nine points with a rebound and a steal.
- Berrick JeanLouis had seven points four rebounds and two assists.
- Walter Clayton Jr. tallied five points and four rebounds.
- Dylan Van Eyck had four points, four rebounds, two steals and an assist.
- Nelly Junior Joseph was held off the scoreboard but posted 12 rebounds, three assists and three blocks.

THE OPPONENT

- Anthony Gaines - who was held scoreless in New Rochelle two weeks ago - posted a game-high 21 points on 7-of-11 shooting from the field and the line. He added nine rebounds.
- Colby Rogers had 15 points and three assists.
- Jackson Stormo posted 14 points and six rebounds.
- Javian McCollum had 11 points with the help of a 6-for-6 effort from the free throw line in the second half.

TEAM STATS

- Iona was out shot 44.4% - 35.9% from the field, though it held a 7-4 advantage on three pointers made.
- The Saints shot more than double the amount of free throws as the Gaels, connecting on 26-of-36 to the Maroon & Gold's 11-for-16 effort.
- Siena held a 37-35 edge in rebounding and 6-2 on second chance points despite the Gaels' 9-4 lead in offensive rebounding.
- Iona had 11 assists and 11 turnovers while the Saints posted eight assists and 13 turnovers.

NOTABLE NUGGETS

- The 35.9% field goal percentage for the Gaels was its lowest since its loss at St. Louis on January 8. Iona fell to 1-3 on the season when shooting under 40%, the lone win coming at Marist.
- Iona's 11 assists matched the third lowest total of the season behind six vs. Liberty and 10 at St. Louis. The Gaels are 2-2 when recording less than 12 assists.
- The last time Iona lost two straight conference games was last Feb. 13 and 17 vs. Manhattan and Quinnipiac. The response was its recently snapped 17-game MAAC win streak.

SIENA SAINTS ROSTER AND STATISTICS

Roster

No.	Name	Cl.	Pos.	Ht.	Wt.	Hometown / High School
0	Zek Tekin	Fr.	G	6-2	168	Istanbul, Turkey / Ozel Esenkent Okaynus Anadolu Lisesi
1	Jared Billups	So.	G	6-4	200	Waldorf, MD / McDonogh School
2	Javian McCollum	So.	G	6-2	155	Fort Myers, FL / Fort Myers
3	Michael Eley	Fr.	G	6-4	188	Fort Wayne, IN / Veritas Prep Academy (FL)
5	Jayce Johnson	Sr.	G	6-5	215	Buffalo, NY / Canisius / Middle Tennessee
12	Sveinn Birgisson	Fr.	F	6-8	195	Reykjavik, Iceland / South Iceland College
14	Jordan Kellier	Sr.	F	6-7	232	Portmore, Jamaica / Redemption Christian Academy (NY) / Utah
15	Mason Courtney	Fr.	G	6-4	175	Clifton Park, NY / Shenendehowa
20	Killian Gribben	Fr.	F	6-10	208	Letterkenny, Ireland / Choate Rosemary Hall (CT)
21	Brendan Coyle	Fr.	F	6-7	205	Niskayuna, NY / Cushing Academy (MA)
22	Andrew Platek	Gr.	G	6-4	208	Guilderland, NY / Northfield Mount Hermon (MA) / North Carolina
23	Taihlend Owens	So.	G	6-6	188	Canton, GA / Cherokee
24	Michael Baer	Gr.	F	6-7	218	Bettendorf, IA / Bettendorf / Iowa
32	Eduardo Lane	Sr.	C	6-10	249	Aquidauana, Brazil / Campinas / San Jose State
33	Steven Lazar	Jr.	F	6-6	173	Toronto, ON / Crestwood Prep
55	Jackson Stormo	Gr.	F	6-9	249	Santa Barbara, CA / San Marcos / Pepperdine

Head Coach: Carmen Maciariello (Siena '01), fourth season

Assistant Coach: Bobby Castagna (CS Northridge '75)

Assistant Coach: Greg Fahey (Marist '13)

Assistant Coach: Darius Theus (VCU '13)

Director of Operations: Derek Brooks (Air Force '11)

Spec. Asst. to the H. Coach: Jonathan Pickett (Albany '20)

Statistics

No.	Player				Total		3-Point		F-Throw		Rebounds													
		GP-GS	MIN	AVG	FG-FGA	FG%	3FG-3FGA	3FG%	FT-FTA	FT%	OFF	DEF	TOT	AVG	PF	DQ	A	TO	BLK	STL	PTS	AVG		
2	MCCOLLUM, Javian	18-18	550:16	30.6	93-201	.463	32-89	.360	67-79	.848	9	30	39	2.2	31	0	68	58	7	18	285	15.8		
55	STORMO, Jackson	19-19	577:26	30.4	102-188	.543	0-1	.000	57-71	.803	43	57	100	5.3	44	1	22	33	28	5	261	13.7		
22	PLATEK, Andrew	20-20	528:32	26.4	74-156	.474	45-98	.459	14-23	.609	4	46	50	2.5	22	0	27	32	4	18	207	10.4		
3	ELEY, Michael	19-0	377:52	19.9	58-149	.389	17-53	.321	29-35	.829	17	35	52	2.7	34	0	13	15	2	20	162	8.5		
5	JOHNSON, Jayce	14-13	287:36	20.5	39-87	.448	10-27	.370	20-31	.645	12	36	48	3.4	39	0	16	26	3	10	108	7.7		
1	BILLUPS, Jared	20-20	629:50	31.5	45-135	.333	5-26	.192	53-72	.736	39	94	133	6.7	53	2	33	36	20	19	148	7.4		
14	KELLIER, Jordan	13-3	148:03	11.4	17-32	.531	4-12	.333	13-18	.722	11	20	31	2.4	18	0	9	16	2	4	51	3.9		
24	BAER, Michael	20-6	464:33	23.2	28-63	.444	13-29	.448	7-10	.700	21	94	115	5.8	37	0	26	15	15	5	76	3.8		
32	LANE, Eduardo	19-0	127:52	6.7	19-39	.487	0-0	.000	5-11	.455	10	15	25	1.3	23	1	7	8	8	2	43	2.3		
20	GRIBBEN, Killian	15-0	137:39	9.2	10-28	.357	2-13	.154	5-6	.833	3	20	23	1.5	19	0	5	5	4	1	27	1.8		
0	TEKIN, Zek	18-1	171:51	9.5	8-20	.400	2-10	.200	12-14	.857	2	11	13	0.7	22	0	20	18	2	5	30	1.7		
12	BIRGISSON, Sveinn	6-0	13:29	2.2	0-1	.000	0-1	.000	0-0	.000	2	2	4	0.7	1	0	0	1	0	0	0	0.0		
33	LAZAR, Steven	1-0	00:38	0.6	0-1	.000	0-1	.000	0-0	.000	0	0	0	0.0	0	0	0	0	0	0	0	0.0		
15	COURTNEY, Mason	4-0	09:23	2.3	0-0	.000	0-0	.000	0-0	.000	0	0	0	0.0	3	0	0	0	1	1	0	0.0		
Team											22	27	49					8						
Total		20	4025		493-1100	.448	130-360	.361	282-370	.762	195	487	682	34.1	346	4	246	271	96	108	1398	69.9		
Opponents		20	4025		504-1110	.454	98-303	.323	241-357	.675	177	438	615	30.8	338	9	219	244	59	149	1347	67.4		

IONA GAELS (13-6, 6-2 MAAC)



RECORD	THIS YR	LAST YR	STATS	IONA	OPPONENT	UPCOMING SCHEDULE
OVERALL	13-6	25-8	FG%	45.5%	41.4%	1/29 QUINNIPIAC 1 p.m. ESPN3
MAAC	6-2	17-3	FT%	72.9%	71.2%	2/3 MT. ST. MARY'S 7 p.m. ESPN3
HOME	6-1	13-0	3FG%	33.1%	30.0%	2/5 at Fairfield 2 p.m. ESPN3
ROAD	2-3	4-3	POINTS	76.4	67.4	2/10 at Canisius 7 p.m. ESPNU/3
VS. SIE	0-0	1-1	REBOUNDS	35.9	36.1	2/12 at Niagara 1 p.m. ESPN+
LAST5	3-2	2-3	TURNOVERS	10.6	14.6	2/17 MANHATTAN 7 p.m. ESPNU/3

0	Berrick JEANLOUIS (JOHN-lou-EESE) Gr. • 6-4 • 200 • Lehigh Acres, FL		<ul style="list-style-type: none"> Set career-high with 23 points on 10-12 FGA vs. UVM Has started all but three of 66 games he's appeared in during his Iona tenure Called upon to defend opponent's top player Transfer from NM. St. (18-19) via Florida SW State (19-20) 			LAST GAME 18 pts, 6 reb, 2 ast 6-10 FG, 2 3FG
	CAREER HIGH P-R-A 23-11-9	7.5 PPG 4.5 RPG 2.1 APG				
		50.6% FG 32.0% 3FG 58.3% FT				
1	Walter CLAYTON JR. So. • 6-3 • 195 • Lake Wales, FL		<ul style="list-style-type: none"> Seventh in MAAC in scoring Career highs set: 26p vs. SCU; 12r vs. SLU; 7a vs. Penn 12 straight 10+ point efforts in games with 20+ min; 6 w/ 20+ Preseason All-MAAC Second Team honoree MAAC All-Rookie Selection in 2021-22 Highly rated football recruit, with interest from Power 5 programs Auburn, Georgia, Notre Dame, and Tennessee 			PRESEAS. ALL-MAAC SECOND TEAM LAST GAME 21 pts, 6 reb, 6 ast 4 stl, 8-17 FG, 2 3FG
	CAREER HIGH P-R-A 26-12-7	16.1 PPG 4.4 RPG 2.9 APG				
		45.7% FG 41.3% 3FG 97.8% FT				
2	Sadiku IBINE AYO (sa-DEE-koo eye-BEAN EYE-oh) Fr. • 6-6 • 210 • Asabi-Kumasi, Ghana		<ul style="list-style-type: none"> Set season-highs 7p 7reb vs. Seattle Had 6p, 2r, 2a in season debut at New Mexico. Missed first nine games due to injury. Hails from Ghana in West Africa; played for OSL in the Bronx in 2122 A 6-6, versatile two-way wing, who thrives at both ends of the floor. Defensively capable of defending all five positions on the floor 			LAST GAME 0 pts, 1 reb, 0 ast 0-0 FG
	CAREER HIGH P-R-A 7-6-2	2.9 PPG 1.4 RPG 0.4 APG				
		47.1% FG 25.0% 3FG 100% FT				
3	Cruz DAVIS (CROOZ) Fr. • 6-3 • 175 • Plano, TX		<ul style="list-style-type: none"> Had season-best 16 pts in win at Marist Scored 7p straight in 2H effort to erase 10p deficit vs. Princeton Played 2021-22 at Huntington Prep (WV), averaging 16.7p, 5a Touted as four-star SG by ESPN.com. Was ranked No. 27 in at his position following the 2021-22 season. Davis is an athletic lefty with the versatility to play both guard positions. 			MAAC ROOKIE OF THE WEEK (1/9) LAST GAME 4 pts, 3 reb, 1 ast 1-8 FG
	CAREER HIGH P-R-A 16-3-3	6.0 PPG 1.2 RPG 1.0 APG				
		43.4% FG 20.0% 3FG 73.7% FT				
4	Parker WEISS Sr. • 6-2 • 175 • Naples, FL		<ul style="list-style-type: none"> Had career-high 8p in win over St. Bona at Barclays Center Earned first career start at Marist Senior captain, earned a scholarship in 2022-23 after three year walk-on Set or matched career-highs in pts, reb and min vs. App State Played 10 key minutes in NCAA Tourney vs. Alabama Brother Cooper played football at Fordham 			LAST GAME 0 pts, 0 reb, 0 ast 0-0 FG
	CAREER HIGH P-R-A 8-2-2	1.2 PPG 0.6 RPG 0.1 APG				
		38.9% FG 38.5% 3FG 0-0 FT				
5	Daniss JENKINS (DAY-niss) Jr. • 6-4 • 175 • Dallas, TX		<ul style="list-style-type: none"> Near triple-double vs. PEP (11p/9r/8a) & SPU (9p/9r/6a) Posted 23p/10a/0 TO effort at Marist Had career-high 31p with 4r, 5a in win over Niagara Comes to Iona via Odessa College following two years at D-I Pacific. NJCAA DI First Team All-American; led Odessa to Elite 8 2020-21 All-WCC honorable mention and 2019-20 WCC All-Rookie Three-level scorer, superb instincts creating plays and finishing opportunities. 			MAAC PLAYER OF THE WEEK (12/5) LAST GAME 14 pts, 7 reb, 6 ast 5-21 FG
	CAREER HIGH P-R-A 31-9-10	16.4 PPG 4.6 RPG 5.0 APG				
		43.8% FG 38.4% 3FG 75.6% FT				
11	Quinn SLAZINSKI (sluh-ZIN-ski) Sr. • 6-9 • 225 • Houston, TX		<ul style="list-style-type: none"> Had season ending surgery in mid-January. Posted first double-double at Iona with 20p/10r at Hofstra Returning starter for Iona in 2022-23 2021-22 transfer from Louisville with two years eligibility remaining Played scholastically at Huntington Prep in WV 			LAST GAME DNP
	CAREER HIGH P-R-A 20-12-5	12.2 PPG 6.5 RPG 2.2 APG				
		45.0% FG 30.8% 3FG 78.6% FT				
12	Anton BROOKSHIRE (ANT-on) So. • 6-2 • 175 • Springfield, MO		<ul style="list-style-type: none"> Season-high 14 points, four rebounds at Quinnipiac Followed up with 12 points in win over Fairfield Sophomore transfer from Missouri where he averaged 1.5 points and 0.8 assists in 18 games last season. Four-year starting PG at Kickapoo HS where he led his team 2021 Missouri state championship where he was top scorer in his school history. 			LAST GAME 0 pts, 1 reb, 0 ast 0-0 FG
	CAREER HIGH P-R-A 14-4-3	2.7 PPG 1.1 RPG 0.4 APG				
		27.5% FG 25.6% 3FG 100% FT				

13	Nelly JUNIOR JOSEPH Jr. • 6-9 • 240 • Benin City, Nigeria (<i>ben-NEEN</i>)	<ul style="list-style-type: none"> • Snapped four straight 20+ pt effort streak vs. SPU • Second player ever to win four straight MAAC POW (Luis Flores 5x, 2003) • Nine double-doubles (7 straight): last at MAN 15p/11r • Named unanimous Preseason All-MAAC First Team • All-MAAC First Team in 2021-22, 2020-21 MAAC Rookie of the Year • Attended NBA Academy Africa in Senegal prior to Iona 	PRESEAS. ALL-MAAC 1ST TEAM 4x MAAC POW (12/12, 12/19, 12/26, 1/2)
CAREER HIGH P-R-A 28-15-5	15.4 PPG 8.3 RPG 1.3 APG 55.2% FG 0.0% 3FG 67.5% FT		LAST GAME 15 pts, 11 reb, 1 ast 3 stl, 7-11 FG
23	Michael JEFFERSON So. • 6-7 • 210 • Sulphur Springs, TX	<ul style="list-style-type: none"> • DNP last five games • Broke out for 12 points off bench vs. Santa Clara • Played freshman season at Northwest Florida State College the 2021-22 JUCO national champions. • Started 29 games, averaging 6.1 ppg in 22 mpg 	
CAREER HIGH P-R-A 12-4-3	2.6 PPG 2.1 RPG 1.2 APG 31.6% FG 27.3% 3FG 66.7% FT		LAST GAME DNP
24	Keither FLORENCE (<i>KEITH-er</i>) Fr. • 6-7 • 210 • Wichita, KS	<ul style="list-style-type: none"> • Season-highs at Marist: 14 min, 5 pts, 3 reb, 2 ast • Early signee for the Gaels in 2021-22, from Wichita, Kansas. • Spent postgrad year at Pro Holmes Sports Academy in Tampa. • Played at Colorado Prep in 2020-21 and Campus HS in Wichita prior. • A versatile, two-way performer with good length and athleticism along with a high motor. 	
CAREER HIGH P-R-A 5-3-2	1.4 PPG 1.0 RPG 0.8 APG 60.0% FG 50.0% 3FG 0.0% FT		LAST GAME 0 pts, 1 reb, 0 ast 0-1 FG
33	Silas SUNDAY (<i>SIGH-liss</i>) Fr. • 7-0 • 270 • Lucan, Ireland	<ul style="list-style-type: none"> • Season high 5p in wins over Princeton • Appeared in three minutes and grabbed three rebounds in Iona debut vs. Penn on opening night. • 7-foot post performer, from Lucan, Ireland played senior year at Our Saviour Lutheran in the Bronx. • Talented big man, tough rebounder, physical rim protector with great hands and great touch around the rim. 	
CAREER HIGH P-R-A 5-3-0	2.1 PPG 1.5 RPG 0.0 APG 55.6% FG 0-0 3FG 75.0% FT		LAST GAME 2 pts, 0 reb, 0 ast 1-1 FG
44	James CAREY Sr. • 5-10 • 165 • Pelham, NY	<ul style="list-style-type: none"> • Appeared in home wins over Penn, Niagara and Canisius • Third-year walk-on from nearby Pelham, NY • Scored first D-I points vs. Monmouth in 2020-21 • Played freshman season at D-III Gettysburg College (PA) • Lettered in basketball and cross country at Sayre School in Lexington, KY and Pelham Memorial in Pelham, NY 	
CAREER HIGH P-R-A 5-1-1	0.0 PPG 0.5 RPG 0.2 APG 0.0% FG 0.0% 3FG 0-0 FT		LAST GAME DNP
55	Osborn SHEMA (<i>SHE-ma</i>) Sr. • 7-0 • 215 • Kanombe, Rwanda (<i>cah-NOME-bay</i>)	<ul style="list-style-type: none"> • Career-high 6 assists in win over Fairfield • Career-high 14 points in win over Saint Peter's • Played 21 games as a junior with one start... 3.2 ppg, 2.1 rpg, 1.1 bpg in 10.5 mpg • Appeared in 10 games as soph. after missing first eight with injury • Senior post performer from Rwanda, spent frosh year at JUCO (New Mex. Mil. Inst.) 	
CAREER HIGH P-R-A 14-10-6	5.9 PPG 4.3 RPG 1.2 APG 53.0% FG 35.0% 3FG 57.9% FT		LAST GAME 10 pts, 7 reb, 3 ast 3 blk, 4-10 FG, 2 3FG

MAAC TEAM STATS LEADERBOARD

SCORING OFFENSE	1ST	76.4	3FG Made	7th	6.7	TURNOVER MARGIN	1ST	+4.0
Scoring Defense	8th	67.4	FT Pct.	4th	.729	TURNOVERS	1ST	10.6
SCORING MARGIN	1ST	+9.0	Reb. Offense	4th	35.9	Turnovers Forced	2nd	14.6
FG PCT.	1ST	.455	Reb. Defense	9th	36.1	AST./TO RATIO	1ST	1.5
FG Pct. Defense	2nd	.414	Offensive Reb.	5th	11.4	BLOCKS	1ST	6.2
3FG Pct.	7th	.331	Defensive Reb.	5th	24.5	ASSISTS	1ST	15.4
3FG Pct. Defense	3rd	.300	Reb. Margin	6th	-0.20.0	Steals	2nd	7.4

MAAC INDIVIDUAL STATS LEADERBOARD

Walter Clayton Jr.	Berrick JeanLouis	Daniss Jenkins	Nelly Jr. Joseph
Scoring 7th 15.6	Rebounding 23rd 4.7	Scoring 4th 16.3	Scoring 6th 15.6
Field Goal Pct 18th .457	Field Goal Pct 8th .527	Rebounding 20th 4.7	Rebounding 2nd 8.7
Assists 11th 2.9	Assists 16th 2.5	Field Goal Pct 22nd .421	Field Goal Pct 4th .557
FREE THROW PCT 1ST .979	Steals 9th 1.2	ASSISTS 1ST 4.8	Free Throw Pct 15th .654
Steals 2nd 1.6	Blocked Shots 5th 1.3	Assist Throw Pct 10th .746	Steals 4th 1.4
3-Point FG Pct 7th .395	Minutes Played 23rd 28.9	Steals 14th 1.1	Blocked Shots 2nd 1.6
3-Point FG Made 4th 2.1	Osborn Shema	3-Point FG Pct 15th .352	Minutes Played 17th 30.4
Blocked Shots 18th .7	Blocked Shots 3rd 1.5	3-Point FG Made 17th 1.6	
A/T Ratio 4th 1.7		Blocked Shots 12th .8	
Minutes Played 24th 28.8		A/T RATIO 1ST 2.2	
		Minutes Played 4th 34.1	

MAAC STATISTICS

Game Records

Record	Overall	Home	Away	Neutral
ALL GAMES	6-2	4-1	2-1	0-0
CONFERENCE	6-2	4-1	2-1	0-0
NON-CONFERENCE	0-0	0-0	0-0	0-0

Score by Periods

Team	1st	2nd	OT	TOT
Iona	300	293	16	609
Opponents	230	286	8	524

Team Box Score

No.	Player				Total		3-Point		F-Throw		Rebounds													
		GP-GS	MIN	AVG	FG-FGA	FG%	3FG-3FGA	3FG%	FT-FTA	FT%	OFF	DEF	TOT	AVG	PF	DQ	A	TO	BLK	STL	PTS	AVG		
5	JENKINS, Daniss	8-8	273:10	34.1	50-115	.435	12-35	.343	24-31	.774	8	35	43	5.4	15	1	41	12	10	8	136	17.0		
1	CLAYTON JR., Walter	5-4	129:50	26.0	28-47	.596	10-23	.435	10-10	1.000	1	15	16	3.2	10	0	12	6	4	12	76	15.2		
13	JOSEPH, Nelly	8-8	240:17	30.0	41-83	.494	0-2	.000	35-56	.625	35	47	82	10.3	22	1	10	16	10	9	117	14.6		
0	JEANLOUIS, Berrick	7-7	220:36	31.5	26-54	.481	6-13	.462	11-12	.917	11	32	43	6.1	12	0	20	6	12	9	69	9.9		
3	DAVIS, Cruz	8-4	193:32	24.2	24-67	.358	4-20	.200	14-20	.700	5	12	17	2.1	10	0	12	8	3	7	66	8.3		
55	SHEMA, Osborn	8-8	225:01	28.1	24-47	.511	6-15	.400	5-10	.500	17	20	37	4.6	22	0	12	6	14	6	59	7.4		
11	SLAZINSKI, Quinn	1-0	16:48	16.8	2-8	.250	1-5	.200	1-2	.500	0	1	1	1.0	0	0	0	0	1	0	6	6.0		
12	BROOKSHIRE, Anton	8-0	85:45	10.7	13-35	.371	8-27	.296	3-4	.750	4	10	14	1.8	6	0	3	2	1	2	37	4.6		
23	JEFFERSON, Michael	3-0	58:34	19.5	4-12	.333	3-7	.429	1-2	.500	4	5	9	3.0	10	0	6	5	0	4	12	4.0		
33	SUNDAY, Silas	8-0	39:45	5.0	6-13	.462	0-0	.000	2-2	1.000	5	7	12	1.5	6	0	0	2	2	0	14	1.8		
2	IBINE AYO, Sadiku	5-0	39:45	8.0	2-6	.333	1-4	.250	3-3	1.000	1	1	2	0.4	1	0	0	2	2	1	8	1.6		
24	FLORENCE, Keither	7-0	35:53	5.1	3-6	.500	1-2	.500	0-3	.000	2	4	6	0.9	9	0	4	1	1	1	7	1.0		
4	WEISS, Parker	8-1	59:56	7.5	1-6	.167	0-3	.000	0-0	.000	1	3	4	0.5	3	0	1	3	0	2	2	0.3		
44	CAREY, James	4-0	06:09	1.5	0-1	.000	0-1	.000	0-0	.000	0	1	1	0.3	0	0	1	1	0	0	0	0.0		
Team											7	10	17					3						
Total		8	1625		224-500	.448	52-157	.331	109-155	.703	101	203	304	38.0	126	2	122	73	60	61	609	76.1		
Opponents		8	1625		189-481	.393	43-150	.287	103-143	.720	98	196	294	36.8	138	2	102	102	21	38	524	65.5		

Team Statistics

	IONA	OPP
Scoring	609	524
Points per game	76.1	65.5
Scoring margin	+10.6	-
Field goals-att	224-500	189-481
Field goal pct	.448	.393
3 point fg-att	52-157	43-150
3-point FG pct	.331	.287
3-pt FG made per game	6.5	5.4
Free throws-att	109-155	103-143
Free throw pct	.703	.720
F-Throws made per game	13.6	12.9
Rebounds	304	294
Rebounds per game	38.0	36.8
Rebounding margin	+1.3	-
Assists	122	102
Assists per game	15.3	12.8
Turnovers	73	102
Turnovers per game	9.1	12.8
Turnover margin	+3.6	-
Assist/turnover ratio	1.7	1.0
Steals	61	38
Steals per game	7.6	4.8
Blocks	60	21
Blocks per game	7.5	2.6
Winning streak	1	-
Home win streak	0	-
Attendance	10475	4841
Home games-Avg/Game	5-2095	3-1614
Neutral site-Avg/Game	-	0-0

Team Results

Date	Opponent		Score	Att.
12/02/2022	Niagara	W	78-56	2087
12/04/2022	Canisius	W	90-60	1633
01/01/2023	Saint Peter's	W	73-55	2273
01/06/2023	at Marist	W	84-57	1234
01/08/2023	at Quinnipiac	L	58-81	1262
01/13/2023	Fairfield	W	75-69	2654
01/15/2023	Rider	L	67-70	1828
01/20/2023	at Manhattan	Wot	84-76	2345

OVERALL STATISTICS

Game Records

Record	Overall	Home	Away	Neutral
ALL GAMES	13-6	6-1	2-3	5-2
CONFERENCE	6-2	4-1	2-1	0-0
NON-CONFERENCE	7-4	2-0	0-2	5-2

Score by Periods

Team	1st	2nd	OT	TOT
Iona	694	742	16	1452
Opponents	589	684	8	1281

Team Box Score

No.	Player				Total		3-Point		F-Throw		Rebounds													
		GP-GS	MIN	AVG	FG-FGA	FG%	3FG-3FGA	3FG%	FT-FTA	FT%	OFF	DEF	TOT	AVG	PF	DQ	A	TO	BLK	STL	PTS	AVG		
5	JENKINS, Daniss	19-19	650:39	34.2	117-278	.421	31-88	.352	44-59	.746	23	67	90	4.7	37	1	91	42	16	20	309	16.3		
13	JOSEPH, Nelly	19-18	573:47	30.2	113-203	.557	0-3	.000	70-107	.654	64	102	166	8.7	57	1	23	35	30	27	296	15.6		
1	CLAYTON JR., Walter	16-15	456:57	28.6	84-184	.457	34-86	.395	47-48	.979	9	59	68	4.3	38	1	47	27	11	25	249	15.6		
11	SLAZINSKI, Quinn	7-3	185:35	26.5	29-68	.426	9-31	.290	12-16	.750	10	30	40	5.7	13	1	13	12	2	4	79	11.3		
0	JEANLOUIS, Berrick	16-16	461:12	28.8	58-110	.527	11-29	.379	12-17	.706	22	53	75	4.7	36	1	40	14	21	19	139	8.7		
3	DAVIS, Cruz	18-6	343:18	19.1	43-108	.398	8-32	.250	19-26	.731	7	18	25	1.4	25	0	19	18	3	13	113	6.3		
55	SHEMA, Osborn	18-14	416:10	23.1	43-86	.500	9-26	.346	11-21	.524	26	50	76	4.2	37	0	28	14	27	10	106	5.9		
12	BROOKSHIRE, Anton	18-0	151:31	8.4	18-56	.321	11-41	.268	6-7	.857	5	15	20	1.1	9	0	6	5	1	2	53	2.9		
23	JEFFERSON, Michael	13-0	187:44	14.4	12-38	.316	6-22	.273	4-6	.667	11	16	27	2.1	31	0	15	12	1	7	34	2.6		
2	IBINE AYO, Sadiku	9-2	95:50	10.6	9-19	.474	2-8	.250	3-3	1.000	4	7	11	1.2	8	1	3	6	2	5	23	2.6		
33	SUNDAY, Silas	14-1	67:42	4.8	11-22	.500	0-0	.000	3-4	.750	9	11	20	1.4	10	0	0	3	3	1	25	1.8		
24	FLORENCE, Keith	7-0	35:53	5.1	3-6	.500	1-2	.500	0-3	.000	2	4	6	0.9	9	0	4	1	1	1	7	1.0		
4	WEISS, Parker	19-1	189:33	10.0	7-20	.350	5-15	.333	0-0	.000	4	6	10	0.5	15	0	3	4	0	7	19	1.0		
44	CAREY, James	6-0	09:09	1.5	0-3	.000	0-1	.000	0-0	.000	0	3	3	0.5	0	0	1	2	0	0	0	0.0		
Team											21	24	45					7						
Total		19	3825		547-1201	.455	127-384	.331	231-317	.729	217	465	682	35.9	325	6	293	202	118	141	1452	76.4		
Opponents		19	3825		453-1094	.414	108-360	.300	267-375	.712	209	477	686	36.1	293	3	249	278	55	94	1281	67.4		

Team Statistics

	IONA	OPP
Scoring	1452	1281
Points per game	76.4	67.4
Scoring margin	+9.0	-
Field goals-att	547-1201	453-1094
Field goal pct	.455	.414
3 point fg-att	127-384	108-360
3-point FG pct	.331	.300
3-pt FG made per game	6.7	5.7
Free throws-att	231-317	267-375
Free throw pct	.729	.712
F-Throws made per game	12.2	14.1
Rebounds	682	686
Rebounds per game	35.9	36.1
Rebounding margin	-0.2	-
Assists	293	249
Assists per game	15.4	13.1
Turnovers	202	278
Turnovers per game	10.6	14.6
Turnover margin	+4.0	-
Assist/turnover ratio	1.5	0.9
Steals	141	94
Steals per game	7.4	4.9
Blocks	118	55
Blocks per game	6.2	2.9
Winning streak	1	-
Home win streak	0	-
Attendance	15300	23202
Home games-Avg/Game	7-2186	5-4640
Neutral site-Avg/Game	-	7-3504

Team Results

Date	Opponent		Score	Att.
11/07/2022	Penn	W	78-50	2654
11/11/2022	at Hofstra	L	78-83	3827
11/18/2022	vs Vermont	W	71-50	3205
11/26/2022	vs Santa Clara	L	76-86	500
12/02/2022	Niagara	W	78-56	2087
12/04/2022	Canisius	W	90-60	1633
12/06/2022	Saint Louis	W	84-62	2171
12/11/2022	vs St. Bonaventure	W	72-57	8028
12/13/2022	vs Princeton	W	70-64	496
12/18/2022	at New Mexico	L	74-82	14534
12/22/2022	vs SMU	L	81-85	4333
12/23/2022	vs Seattle U	W	83-72	4070
12/25/2022	vs Pepperdine	W	76-66	3897
01/01/2023	Saint Peter's	W	73-55	2273
01/06/2023	at Marist	W	84-57	1234
01/08/2023	at Quinnipiac	L	58-81	1262
01/13/2023	Fairfield	W	75-69	2654
01/15/2023	Rider	L	67-70	1828
01/20/2023	at Manhattan	Wot	84-76	2345



IONA GAELS BASKETBALL

ROSTER / QUICK FACTS

NUMERICAL

No.	Name	Cl.	Pos.	Ht.	Wt.	Hometown / Last School
0	Berrick JeanLouis	Gr.	G	6-4	200	Lehigh Acres, FL / Florida Southwestern State
1	Walter Clayton Jr.	So.	G	6-3	195	Lake Wales, FL / Bartow
2	Sadiku Ibine Ayo	Fr.	F	6-6	210	Asabi-Kumasi, Ghana / Our Saviour Lutheran (NY)
3	Cruz Davis	Fr.	G	6-3	175	Plano, TX / Huntington Prep (WV)
4	Parker Weiss	Sr.	G	6-2	178	Naples, FL / Community School of Naples
5	Daniss Jenkins	Jr.	G	6-4	175	Dallas, TX / Odessa College
11	Quinn Slazinski	Sr.	F	6-9	225	Houston, TX / Louisville
12	Anton Brookshire	So.	G	6-2	175	Springfield, MO / Missouri
13	Nelly Junior Joseph	Jr.	F	6-10	245	Benin City, Nigeria / NBA Acad. Africa (Senegal)
23	Michael Jefferson	So.	F	6-7	210	Sulphur Springs, TX / Northwest Florida State
24	Keither Florence	Fr.	F	6-7	210	Wichita, KS / Colorado Prep
33	Silas Sunday	Fr.	F	7-0	270	Lucan, Ireland / Our Saviour Lutheran (NY)
44	James Carey	Sr.	G	5-10	165	Pelham, NY / Gettysburg College (Pa.)
55	Osborn Shema	Sr.	F	7-0	215	Kanombe, Rwanda / New Mexico Military Inst.

Head Coach: Rick Pitino (UMass '74), third season

Assistant Coaches: Ricky Johns (Utah '07), Taliek Brown (UConn '14), Bob Walsh (Hamilton '94)

Director of Operations: Steve Masiello (Kentucky '14)

Assistant to the Head Coach: Jeff Martin (LeTourneau '17)

Video Coordinator: Brandon Irving (North Texas '17)

Graduate Manager: Dan Fitzpatrick (Syracuse '22)

Athletic Trainer: Bernard Smack (Lockhaven '16)

Strength & Conditioning Coach: Jason Martinez (Manhattan '17)

Athletic Communications Contact: Brian Beyrer (Iona '01)

SOCIAL

Twitter	Instagram
@kjeanlouis33	@berrick7
@w1clayton	@w.cjr
@ayo_sadiku	@dikuu_11
@cruzdavis23	@cruzdavis_
@parker_weiss4	@shooter_red
@Djenkinss5	@djenkinss4
@quinnslazinski	@quinnslazinski
@AntBrookshire0	@iamantonbrookshire2
	@thisisnelly23
@michael_hoops7	@m1chaeljefferson
@keither_r	@keitherflorence
@SilasS1303	@bomfie_
@james_carey11	@jamescarey11
@osborn_shema	@0hzb0rn

Coaching Staff (Twitter only):

Rick Pitino	@RealPitino
Ricky Johns	@rickyjohns06
Taliek Brown	@BrownTaliek
Bob Walsh	@CoachBobWalsh
Steve Masiello	@steve_masiello
Jeff Martin	@jmartinjr15
Brandon Irving	@B_Irving_
Dan Fitzpatrick	@fitzyyydan

BY CLASS:

Graduate Students - 1	Sophomores - 3
Seniors - 4	Freshmen - 4
Juniors - 2	

BY STATE:

4- Texas
3- Florida
1- New York, Kansas, Missouri
Int'l - Ghana, Ireland, Nigeria, Rwanda

BY TENURE:

Returners - 7 (3 starters)
Newcomers - 7

PRONUNCIATION GUIDE:

#	Player	Name	Hometown
0	B. JeanLouis	JOHN-lou-EESE	
2	S. Ibine Ayo	sa-DEE-koo eye-BEAN EYE-oh	ah-SHA-bee koo-MASS-ee
3	C. Davis	CROOZ	
5	D. Jenkins	DAY-niss	
11	Q. Slazinski	sluh-ZIN-ski	
12	A. Brookshire	ANT-on	
13	N. Jr. Joseph		ben-NEEN City
24	K. Florence	KEITH-er	
33	S. Sunday	SIGH-liss	LOO-can, Ireland
55	O. Shema	SHE-ma	cah-NOME-bay
AC	T. Brown	tah-LEEK	

BASKETBALL INFORMATION

First Season	1940-41 (78 years)
All-Time Record	1,252-905 (.580)
NCAA Appearances	15
(1979, 1980, 1984, 1985, 1998, 2000, 2001, 2006, 2012, 2013, 2016, 2017, 2018, 2019, 2021)	
NIT Appearances	Six
(1982, 1983, 1996, 1997, 2014, 2015)	
MAAC Tournament Championships	13
(1982, 1984, 1985, 1998, 2000, 2001, 2006, 2013, 2016, 2017, 2018, 2019, 2021)	
MAAC Regular Season Championships	11
(1982-83, 1984-85, 1995-96, 1996-97, 1997-98, 2000-01, 2011-12, 2013-14, 2014-15, 2018-19, 2021-22)	
2021-22 Record	25-8
2021-22 MAAC Record/Finish	17-3/1st
Head Coach	Rick Pitino
Record at Iona	50-20 (.714) / third season
NCAA Record	820-291 (.738) / 35th season
Assistant Coach	Ricky Johns
Assistant Coach	Taliek Brown
Assistant Coach	Bob Walsh
Director of Operations	Steve Masiello

QUICK FACTS

Name	Iona University
Location	New Rochelle, NY 10801-1890
Founded	1940
Enrollment (2021-22)	2,959
Nickname	Gaels
Colors	Maroon & Gold
Affiliation	NCAA Division I
Conference	Metro Atlantic Athletic (MAAC)
Home Court (Capacity)	Hynes Center (2,578)
President	Seamus Carey, Ph.D.
Director of Athletics	Matthew Glovaski
Athletic Trainer	Bernard Smack
Strength and Conditioning Coach	Jason Martinez
Athletics Phone	(914) 633-2654

ATHLETIC COMMUNICATIONS

Sr. Associate AD	Brian Beyrer (Iona '01)
Office	(914) 637-2726
Cell	(914) 497-3136
E-mail	bbeyrer@iona.edu
Assistant AD	Jack Clark (Iona '17)
Office	(914) 633-2334
E-mail	jclark@iona.edu
Asst. Director	Garrett Murray (Iona '19)
Office	(914) 633-2057
E-mail	gmurray@iona.edu
Ath. Comm. Asst.	Jack Ravitz (Sacred Heart '21)
Office	(914) 633-2057
E-mail	jravitz1@gaelsona.edu

SOCIAL MEDIA GUIDE



@IonaGaels, @IonaGaelsMBB, #ICMBB



IONA GAELS BASKETBALL

RADIO-TV ROSTER



BERRICK JEANLOUIS

0 Gr. • G • 6-4 • 200
LEHIGH ACRES, FL
JOHN-lou-EESE



WALTER CLAYTON JR.

1 So. • G • 6-3 • 195
LAKE WALES, FL



SADIKU IBINE AYO

2 Fr. • F • 6-6 • 210
ASABI-KUMASI, GHANA
sa-DEE-koo eye-BEAN EYE-oh



CRUZ DAVIS

3 Fr. • G • 6-3 • 175
PLANO, TX
CROOZ



PARKER WEISS

4 Sr. • G • 6-2 • 178
NAPLES, FL



DANISS JENKINS

5 Jr. • G • 6-4 • 175
DALLAS, TX
DAY-niss



QUINN SLAZINSKI

11 Sr. • F • 6-9 • 225
HOUSTON, TX
sluh-ZIN-ski



ANTON BROOKSHIRE

12 So. • G • 6-2 • 175
SPRINGFIELD, MO
ANT-on



NELLY JUNIOR JOSEPH

13 Jr. • F • 6-10 • 245
BENIN CITY, NIGERIA
(HT: BEN-NEEN City)



MICHAEL JEFFERSON

23 So. • F • 6-7 • 210
SULPHUR SPRINGS, TX



KEITHER FLORENCE

24 Fr. • F • 6-7 • 210
WICHITA, KS
KEITH-er



SILAS SUNDAY

33 Fr. • F • 7-0 • 270
LUCAN, IRELAND
SIGH-liss (HT: LOO-can)



JAMES CAREY

44 Sr. • G • 5-10 • 165
PELHAM, NY



OSBORN SHEMA

55 Sr. • F • 7-0 • 215
KANOMBE, RWANDA
SHE-MA (HT: CAH-NOME-BAY)

COACHING STAFF



RICK PITINO

HEAD COACH
THIRD SEASON



RICKY JOHNS

ASSISTANT COACH
SIXTH SEASON



TALIEK BROWN

ASSISTANT COACH
FIRST SEASON



BOB WALSH

ASSISTANT COACH
FIRST SEASON



STEVE MASIELLO

DIR. OF OPERATIONS
FIRST SEASON



JEFF MARTIN

ASST. TO THE HEAD COACH
THIRD SEASON



BRANDON IRVING

VIDEO COORDINATOR
SECOND SEASON