



# 2024-25 MEN'S BASKETBALL GAME NOTES

GAME 15 • SIENA • SUNDAY, JANUARY 5, 2025

2 p.m. • Albany, NY • MVP Arena • ESPN+ (Robert Lee & Kelly O'Donnell)



[@IonaGaels](#), [@IonaGaelsMBB](#), [#GaelNation](#)

## 2024-25 SCHEDULE/RESULTS

Overall: 4-10 H: 2-4 A: 1-4 N: 1-2 MAAC: 1-2

Date	Day	Opponent	Time/Result
<b>NOVEMBER (2-6)</b>			

4	Mon	at Princeton (ESPN+)	L, 80-81
8	Fri	at Hofstra (MSGSN/FloCollege)	L, 76-90
12	Tue	DELAWARE (ESPN+)	L, 58-64
15	Fri	VERMONT (ESPN+)	W, 62-59
20	Wed	at West Virginia (ESPN+)	L, 43-86
25	Mon	CORNELL (ESPN+)	L, 68-84

### Baha Mar Hoops Nassau Championship - Nassau, Bahamas

29	Fri	vs. Tarleton State (FloCollege)	W, 62-51
30	Sat	vs. Indiana State (FloCollege)	L, 80-83

## DECEMBER (2-3)

### Baha Mar Hoops Nassau Championship - Nassau, Bahamas

1	Sun	vs. Rice (FloCollege)	L, 66-70
6	Fri	at Sacred Heart* (ESPN+)	L, 59-83
8	Sun	SAINT PETER'S* (ESPN+)	W, 72-63
22	Sun	at Colgate (ESPN+)	W, 79-73
29	Sun	HARVARD (ESPN+)	L, 61-67

## JANUARY (0-1)

3	Fri	MARIST* (ESPN+)	L, 65-70
5	Sun	at Siena* (ESPN+)	2 p.m.
10	Fri	at Fairfield* (ESPN+)	7 p.m.
12	Sun	QUINNIPIAC* (ESPN+)	1 p.m.
16	Thu	CANISIUS* (ESPN+)	7 p.m.
23	Thu	at Rider* (ESPN+)	7 p.m.
25	Sat	SIENA* (ESPN+)	1 p.m.
31	Fri	at Manhattan* (ESPNU/+)	7 p.m.

## FEBRUARY

2	Sun	FAIRFIELD* (ESPN+)	1 p.m.
6	Thu	at Mount St. Mary's* (ESPNU/+)	7 p.m.
8	Sat	at Marist* (ESPN+)	7 p.m.
14	Fri	RIDER* (ESPNU/+)	7 p.m.
16	Sun	at Quinnipiac* (ESPN+)	2 p.m.
21	Fri	MANHATTAN* (ESPNU/+)	7 p.m.
23	Sun	MERRIMACK* (ESPN+)	1 p.m.
28	Fri	at Niagara* (ESPNU/+)	6:30 p.m.

## MARCH

2	Sun	at Canisius* (ESPN+)	1 p.m.
8	Sat	SACRED HEART* (ESPN+)	4 p.m.
<b>2025 MAAC Championship - Atlantic City, NJ</b>			
11	Tue	First Round (ESPN+)	
12	Wed	Quarterfinal Round (ESPN+)	
13	Thu	Quarterfinal Round (ESPN+)	
14	Fri	Semifinal Round	
15	Sat	Championship Game	

Home events in CAPS & BOLD;  
MAAC Games noted by an asterisk  
All times are Eastern

The Iona University men's basketball team (4-10, 1-2 MAAC) hits the road for its first MAAC road contest of 2025 when they face archrival Siena (7-7, 2-1 MAAC) at MVP Arena.

## IONA VS. SIENA - SERIES HISTORY

- The Gaels and Saints meet for the 125th time in history with Iona holding a 70-54 advantage.
- Siena is tied for the Maroon & Gold's second most frequent opponent (Saint Peter's 131, Fairfield 124).
- Iona maintains the series lead after winning 22 of the last 31 meetings following a 10-game losing streak.
- The Gaels are 30-31 on Siena's home floor.

## SCOUTING SIENA (4-7, 2-1 MAAC)

- Three players average 10 or more points led by Major Freeman's 14.9 ppg. He is No. 2 on the team with 30 3FG.
- Justice Shoats averages 14.7 ppg and leads with 4.0 apg.
- Brendan Coyle boasts 11.1 ppg and team leading 40 3FG.
- Coyle and Marcus Jackson lead with 4.4 rpg.
- Siena was selected to finish ninth in the MAAC in the league's preseason poll.

## GAELS IN MAAC REGULAR SEASON PLAY

- Since the inception of the MAAC in the 1981-82 season, Iona has compiled a **448-270 (.624)** record in regular season play.
- The Gaels' **448** wins and **.624** win percentage are the highest of any current MAAC member.
- The Gaels became the first team to reach 400 wins with its win at Rider on Dec. 19, 2020.
- Iona is **101** wins ahead of Siena, No. 2 on the list.

## GAELS IN MAAC PLAY AWAY FROM HOME

- The Gaels fell to 18 games over .500 in MAAC road contests all-time following its loss at Sacred Heart.
- Iona holds a **186-168 (.525)** in its 44th season in the MAAC.

## CHAIRMEN OF THE BOARDS (PART I)

- **Iona ranks No. 2 in the NCAA in offensive rebounds (16.4/g).**
- The Gaels have won the battle of the offensive glass in all 14 games thus far and hold an overall 7.2 per game advantage. (+10.5 home, +4.8 away/neutral)
- Overall the Maroon & Gold has outrebounded its opponent in eight of the 14 games, posting a 4-4 record (0-5 when opponents have more boards, 0-1 equal rebounds).
- At home, Iona holds a +8.8 overall rebound margin advantage and +1.1 away from home.

<b>Iona vs. Siena</b>			
Overall:	70-54 (.565)	• Anderson (2-0)	
Home:	29-22		
Away:	30-31		
Neutral:	11-1		

## LAST 15 MEETINGS






Date	W-L	Score	Site
3/6/17	W	87-86	Albany
1/11/18	W	71-69	H
2/12/18	L	78-82	A
2/2/19	L	54-56	H
2/13/19	W	57-52	A
3/10/19	W	73-57	Albany
1/31/20	L	64-87	H
2/19/20	L	64-65	A
3/10/21	W	55-52	Atl City
1/25/22	W	74-57	H
2/11/22	L	64-70	A
1/27/23	L	53-70	A
2/26/23	W	93-60	H
1/26/24	W	70-51	A
3/9/24	W	68-54	H

124 games		
Iona	8,795 pts	70.9 ppg
Siena	8,507 pts	68.6 ppg

## GAELS VS. SAINTS

NAME	GP	MIN	PTS	REB	AST
Rupert	2	16.0	6.5	2.5	1.5

## LAST GAME'S STARTERS

				
<b>0</b> PATTERSON JR • FORWARD	<b>3</b> REAVES SR • GUARD	<b>4</b> RUPERT SR • FORWARD	<b>8</b> WINBORNE JR • GUARD	<b>33</b> BARR SR • GUARD
MIN 23.1	MIN 34.2	MIN 23.2	MIN 24.7	MIN 16.6
PPG 10.0	PPG 16.9	PPG 7.1	PPG 6.7	PPG 2.2
REB 6.1	REB 4.7	REB 4.6	REB 2.3	REB 2.6
STL 1.9	AST 1.6	AST 1.9	STL 2.3	STL 0.8
3FG/g 0.9	STL 2.3	STL 0.7	FT% 87.5	BLK 0.7



2024-25 MAAC STANDINGS

SCHOOL	MAAC			OVERALL		
	W	L	PCT	W	L	PCT
Marist	3	0	1.000	10	2	.833
Quinnipiac	3	0	1.000	7	7	.500
Merrimack	3	0	1.000	6	8	.429
Siena	2	1	.667	7	7	.500
Mt. St. Mary's	1	1	.500	8	5	.615
Niagara	1	1	.500	6	7	.462
Sacred Heart	1	1	.500	5	8	.385
Manhattan	1	2	.333	6	6	.500
Fairfield	1	2	.333	5	9	.357
Iona	1	2	.333	4	10	.286
Rider	0	2	.000	4	9	.308
Canisius	0	2	.000	0	13	.000
Saint Peter's	0	3	.000	5	6	.455

THIS WEEK'S MAAC ACTION

Friday, January 3, 2025

Marist 70, IONA 65

SIENA 103, Manhattan 95 20T

MERRIMACK 67, Fairfield 54

Quinnipiac 59, SAINT PETER'S 46

Sunday, January 5, 2025

Manhattan at Rider.....2 p.m.

IONA AT SIENA.....2 p.m.

Quinnipiac at Marist.....2 p.m.

Niagara at Mount St. Mary's.....2 p.m.

Canisius at Sacred Heart.....2 p.m.

Friday, January 10, 2025

Merrimack at Sacred Heart.....11 a.m.

Saint Peter's at Niagara.....6:30 p.m.

Mount St. Mary's at Manhattan.....7 p.m.

IONA AT FAIRFIELD.....7 p.m.

Siena at Quinnipiac.....7 p.m.

Rider at Canisius.....7 p.m.

Sunday, January 12, 2025

Saint Peter's at Canisius.....1 p.m.

QUINNIPIAC AT IONA.....1 p.m.

Fairfield at Marist.....2 p.m.

Rider at Niagara.....2 p.m.

Manhattan at Merrimack.....2 p.m.

Sacred Heart at Mount St. Mary's.....2 p.m.

Thursday, January 16, 2025

Merrimack at Quinnipiac.....7 p.m.

Sacred Heart at Siena.....7 p.m.

Mount St. Mary's at Rider.....7 p.m.

Niagara at Fairfield.....7 p.m.

CANISIUS AT IONA.....7 p.m.

Marist at Saint Peter's.....7 p.m.

THE GAELS GIVETH & THE GAELS TAKETH AWAY

- Iona ranks **No. 10 in the NCAA and first in the MAAC in turnovers forced (17.0/g).**
- Over the last nine games, the Gaels have forced 18.6 giveaways per game.
- On the flip side, Iona's 16.1 turnovers per game is 348th in the nation.

NCAA TEAM LEADERBOARD

Iona ranks in the Top 20 in the NCAA in three statistics heading into Saturday's games:

- Offensive Rebounds Per Game (2nd)
- Turnovers Forced Per Game (10th)
- Steals Per Game (17th)

NCAA INDIVIDUAL LEADERBOARD

Two Gaels rank in the Top 70 in the NCAA in seven statistics heading into Saturday's games:

- **Dejour Reaves** (STL, 20th, 32)
- **Dejour Reaves** (SPG, 31st, 2.29)
- **Dejour Reaves** (FGA, 61st, 194)
- **Dejour Reaves** (FT%, 72nd, 86.8)
- **James Patterson** (OREB, 75th, 2.92)
- **Dejour Reaves** (MPG, 77th, 34:11)
- **James Patterson** (SPG, 89th, 1.92)

DOUBLE TROUBLE

- Junior **James Patterson** posted his first Div. I double-double vs. Saint Peter's with an 18-point, 11-rebound effort in the Gaels' win on Dec. 8.
- Patterson posted 16 double-doubles in two seasons at Division II St. Thomas Aquinas, including 13 as a sophomore last season.
- Patterson was the second Iona player to complete a double-double this season following junior **Yaphet Moundi's** 16 points and 18 rebounds vs. Delaware on Nov. 12.

TWO AND TWO

- Among the 5,942 NCAA Division I players to log minutes in 2024-25, junior **Yaphet Moundi** is one of 116 to record two or more blocks and two or more steals in a game on multiple occasions.
- He posted three blocks and three steals vs. Delaware on Nov. 12 and two blocks and three steals at Sacred Heart on Dec. 6.
- Moundi is tied for the MAAC lead with Canisius newcomer Tana Kopa. Nine other MAAC players have recorded one this season including Marist's Jason Schofield and Jaden Daughtry.

30-POINT CLUB

- Senior **Dejour Reaves** became the most recent member of Iona's 30-point in a game club, the 49th player in program history to reach it.
- Reaves had his second NCAA 30-point effort, matching his career-best with 30 vs. Indiana State.
- The last five members include: **Greg Gordon** and **Idan Tretout** in 2023-24, **Walter Clayton Jr.** and **Daniss Jenkins** in 2022-23 and **Isaiah Ross** in 2020-21.

2024-25 TEAM CAPTAINS

- Head coach **Tobin Anderson** named graduate **Jalen Barr** and seniors **Dejour Reaves** and **Clarence Rupert** as team captains for the 2024-25 season during the Gaels trip to the Baha Mar Hoops Nassau Championship in November.
- The three veteran student athletes have combined to play more than 260 games in their collegiate careers.

KING OF THE HILL, TOP OF THE LIST

- No team among the 13 NYC Metropolitan Area Division I basketball programs within 30 miles of the center of NY College basketball, Madison Square Garden has won more games than Iona University in the 27 seasons (549; Hofstra #2, 538).
- Over the last decade-plus, Iona's 295 wins and .630 win percentage are also the best in both categories. (Seton Hall, 273 wins; .580 win pct.)
- Since 1995-96, the Maroon & Gold hold the lead in wins (549), 11 more than Hofstra, 37 more than No. 3 Seton Hall and the top win percentage (.592).
- Iona's 12 postseason appearances (eight NCAA, three NIT, one CIT) since 2010-11 are the most during the time frame, **four more** than Seton Hall (six NCAA, two NIT) and **seven more** than St. John's (three NCAA, two NIT).

TOP NEW YORK METRO TEAMS (2010-pres.)\*

Team	2010-pres.		1995-pres.	
	W-L	Pct	W-L	Pct
IONA	295-173	.630	549-379	.592
Seton Hall	273-198	.580	512-415	.552
Hofstra	266-200	.571	538-389	.580
Wagner	243-187	.565	446-419	.516
St. John's	250-217	.535	491-435	.530

\* - All teams with .500 or better record since 2010

BRAND NEW (ROCHELLE)

- Iona's roster features 16 newcomers for the 2024-25 season.
- Tobin Anderson and staff completed their roster with a talented mix of transfers and first-year players.
- The Gaels' five Division I transfers include sophomore **Comeh Emuobor** (UCF), junior **Luke Jungers**, (Omaha), seniors **DeJour Reaves** (Northern Colorado) and **Clarence Rupert** (Southern Illinois/Saint Peter's) and junior **Christian Winborne** (Saint Joseph's).
- Reaves and Rupert are the most accomplished of the five. Reaves was an All-Big Sky performer and conference Sixth Man of the Year in 2023-24. Rupert helped lead Saint Peter's to an Elite Eight appearance as a rookie in 2022.
- The newcomer list includes two impact Division II transfers in senior **Jalen Barr** (Flagler) and junior **James "Biggie" Patterson** (STAC).
- Patterson was originally recruited by Anderson at St. Thomas Aquinas and starred for two seasons across the Hudson River for the Spartans.
- Anderson and his staff brought in two junior college transfers in juniors **Kernan Bundy** (Hutchison CC) and **Yaphet Moundi** (Panola College)

• The Gaels freshman class includes **Jacob Hogarth** (Brooklyn, NY), **Justin Menard** (Higganum, CT), **Adam Njie Jr.** (Bronx, NY) **JoJo Wallace** (Milford, CT).

• Njie is the highest rated freshman guard ever recruited by Iona. Wallace is the son of former Syracuse standout John Wallace.

• The final three spots are filled by junior walk-on **Tyruse Boock** (New York, NY) and freshmen **Connor Horan** (Fairfax, VA) and **Josh Michigan** (Brick, NJ).

WHO'S BACK?

• Nobody.

REAVES, PATTERSON AND RUPERT NAMED PRESEASON ALL-MAAC

• Seniors **Dejour Reaves** and **Clarence Rupert** and junior **James "Biggie" Patterson** were Iona's representatives on the Preseason All-MAAC Teams selected by the league's 13 head coaches.

• Reaves was picked on the first team, Patterson the second team and Rupert on the third.

GAELS PICKED THIRD IN MAAC PRESEASON POLL

• Iona was selected No. 3 in the preseason poll of the league's 13 head coaches.

• The Maroon & Gold has captured a league best 13 regular season championships in 43 MAAC seasons.

2024-25 MAAC PRESEASON COACHES POLL

No.	Team (FPV)	Points
1.	Quinnipiac (11)	166
2.	Marist (1)	144
3.	IONA	139
4.	Fairfield (1)	119
5.	Saint Peter's	118
6.	Merrimack	112
7.	Rider	99
8.	Niagara	66
9.	Siena	54
10.	Manhattan	49
11.	Mount St. Mary's	42
12.	Canisius	38
13.	Sacred Heart	37

CHAIRMEN OF THE BOARDS (PART II)

• Junior **Yaphet Moundi** completed his first Division I double-double with 16 points and 18 rebounds vs. Delaware.

• It has been 10 seasons since an Iona player reached a rebounding total that high. Former MAAC Player of the Year **David Laury** also grabbed 18 at Marist on February 20, 2015. The school record remains 20, held by **Jonathan Duck** in the 1990-91 season. Moundi had nine offensive rebounds.

• It is tied for the seventh highest total in the NCAA this season, as of Tuesday's games.

NJIE NAMED MAAC ROOKIE OF THE WEEK

• Freshman **Adam Njie Jr.** was named MAAC Rookie of the Week on November 11 following his performance in the Gaels opening contests of 2024-25.

• Njie averaged 13.0 points, 2.5 rebounds, 3.5 assists in his first two collegiate games at Princeton and Hofstra.

• Iona earned four MAAC Rookie of the Week and two Player of the Week honors in 2023-24.

ROOKIE DEBUTS

• Freshman **Adam Njie's** 19-point effort at Princeton in his first collegiate game for the Gaels was the second highest effort for an Iona freshman in his debut this century.

• Njie was one point shy of former MAAC Rookie of the Year **Schadrac Casmir's** 20 points in his first contest vs. Cleveland State in 2014.

• **Steve Burr Jr.** holds the third highest effort, with 18 points vs. Lipscomb in 2002.

MID-MAJOR ACCOLADES

• Senior **Dejour Reaves** was named to Bracketeer.org's 2025 Preseason Non-Power Conference All-America watch list.

• Reaves is one of 68 players to appear on the All-America teams or watch list.

• Iona's 2025 opponents on the list include first teamers **Xavian Lee** and **Caden Pierce** of Princeton and watch list members **Josh Piscarelli** (Marist), **Budd Clark** (Merrimack), **Amarri Monroe** (Quinnipiac), and **Paul Otieno** (Quinnipiac).

IN THE BOOKS

• All 14 new Gaels who have appeared in during 2024-25 campaign have scored their first points for the Maroon & Gold. Nine came at Princeton on opening night.

• Seniors **Dejour Reaves** and **Clarence Rupert**, juniors **Luke Jungers**, **James Patterson**, **Yaphet Moundi** and **Kernan Bundy**, sophomore **Comeh Emuobor** and freshmen **Adam Njie** and **Jacob Hogarth** and scored their first collegiate points vs. the Tigers.

• Rookies **JoJo Wallace** and **Justin Menard** got in the scoring column for the first time at Hofstra.

• Graduate **Jalen Barr** made his Iona debut vs. Vermont got in the scoring column vs. Cornell.

• Freshman walk-on **Josh Michigan** scored eight points in his second appearance of the season at Sacred Heart.

• Junior **Christian Winborne** returned from injury and scored four points in his Gael debut at Colgate.

FUN WITH NUMBERS

Tobin Anderson record by month...

Month	Pre-Iona	22-23 (FDU)	23-24	24-25	Total
Nov.	73-31	3-6	2-5	2-6	77-41
Dec.	64-34	5-2	4-2	2-3	70-39
Jan.	120-64	6-2	3-3	0-1	122-67
Feb.	126-61	3-4	4-4		129-64
Mar.	32-17	4-2	3-3		38-22
Total	415-207	21-16	16-17	4-9	435-233

Iona All-Time Win-Loss Records

2,220 Games Played

All-Time (1940-present) - 1,286-934 (.579)  
Home (1948-present) - 599-203 (.747)  
Away (1948-present) - 388-479 (.448)  
Neutral (1948-present) 223-213 (.511)  
Overtime games (1947-present) - 61-54 (.530)  
\*\*Home, Away Neutral not available 1940-47\*\*

Iona MAAC Records (1982-present)

717 Games Played

MAAC All-Time - 448-270 (.624)  
MAAC Home - 253-100 (.717)  
MAAC Away - 186-168 (.525)  
MAAC Neutral - 9-2 (.818)  
MAAC Tournament - 65-28 (.699)

Hynes Athletics Center Records (1974-present)

615 games played

Overall - 454-161 (.738)  
Non-Conference Games - 201-57 (.779)  
MAAC Games - 253-100 (.717)

ALL-TIME MAAC STANDINGS

(CURRENT TEAMS BY OVERALL WINS)

School	2010-pres			ALL-TIME		FIRST SEAS
	W-L	PCT		W-L	PCT	
IONA	171-73	.701		448-270	.624	1981
SIENA	125-126	.498		347-274	.559	1989
Saint Peter's	119-134	.470		341-386	.469	1981
Manhattan	117-136	.462		339-388	.466	1981
Fairfield	115-138	.455		339-388	.466	1981
Niagara	107-143	.428		308-312	.497	1989
Rider	140-112	.556		281-223	.558	1998
Canisius	118-128	.480		269-347	.437	1989
Marist	93-160	.368		207-298	.410	1998
Quinnipiac	107-109	.495		107-109	.495	2013
Mt. St. Mary's	18-24	.429		18-24	.429	2022
Merrimack	3-0	1.000		3-0	1.000	2024
Sacred Heart	1-1	.500		1-1	.500	2024

INDIVIDUAL CAREER TOTALS

NCAA Statistics Only

Player	G	Pts	Reb	Ast	Blk	Stl
Patterson	73	1,294	547	82	14	128
Barr	91	765	627	123	102	127
Reaves	44	682	170	65	5	70
Rupert	104	625	420	92	56	53
Jungers	50	284	110	19	3	16
Winborne	37	213	73	43	2	35
Njie Jr.	14	152	36	42	0	16
Moundi	14	107	89	10	12	20
Emuobor	23	53	40	8	0	5
Menard	11	53	6	22	2	5
Bundy	11	46	42	5	2	7
Wallace	6	18	7	0	0	0
Hogarth	11	14	15	3	2	4
Michigan	2	8	5	1	0	0
Boock	0	0	0	0	0	0



DOUBLE DIGIT DYNAMICS				
Games with:	24-25	23-24	Tot	Rec
at least 10 points				
Reaves	13	21	34	17-17
Njie Jr.	7	-	7	2-5
Patterson	5	30	58	46-12
Moundi	5	-	5	1-4
Rupert	2	11	21	13-8
Barr	1	9	37	30-7
Jungers	1	1	10	4-6
Winborne	1	0	7	2-5
Menard	1	-	1	1-0
Emuobor	1	0	1	0-1
at least 20 points				
Reaves	4	8	12	6-6
Rupert	1	0	1	0-1
Njie Jr.	1	-	1	0-1
Patterson	0	25	32	24-8
Barr	0	1	2	2-0
at least 30 points				
Reaves	1	1	2	0-2
Patterson	0	6	6	4-2
at least 10 rebounds				
Patterson	3	13	18	13-5
Rupert	1	7	8	2-6
Moundi	1	-	1	0-1
Barr	0	5	21	15-6
at least 10 assists				
None				
Double-Doubles				
Patterson	1	13	16	13-3
Moundi	1	-	1	0-1
Barr	0	0	10	
Rupert	0	3	3	1-2
Leading Scorer (including ties)				
Reaves	10	10	20	8-12
Patterson	2	23	37	28-9
Njie Jr.	2	-	2	0-2
Rupert	1	1	4	1-3
Moundi	1	-	1	0-1
Barr	0	3	4	3-1
Jungers	0	0	3	2-1
Leading Rebounder (including ties)				
Moundi	6	-	6	1-5
Patterson	4	19	40	30-10
Reaves	2	0	2	1-1
Rupert	1	15	23	12-11
Emuobor	1	0	1	0-1
Bundy	1	-	1	1-0
Barr	0	14	45	34-11
Jungers	0	0	2	1-1
Leading Assists (including ties)				
Njie Jr.	8	-	8	1-7
Rupert	3	1	5	4-1
Menard	3	-	3	1-2
Reaves	2	2	4	2-2
Patterson	1	3	6	2-4
Barr	1	1	3	2-1
Winborne	0	0	3	2-1
Jungers	0	0	1	0-1

REGULAR SEASON CHAMPIONS			
• Iona has earned 13 MAAC regular season championship, a league record total.			
• Iona has earned six regular season titles in the last 13 seasons.			
• The Gaels regular season titles have come in 1982-83, 1983-84, 1984-85, 1995-96, 1996-97, 1997-98, 2000-01, 2011-12, 2013-14, 2014-15, 2018-19, 2021-22, 2022-23.			
TOTAL MAAC REG. SEASON CHAMPIONSHIPS*			
IONA	13	Saint Peter's	3
Siena	9	Canisius	2
Manhattan	6	Marist	2
Niagara	4	Quinnipiac	1
Rider	4	Mt. St. Mary's	0
Fairfield	3		
*-current members			
20/20 VISION			
• Iona has posted 24 20+ win season in the 79-year history of the program.			
• The Gaels have 11 such campaigns since 2009-10, spanning the last 15 seasons.			
• Iona won 25+ games, the seventh and eighth time in history and fifth in the last 12 seasons - in 2021-22 and 2022-23.			
IONA'S 20+ WIN SEASONS			
1949-50 (21), 1978-79 (23), 1979-80 (29), 1981-82 (24), 1982-83 (22), 1983-84 (23), 1984-85 (26), 1995-96 (21), 1996-97 (22), 1997-98 (27), 1999-00 (20), 2000-01 (22), 2005-06 (23), 2009-10 (21), 2010-11 (25), 2011-12 (25), 2012-13 (20), 2013-14 (22), 2014-15 (26), 2015-16 (22), 2016-17 (22), 2017-18 (20), 2021-22 (25), 2022-23 (27).			
TOBIN ANDERSON YEAR 2			
• <b>Tobin Anderson</b> is in his second season as head coach of the Iona program in 2024-25.			
• Anderson served as head coach at FDU where he led the No. 16 seeded Knights to the NCAA Tournament's second round after a stunning upset over No. 1 Purdue. His FDU squad finished 21-16 overall, earning the NEC's automatic bid.			
• He led the Knights to two NCAA Tournament wins, over Texas Southern and the Boilermakers.			
• The year before Anderson's arrival, the Knights posted a 4-22 record.			
• Anderson had a highly successful coaching career at St. Thomas Aquinas, located less than 25 miles from Iona's New Rochelle Campus.			
• A perennial Top 25 program in Division II, STAC won 209 games in nine seasons under Anderson, with five ECC regular season and six tournament titles.			
• STAC reached the NCAA Division II tournament in each of his final seven seasons with an Elite 8 appearance in 2017 and Sweet 16 appearances in 2019, 2021 and 2022.			
• He was a four-time ECC Coach of the Year (2015, 2016, 2021, 2022) and six-time Metropolitan Basketball Writers Association Division II Coach of the Year (2015, 2016, 2017, 2021, 2022, 2023).			
• Prior to STAC, Anderson served as an assistant at Iona's MAAC-rival Siena for two seasons.			

• Before his Siena, he was an established Division III head coach at Hamilton and Clarkson in upstate New York.				
• Anderson graduated from Wesleyan in 1995 where he was a four-year starter, two-year captain, and is one of the top 10 leading scorers in school history.				
IONA IN SEASON OPENERS				
• The Gaels are 52-26 record in their first game of the season since 1945.				
• Iona opened the season on the road for second straight year.				
• The Maroon & Gold is just 16-22 in season openers away from home and have lost 22 straight since the 2006-07 campaign.				
HYNES DOMINANCE				
• Iona had a 21-game Hynes Center winning streak snapped vs. Rider on Jan. 15, 2023.				
• The 21-game streak tied the second longest home winning streak in program history, behind 2014-16 (26) and matching 1979-80 and 1951-53.				
• The Gaels are <b>35-11 (.761)</b> in the last 3+ seasons.				
• Iona is <b>136-38 (.782)</b> since 2009.				
• The Maroon & Gold are <b>22-8 (.733)</b> over the last 10+ seasons in non-conference home games.				
LET IT RAIN				
• After <b>14 games</b> , Iona has made a three-pointer in <b>527</b> straight and <b>972</b> out of its last <b>974</b> games.				
• In 2019-20, the Gaels eclipsed their previous program record of 386 straight from Jan. 5, 1994 - Dec. 16, 2006.				
• The Gaels have failed to hit a three-pointer in just 18 of their <b>1,200</b> games played since the line was adopted for the 1986-87 season.				
GOING DEEP				
• Iona has posted 10 or more 3FG in <b>12</b> of its <b>45</b> games under head coach Tobin Anderson, posting a 9-3 record.				
• Hitting the mark in <b>36.4%</b> of its games in 2023-24 was the highest percentage since 2018-19 under former head coach Tim Cluess (42.4%).				
• Since 2007, the highest single-season rate was 60.6%, or 22-of-33 games in 2013-14.				
• Among the Gaels last five head coaches, Anderson's rate ranks is third highest behind Cluess (41.7%) and Tra Arnold (31.0%) and ahead of Rick Pitino (19.8%) and Kevin Willard (11.7%).				
10+ 3FG MADE IN A GAME				
Coach	10+	GP	PCT	W-L
Cluess	128	307	41.7%	101-27
Pitino	17	86	19.8%	13-4
<b>ANDERSON</b>	<b>12</b>	<b>46</b>	<b>26.1%</b>	<b>9-3</b>
Willard	11	94	11.7%	6-5
Arnold	9	29	31.0%	4-5

TALE OF THE TAPE				
MAAC Rnk	Iona		Siena	MAAC Rnk
	4-10 / 1-2	Record / MAAC	7-7 / 2-1	
	3-7 (L2)	Last 10 Games (Streak)	3-7 (W2)	
	308/309/280	RPI*/NET*/KenPom	199/239/267	
10th	66.5	Scoring Offense	70.1	6th
8th	73.1	Scoring Defense	72.5	6th
11th	-6.6	Scoring Margin	-2.4	7th
13th	.388	FG%	.424	6th
11th	.298	3-pt FG%	.334	7th
12th	.663	FT%	.720	8th
11th	.477	Opponent FG%	.460	10th
13th	.377	Opponent 3-pt FG%	.373	12th
5th-2nd	37.1-32.7	Rebounding	32.2-32.8	10th-3rd
1st	+4.4	Rebound Margin	-0.6	9th
11th	11.3	Assists/game	11.4	10th
12th	16.2	Turnovers/game	12.7	9th
1st	10.0	Steals/game	6.4	8th
10th	2.6	Blocks/game	4.7	1st
13th	0.70	Assist/Turnover Ratio	0.92	10th
13th	6.0	3FG Made	7.7	6th
326th	98.1	Adj. Off. Efficiency^	100.3	287th
203th	107.6	Adj. Def. Efficiency^	108.7	222nd
98th	70.3	Tempo^	65.5	318th
^ - from KenPom.com (rank in nation)				
* - from WarrenNolan.com (as of 1/4/25)				

MAAC DOMINANCE

- Iona University is one of 10 schools in NCAA Division I to have an all-time winning record against every opponent in its league.
- One team in just under a third of the 31 conferences holds stake to the claim:  
Amer. East - Vermont    ACC - UNC  
Big 12 - Kansas    Big Sky - Weber St.  
Big West - LBSU    Ivy - Penn  
MAAC - Iona    MEAC - Norfolk St.  
SEC - Kentucky    WCC - Gonzaga

JIMMY V TO THE RAFTERS

- Iona Athletics celebrated of recent Naismith Basketball Hall of Fame Inductee **Jim Valvano** with a recognition ceremony on Sunday, January 7, 2024.
- Valvano served as head coach of the men's basketball program from 1975-1980, as Director of Athletics from 1977-1980, and was inducted into the Iona University Arrigoni Hall of Fame in 1994.
- Valvano led the Gaels to a 95-46 (.674) record in five seasons remains top-five all-time in program history in wins and win percentage.
- Valvano taught Iona to "Dare to Dream" while recruiting some of the Maroon & Gold's finest talent ever and the results showed.
- Iona's 1979-80 team finished 29-5, setting a program record for wins that stands to this day.
- The Gaels were ECAC Champions and defeated eventual national champion Louisville, 77-60, in front of sold-out Madison Square Garden in February 1980, while advancing to the second round of the NCAA Tournament before falling to Georgetown.

RICHIE GUERIN'S #14 HANGS IN THE RAFTERS

- Iona honored the legacy of **Richie Guerin '54** by retiring his number 14 on Jan. 31, 2014 the first ever in school history.
- Guerin is an Iona University Goal Club (1983), Marine Corps Sports (2004), and Naismith Memorial Basketball Hall of Fame (2013) inductee who starred for the Maroon & Gold from 1951-1954.
- He rewrote the basketball record books at Iona, scoring 1,375 points and graduated as the leading scorer in school history.
- A two-time All-Metropolitan selection with the Gaels, he scored a then school-record 40 points against John Carroll in 1954 and was the first Gael to score 40 or more points in a game.
- Following his playing days at Iona, Guerin played with the National Basketball Association's New York Knicks from 1956-1963 and was a player-coach of the St. Louis/Atlanta Hawks franchise for nine years.
- In 13 years as a professional player, Guerin accumulated 14,676 points (17.3 per game), 4,278 rebounds (5.1 per game), and 4,211 assists (5.0 per game) over 848 games.

GAEL GREATS

- In addition to Naismith Hall of Famers **Richie Guerin '54** and **Jim Valvano** here are additional significant names in Iona basketball history:
- Jeff Ruland '91** - All-American during his time at Iona and, two-time NBA All-Star with the Washington Bullets, Philadelphia 76ers and Detroit Pistons. Following his career, returned to Iona and served as head coach from 1998-2007 where he won three MAAC Championships.



MAAC OVERALL LEADERBOARD  
(as of 1/4/25)

TEAM RANKINGS

Scoring Offense	10th	66.5
Scoring Defense	8th	73.1
Scoring Margin	11th	-6.6
Free Throw Pct	12th	.663
Field Goal Percentages	13th	.388
Field Goal Pct Defense	11th	.477
3-Point Fg Pct	11th	.298
3-Point Fg Pct Defense	13th	.377
Rebounding Offense	5th	37.1
Rebounding Defense	2nd	32.7
<b>REBOUNDING MARGIN</b>	<b>1ST</b>	<b>+4.4</b>
Blocked Shots	10th	2.6
Assists	11th	11.3
<b>STEALS</b>	<b>1ST</b>	<b>10.0</b>
Turnover Margin	4th	+0.9
Assist/Turnover Ratio	13th	0.70
<b>OFFENSIVE REBOUNDS</b>	<b>1ST</b>	<b>16.4</b>
Defensive Rebounds	12th	20.8
3-Point Fg Made	13th	6.0
Turnovers	12th	16.2
<b>TURNOVERS FORCED</b>	<b>1ST</b>	<b>16.5</b>

INDIVIDUAL RANKINGS

<b>Justin Menard</b>		
3-Point FG Pct	23rd	.355
<b>Yaphet Moundi</b>		
Rebounding	9th	6.4
Steals	12th	1.4
Blocked Shots	13th	.9
<b>Adam Njie Jr.</b>		
Scoring	25th	10.9
Assists	10th	3.0
Steals	24th	1.1
A/T Ratio	10th	1.0
Minutes Played	22nd	30.1
<b>James Patterson</b>		
Rebounding	15th	6.1
Free Throw Pct	19th	.744
Steals	4th	1.9
<b>Dejour Reaves</b>		
Scoring	4th	16.9
Rebounding	25th	4.7
Free Throw Pct	3rd	.868
Steals	2nd	2.3
3-Point FG Pct	25th	.351
3-Point FG Made	13th	1.9
Minutes Played	5th	34.2





## MAAC CONFERENCE-ONLY LEADERBOARD

(as of 1/4/25)

## TEAM RANKINGS

Scoring Offense	11th	65.3
Scoring Defense	7th	72.0
Scoring Margin	10th	-6.7
Free Throw Pct	8th	.720
Field Goal Percentages	11th	.371
Field Goal Pct Defense	8th	.455
3-Point Fg Pct	8th	.308
3-Point Fg Pct Defense	9th	.349
Rebounding Offense	4th	37.0
Rebounding Defense	8th	34.0
Rebounding Margin	6th	+3.0
Blocked Shots	9th	3.0
Assists	9th	13.7
Steals	2nd	9.7
Turnover Margin	6th	+0.3
Assist/Turnover Ratio	12th	0.76
<b>OFFENSIVE REBOUNDS</b>	<b>1ST</b>	<b>16.0</b>
Defensive Rebounds	12th	21.0
3-Point Fg Made	11th	5.3
Turnovers	12th	16.2
<b>TURNOVERS FORCED</b>	<b>1ST</b>	<b>16.5</b>

## INDIVIDUAL RANKINGS

<b>Jalen Barr</b>		
Blocked Shots	22nd	.7
<b>Justin Menard</b>		
Assists	11th	3.7
3-Point FG Pct	14th	.500
A/T Ratio	2nd	3.7
<b>Yaphet Moundi</b>		
Rebounding	24th	5.3
Steals	10th	1.7
Blocked Shots	15th	1.0
<b>Adam Njie Jr.</b>		
Steals	21st	1.3
<b>James Patterson</b>		
Rebounding	17th	6.0
Free Throw Pct	21st	.833
Steals	3rd	2.3
<b>Dejour Reaves</b>		
Scoring	5th	17.7
Free Throw Pct	9th	.895
Steals	22nd	1.3
3-Point FG Pct	17th	.462
3-Point FG Made	13th	2.0
Minutes Played	20th	32.3
<b>Clarence Rupert</b>		
Assists	18th	3.0
Blocked Shots	21st	.7
A/T Ratio	7th	3.0

• **Tim Cluess** - head coach from 2010-2020. At the helm during one the Gaels' most successful decades in program history. Cluess won 199 games in nine seasons on the sideline including six NCAA appearances, five MAAC tournament championships, and four MAAC regular season titles. He is the all-time MAAC leader in MAAC tournament victories.

• **Pat Kennedy** - head coach from 1980-86. Went on to coach at Florida State, DePaul, Montana, and Towson following a highly successful tenure in New Rochelle.

• **Warren Isaac '65** - Iona's only 50-point scorer, Isaac played six seasons in Europe following his tenure at Iona. A New York City school legend, Isaac started for Power Memorial paving the way for NBA Hall of Famer Kareem Abdul-Jabbar a 1965 graduate of the high school.

• **Tim Welsh** - head coach from 1995-98 who went on to coach in the Big East with Providence for 10 seasons. Currently an ESPN college basketball analyst. Holds the highest career winning percentage ever at Iona.

• **Kevin Willard** - Iona coach from 2007-10, now head coach at Big 10's Maryland. Helped turn around a program which won two games in the season prior to his arrival to 20 wins in his final season in Maroon & Gold.

• **Steve Burt '84 & Steve Burt '06** - All-time NCAA father/son scoring leaders, both netting over 2,000 career points. Burt, the father, had a four-season NBA career and most notably appeared off the bench for the Phoenix Suns in the 1992 NBA Playoffs. He was inducted into the prestigious NYC Basketball Hall of Fame this past fall. Burt, the son, continues to play professionally in Europe.

• **Sean Green '91** - Played 84 NBA games over three seasons for the Indiana Pacers, Philadelphia 76ers and Utah Jazz from 1991-94. Currently a high school basketball coach in Southern California.

• **Scott Machado '12** - The last Gael to appear in an NBA game. Machado played in regular season NBA contests in 2012-13 with the Houston Rockets and postseason with the Golden State Warriors. Played the majority 2018-19 season in the NBA G-League for the South Bay Lakers and played four games with the Los Angeles Lakers. The MAAC & Iona's all-time assist leader. He currently plays professionally in Australia.

• **Bob Santini '53** - Iona's first NBA player, appeared in four games with the New York Knicks in 1955-56.

## NOTABLE ALUMNI (ATHLETICS/POP CULTURE)

• **Brendan Malone '62** - longtime NBA assistant coach, last with the Detroit Pistons from 2014-16. Coach Malone passed away in 2023 at age 88.

• **Don McLean** - Singer-songwriter noted most famous for his 1971 single "American Pie".

• **Dennis Leonard** - Kansas City Royals Hall of Famer and 12-year MLB veteran who won 20 games on three occasions from 1977-80. He was inducted in May 2015 into the New York Baseball Hall of Fame.

• **Kyle Flood '93** - Former head football coach at Rutgers, current offensive coordinator and offensive line coach at Texas.

• **Maggie Timoney '89** - The Iona women's basketball Hall of Famer recently \_became the first female CEO of Heineken USA.

• **Jason Motte** - Major League Baseball relief pitcher recorded the final out of the 2011 World Series with the world champion St. Louis Cardinals. Has also appeared in Major League games with the Chicago Cubs, Colorado Rockies and Atlanta Braves.

• **Leonard Korir '12** - a two time NCAA track and field champion while at Iona, Korir represented Team USA in the 2016 Rio Olympic Games in the 10,000-meters and 2024 Paris Games in the Marathon.

• **Ignacio Maganto** - was selected by the LA Galaxy with the 21st pick in the first round of the 2015 MLS SuperDraft, the first Major League Soccer draft pick in Iona history. Maganto scored his first MLS goal with the Galaxy in the spring of 2015.

• **Mariano Rivera III '15** - Earned his degree in May 2015 and was selected in the fourth round by the Washington Nationals.

• **Emma Hayes** - Iona's women's soccer coach from 2003-2005, Hayes was named the 10th full-time United States Women's Soccer National Team head coach in November 2023 and won Gold in the 2024 Paris Olympic Games.

• **Juana Camilion** - Two-time MAAC Defensive Player of the Year and 2023 MAAC Player of the Year, Camilion represented Spain the 3x3 women's basketball at the 2024 Paris Olympics, earning a silver medal.

## MAROON &amp; GOLD ON FACEBOOK, TWITTER &amp; INSTAGRAM

Follow Iona Athletics on your favorite social media sites at [@IonaGaels](#) and receive immediate updates on the Gaels. The men's basketball program can be found at [@IonaGaelsMBB](#). A list of student-athletes and coaches on social media can be found on the roster page in the game notes package.



# IONA UNIVERSITY NOTES OF INTEREST

- Founded in 1940, Iona is inspired by the legacy of Blessed Edmund Rice and the Christian Brothers, embodying opportunity, justice and the liberating power of education.
- Building on its proud legacy, Iona officially became a University on July 1, 2022, turning the page to the next chapter ahead.
- With a total enrollment of nearly 4,000 students and an alumni base of over 50,000 around the world, Iona is a diverse community of learners and scholars.
- Iona University is a small Catholic liberal arts school that has emerged as an anomaly in higher education, with new-student enrollment spiking over 40 percent since 2019.
- Iona students can expect small class sizes, engaged professors and a wide range of undergraduate and graduate programs within the School of Arts & Science, LaPenta School of Business, NewYork-Presbyterian Iona School of Health Sciences and Hynes Institute for Entrepreneurship & Innovation.
- Iona now has two campuses in Westchester County, N.Y., just north of New York City. Iona's beautiful 45-acre campus in New Rochelle, N.Y., and new 28-acre campus in Bronxville, N.Y., are both just 30 minutes via Metro-North train to Midtown Manhattan.
- With the support of a \$20 million gift from NewYork-Presbyterian, Iona has established the NewYork-Presbyterian Iona School of Health Sciences on its new Bronxville campus, developing a premier new school in collaboration with one of the nation's top hospitals.
- The flagship building of Iona's new Bronxville campus has been named the Kelly Center for Health Sciences thanks to benefactors Al and Peggy Kelly. Both are double alumni and longtime Iona basketball fans; Al Kelly is formerly the CEO of Visa.
- Iona also continues to beautify its New Rochelle campus, where it opened a vibrant new green space called the "Murphy Green" in the heart of campus.

- In May 2024, Iona opened a new campus in County Mayo, Ireland. Located within the historic Westport House Estate along the Atlantic coast, Iona looks forward to returning Summer 2025.
- It pays to go to Iona: 94 percent of Iona graduates are employed full-time or enrolled in graduate school within six months of graduation. Iona is also in the top 5 percent nationwide for its long-term return on investment, according to Georgetown University's Center on Education and the Workforce.
- Iona has also achieved national recognition. Most recently for 2025, Iona has been recognized by The Princeton Review, The Wall Street Journal, Forbes and others as one of the nation's best colleges. Additionally, U.S. News & World Report recognized Iona as one of top for social mobility in the country.
- Iona has added three new Division I Varsity programs in the last two years – men's lacrosse, women's acrobatics & tumbling and women's golf.
- Iona also continues to expand its Club Sports program, which is geared toward those with an interest in organized sports outside of Iona's rigorous Division I Athletics program, including a highly popular esports club team that was featured on Yahoo's In the Know.
- Tradition: Iona's world-renowned Pipe Band performs at major campus events, and even leads the University's march up Fifth Avenue in the New York City St. Patrick's Day parade.
- In 2023, Iona hired head coach Tobin Anderson after his historic win leading #16 FDU to beat #1 Purdue; he immediately became a beloved figure on campus inspiring the community on the court and off.
- Members of the Iona community are known as Gaels, who are people with Irish-Gaelic ancestry.
- Notable Iona alumni include Al Kelly Jr., retired CEO of Visa Inc.; Margaret C. Timoney, CEO of HEINEKEN USA; and musician Don McLean, most famous for his song "American Pie."



## PRESIDENT SEAMUS CAREY, Ph.D.

- Seamus Carey, Ph.D., serves as the ninth president of Iona University.
- A Bronx native and first-generation college student, Carey began his Iona presidency in July 2019.
- Propelling the University on a path of innovation, President Carey has since overseen the school's growth and expansion to include the acquisition of a new second campus in Bronxville, the launch of the NewYork-Presbyterian Iona School of Health Sciences and new programs inside and outside the classroom.
- President Carey also successfully led the transition to become Iona University, reflecting both the strength and diversity of its academic programs.
- New student enrollment is up over 40% under President Carey's leadership and the University welcomed its largest incoming class in over 20 years this fall.



## WHAT IS A GAEL?

- The symbol of Iona University's athletic teams is the popular Gael. A Gael is anyone of Irish-Gaelic ancestry, consistent with the Irish tradition of Iona.
- The University was founded in 1940 by the Congregation of Christian Brothers, commonly known as the Irish Christian Brothers.
- The Gael, which is depicted as a spunky character, provides Iona with a nickname consistent with the school motto, certa bonum certamen ("fight the good fight") and personifies strength.



**IONA**  
UNIVERSITY



# Tobin ANDERSON

## Head Coach

### Wesleyan '95 - Second Season

Tobin Anderson is in his second season as head coach of the Iona University men's basketball program. He was appointed to the position on March 21, 2023. Anderson came to New Rochelle after serving as head coach at FDU where he led the No. 16 seeded Knights to the NCAA Tournament's second round after a stunning upset over No. 1 Purdue.

Anderson led the 2022-23 FDU squad to a 21-16 overall record and 10-6 in Northeast Conference play. The Knights earned the NEC's automatic bid and earned two wins in this year's NCAA Tournament, a First Four win over Texas Southern and the first-round win over the Boilermakers. It was just the second-ever win for a No. 16 seed over a No. 1 seed in tournament history. The year before Anderson's arrival, the Knights posted a 4-22 record.

Prior to FDU, Anderson had a highly successful coaching career at St. Thomas Aquinas, located less than 25 miles from Iona's New Rochelle Campus. In nine seasons, he turned STAC into a perennial Top 25 program in Division II after inheriting a team that won just five games prior to his hire. In total he led the Spartans to a 209-62 (.771) overall mark, earning five East Coast Conference regular season and six tournament titles. Anderson's STAC program reached the NCAA Division II tournament in each of his final seven seasons with an Elite 8 appearance in 2017 and Sweet 16 appearances in 2019, 2021 and 2022. A highlight of Anderson's first NCAA tournament season in 2015-16 was a 90-58, exhibition win over St. John's to open the campaign on November 4, 2015. Under Anderson, the Spartans posted a 128-30 (.810) mark in regular season ECC play. He was a four-time ECC Coach of the Year (2015, 2016, 2021, 2022) and five-time Metropolitan Basketball Writers Association

Division II Coach of the Year (2015, 2016, 2017, 2021, 2022).

Anderson got his first taste of Division I coaching, serving as an assistant at Iona's MAAC-rival Siena for two seasons from 2011-2013. Before his time at Siena, Anderson was an established head coach at the Division III level at Hamilton College and Clarkson University in upstate New York.

While at Hamilton, Anderson posted a 118-63 (.652) record in seven seasons. The Continentals reached the league tournament five times including a tournament championship and a trip to the NCAA D-III tournament. He guided his team to the second round of the NCAA tournament in 2006 and earned three regular season titles.

Anderson earned his first head coaching position at Clarkson University in Potsdam, NY. In his five years with the Golden Knights, he broke the school record for wins, with a 19-10 season in 2001-02. The team advanced to the ECAC regional championship game and was the third-most improved Division III men's basketball team from the previous season. Anderson's first team finished the 1999-00 season with a 14-12 record, the program's first winning season in 25 years and its first-ever post season bid.

To begin his coaching career, Anderson spent three years as an assistant coach; one year at Clarkson in 1996-97 and two years at Le Moyne College, from 1997-1999.

Anderson graduated from Wesleyan University in 1995 with a bachelor's degree in American Studies. He was a four-year starter, two-year captain, and is one of the top 10 leading scorers in school history. Anderson earned his master's in Athletic Administration from Florida State University in 1996. He is originally a native of Truro, Iowa. He and his wife Jodi have two children, Bryce and Alexa.

#### THE ANDERSON FILE

Year at Iona:	Second Season
Birth Date:	December 1, 1971
Age:	52
Hometown:	Truro, Iowa
Wife:	Jodi
Children:	Bryce and Alexa
High School:	Interstate 35 High School Truro, Iowa
College:	BA, Wesleyan University, 1995 MA, Florida State University, 1996

#### BASKETBALL COACHING EXPERIENCE

1996-97	Assistant Coach	Clarkson
1997-99	Assistant Coach	Le Moyne
1999-04	Head Coach	Clarkson
2004-11	Head Coach	Hamilton
2011-13	Assistant Coach	Siena
2013-22	Head Coach	St. Thomas Aquinas
2022-23	Head Coach	Fairleigh Dickinson
2023-Pres.	Head Coach	Iona University

#### AWARDS/ACCOLADES

2015	MBWA D-II Coach of the Year
2015	ECC Coach of the Year
2016	MBWA D-II Coach of the Year
2016	ECC Coach of the Year
2017	MBWA D-II Coach of the Year
2021	MBWA D-II Coach of the Year
2021	ECC Coach of the Year
2022	MBWA D-II Coach of the Year
2022	ECC Coach of the Year
2023	MBWA D-I Coach of the Year

#### TOBIN ANDERSON HEAD COACHING RECORD

Year	School	Conference	Overall	Conf. (Pl.)	Postseason
1999-00	Clarkson	Liberty	14-12	6-6	
2000-01	Clarkson	Liberty	7-18	3-11	
2001-02	Clarkson	Liberty	19-10	9-5	
2002-03	Clarkson	Liberty	11-14	6-8	
2003-04	Clarkson	Liberty	16-12	9-5	
2004-05	Hamilton	Liberty	15-11	-	
2005-06	Hamilton	Liberty	23-5	12-2 (1st)	NCAA Second Round
2006-07	Hamilton	Liberty	19-7	11-3 (1st)	
2007-08	Hamilton	Liberty	17-9	9-5	
2008-09	Hamilton	Liberty	18-7	12-2 (1st)	
2009-10	Hamilton	Liberty	10-14	6-8	
2010-11	Hamilton	Liberty	16-10	9-5	
2013-14	St. Thomas Aquinas	East Coast	15-14	9-11 (5th)	
2014-15	St. Thomas Aquinas	East Coast	21-11	17-3 (1st)	
2015-16	St. Thomas Aquinas	East Coast	27-5	18-2 (1st)	NCAA Second Round
2016-17	St. Thomas Aquinas	East Coast	28-6	15-3 (1st)	NCAA Elite Eight
2017-18	St. Thomas Aquinas	East Coast	26-7	15-3 (2nd)	NCAA First Round
2018-19	St. Thomas Aquinas	East Coast	25-7	15-3 (2nd)	NCAA Sweet 16
2019-20	St. Thomas Aquinas	East Coast	25-5	13-3 (2nd)	NCAA Tournament
2020-21	St. Thomas Aquinas	East Coast	14-2	9-1 (1st)	NCAA Sweet 16
2021-22	St. Thomas Aquinas	East Coast	28-5	17-1 (1st)	NCAA Sweet 16
2022-23	Fairleigh Dickinson	Northeast	21-16	10-6 (2nd)	NCAA Second Round
2023-24	Iona	MAAC	16-17	10-10	
2024-25	Iona	MAAC	4-10	1-2	
Clarkson (5 seas.)			67-66 (.504)	33-35 (.485)	
Hamilton (7 seas.)			118-63 (.652)	59-25 (.702)	
STAC (9 seas.)			209-62 (.771)	128-30 (.810)	
FDU (1 seas.)			21-16 (.568)	10-6 (.625)	
Iona (2 seas.)			20-27 (.426)	11-12 (.478)	
NCAA (24th seas.)			435-234 (.650)	241-108 (.691)	



IONA SEASON/CAREER STATISTICS

Summary

Player	Season Statistics										Career Statistics									
	GP-GS	MIN/G	FG%	3FG%	FT%	R/G	A/G	STL	BLK	PTS/G	GP-GS	MIN/G	FG%	3FG%	FT%	R/G	A/G	STL	BLK	PTS/G
BARR, Jalen	10-6	16.7	.304	.000	.571	2.6	0.7	8	7	2.2	91-78	25.5	.454	.226	.562	6.9	1.4	127	102	8.4
BUNDY, Kernan	11-2	17.3	.438	.462	1.000	3.8	0.5	7	2	4.2	11-2	17.3	.438	.462	1.000	3.8	0.5	7	2	4.2
EMUOBOR, Comeh	13-2	12.2	.295	.100	.467	2.4	0.5	4	0	2.6	23-2	9.4	.313	.188	.526	1.7	0.3	5	0	2.3
HOGARTH, Jacob	11-1	9.6	.353	.000	.500	1.4	0.3	4	2	1.3	11-1	9.6	.353	.000	.500	1.4	0.3	4	2	1.3
JUNGERS, Luke	11-3	11.0	.357	.346	.250	0.7	0.4	7	1	2.7	50-5	15.3	.363	.374	.754	2.2	0.4	16	3	5.7
MENARD, Justin	11-0	18.6	.340	.355	.889	0.5	2.0	5	2	4.8	11-0	18.6	.340	.355	.889	0.5	2.0	5	2	4.8
MICHIGAN, Josh	2-0	13.0	1.000	.000	.000	2.5	0.5	0	0	4.0	2-0	13.0	1.000	.000	.000	2.5	0.5	0	0	4.0
MOUNDI, Yaphet	14-9	20.1	.500	.000	.475	6.4	0.7	20	12	7.6	14-9	20.1	.500	.000	.475	6.4	0.7	20	12	7.6
NJIE JR., Adam	14-12	30.0	.366	.277	.618	2.6	3.0	16	0	10.9	14-12	30.0	.366	.277	.618	2.6	3.0	16	0	10.9
PATTERSON, James	12-9	23.3	.339	.250	.744	6.1	0.8	23	3	10.0	73-67	25.0	.419	.335	.777	7.5	1.1	128	14	17.7
REAVES, Dejour	14-14	34.2	.423	.351	.868	4.7	1.6	32	1	16.9	44-25	30.8	.452	.369	.841	3.9	1.5	70	5	15.5
RUPERT, Clarence	10-9	23.3	.462	.286	.594	4.6	1.9	7	6	7.1	104-69	17.3	.549	.250	.516	4.0	0.9	53	56	6.0
WALLACE, Jojo	6-0	10.4	.286	.200	.000	1.2	0.0	0	0	3.0	6-0	10.4	.286	.200	.000	1.2	0.0	0	0	3.0
WINBORNE, Christian	3-3	24.4	.316	.167	.875	2.3	1.7	7	0	6.7	37-6	21.5	.320	.177	.680	2.0	1.2	35	2	5.8

Scoring

Player	Season Statistics								Career Statistics							
	FG-FGA	FG%	3FG-3FGA	3FG%	FT-FTA	FT%	PTS	PTS/G	FG-FGA	FG%	3FG-3FGA	3FG%	FT-FTA	FT%	PTS	PTS/G
BARR, Jalen	7-23	.304	0-3	.000	8-14	.571	22	2.2	279-615	.454	21-93	.226	186-331	.562	765	8.4
BUNDY, Kernan	14-32	.438	6-13	.462	12-12	1.000	46	4.2	14-32	.438	6-13	.462	12-12	1.000	46	4.2
EMUOBOR, Comeh	13-44	.295	1-10	.100	7-15	.467	34	2.6	20-64	.313	3-16	.188	10-19	.526	53	2.3
HOGARTH, Jacob	6-17	.353	0-4	.000	2-4	.500	14	1.3	6-17	.353	0-4	.000	2-4	.500	14	1.3
JUNGERS, Luke	10-28	.357	9-26	.346	1-4	.250	30	2.7	90-248	.363	61-163	.374	43-57	.754	284	5.7
MENARD, Justin	17-50	.340	11-31	.355	8-9	.889	53	4.8	17-50	.340	11-31	.355	8-9	.889	53	4.8
MICHIGAN, Josh	4-4	1.000	0-0	.000	0-0	.000	8	4.0	4-4	1.000	0-0	.000	0-0	.000	8	4.0
MOUNDI, Yaphet	39-78	.500	0-0	.000	29-61	.475	107	7.6	39-78	.500	0-0	.000	29-61	.475	107	7.6
NJIE JR., Adam	59-161	.366	13-47	.277	21-34	.618	152	10.9	59-161	.366	13-47	.277	21-34	.618	152	10.9
PATTERSON, James	40-118	.339	11-44	.250	29-39	.744	120	10.0	425-1015	.419	89-266	.335	356-458	.777	1295	17.7
REAVES, Dejour	82-194	.423	26-74	.351	46-53	.868	236	16.9	247-547	.452	72-195	.369	116-138	.841	682	15.5
RUPERT, Clarence	24-52	.462	4-14	.286	19-32	.594	71	7.1	259-472	.549	13-52	.250	94-182	.516	625	6.0
WALLACE, Jojo	8-28	.286	2-10	.200	0-0	.000	18	3.0	8-28	.286	2-10	.200	0-0	.000	18	3.0
WINBORNE, Christian	6-19	.316	1-6	.167	7-8	.875	20	6.7	65-203	.320	17-96	.177	66-97	.680	213	5.8

Totals

Player	Season Statistics								Career Statistics							
	O-REB	D-REB	TOTAL	PF	FO	A	TO	A/TO	O-REB	D-REB	TOTAL	PF	FO	A	TO	A/TO
BARR, Jalen	8	18	26	33	2	7	9	0.8	199	428	627	289	9	123	167	0.7
BUNDY, Kernan	24	18	42	24	0	5	10	0.5	24	18	42	24	0	5	10	0.5
EMUOBOR, Comeh	17	14	31	10	0	7	17	0.4	18	22	40	16	0	8	18	0.4
HOGARTH, Jacob	6	9	15	16	0	3	7	0.4	6	9	15	16	0	3	7	0.4
JUNGERS, Luke	1	7	8	16	0	4	10	0.4	14	96	110	91	2	19	37	0.5
MENARD, Justin	1	5	6	13	0	22	11	2.0	1	5	6	13	0	22	11	2.0
MICHIGAN, Josh	3	2	5	6	0	1	0	0.0	3	2	5	6	0	1	0	0.0
MOUNDI, Yaphet	29	60	89	30	0	10	24	0.4	29	60	89	30	0	10	24	0.4
NJIE JR., Adam	13	23	36	27	1	42	41	1.0	13	23	36	27	1	42	41	1.0
PATTERSON, James	35	38	73	30	0	10	32	0.3	198	349	547	157	1	81	191	0.4
REAVES, Dejour	22	44	66	29	0	23	19	1.2	42	128	170	70	0	65	63	1.0
RUPERT, Clarence	24	22	46	21	0	19	21	0.9	139	281	420	213	4	92	111	0.8
WALLACE, Jojo	2	5	7	1	0	0	4	0.0	2	5	7	1	0	0	4	0.0
WINBORNE, Christian	2	5	7	11	1	5	4	1.3	18	55	73	85	4	43	37	1.2

CAREER STATISTICS FOR CURRENT PLAYERS

BARR, Jalen

				Field Goals		3-Point		F-Throws		Rebounds										Scoring	
SEASON	TEAM	GP-GS	MIN/AVG	FG-FGA	FG%	3FG-3FGA	3FG%	FT-FTA	FT%	OFF	DEF	TOT	AVG	PF-FO	A	TO	BLK	STL		PTS	AVG
2020-21	Flag	21-17	551/26.2	77-162	.475	6-21	.286	38-78	.487	48	115	163	7.8	68-2	14	35	28	31		198	9.4
2021-22	Flag	31-30	849/27.4	102-219	.466	10-35	.286	77-140	.550	81	164	245	7.9	101-3	43	56	41	44		291	9.4
2023-24	Flag	29-25	756/26.1	93-211	.441	5-34	.147	63-99	.636	62	131	193	6.7	87-2	59	67	26	44		254	8.8
2024-25	Iona	10-6	167/16.7	7-23	.304	0-3	.000	8-14	.571	8	18	26	2.6	33-2	7	9	7	8		22	2.2
TOTAL FOR Iona		10-6	167/16.7	7-23	.304	0-3	.000	8-14	.571	8	18	26	2.6	33-2	7	9	7	8		22	2.2
TOTAL		91-78	2322/25.5	279-615	.454	21-93	.226	186-331	.562	199	428	627	6.9	289-9	123	167	102	127		765	8.4

BUNDY, Kernan

				Field Goals		3-Point		F-Throws		Rebounds										Scoring	
SEASON	TEAM	GP-GS	MIN/AVG	FG-FGA	FG%	3FG-3FGA	3FG%	FT-FTA	FT%	OFF	DEF	TOT	AVG	PF-FO	A	TO	BLK	STL		PTS	AVG
2024-25	Iona	11-2	190/17.3	14-32	.438	6-13	.462	12-12	1.000	24	18	42	3.8	24-0	5	10	2	7		46	4.2
TOTAL		11-2	190/17.3	14-32	.438	6-13	.462	12-12	1.000	24	18	42	3.8	24-0	5	10	2	7		46	4.2

EMUOBOR, Comeh

				Field Goals		3-Point		F-Throws		Rebounds										Scoring	
SEASON	TEAM	GP-GS	MIN/AVG	FG-FGA	FG%	3FG-3FGA	3FG%	FT-FTA	FT%	OFF	DEF	TOT	AVG	PF-FO	A	TO	BLK	STL		PTS	AVG
2023-24	UCF	10-0	59/5.9	7-20	.350	2-6	.333	3-4	.750	1	8	9	0.9	6-0	1	1	0	1		19	1.9
2024-25	Iona	13-2	159/12.2	13-44	.295	1-10	.100	7-15	.467	17	14	31	2.4	10-0	7	17	0	4		34	2.6
TOTAL FOR Iona		13-2	159/12.2	13-44	.295	1-10	.100	7-15	.467	17	14	31	2.4	10-0	7	17	0	4		34	2.6
TOTAL		23-2	217/9.4	20-64	.313	3-16	.188	10-19	.526	18	22	40	1.7	16-0	8	18	0	5		53	2.3

HOGARTH, Jacob

				Field Goals		3-Point		F-Throws		Rebounds										Scoring	
SEASON	TEAM	GP-GS	MIN/AVG	FG-FGA	FG%	3FG-3FGA	3FG%	FT-FTA	FT%	OFF	DEF	TOT	AVG	PF-FO	A	TO	BLK	STL		PTS	AVG
2024-25	Iona	11-1	105/9.6	6-17	.353	0-4	.000	2-4	.500	6	9	15	1.4	16-0	3	7	2	4		14	1.3
TOTAL		11-1	105/9.6	6-17	.353	0-4	.000	2-4	.500	6	9	15	1.4	16-0	3	7	2	4		14	1.3

JUNGERS, Luke

				Field Goals		3-Point		F-Throws		Rebounds										Scoring	
SEASON	TEAM	GP-GS	MIN/AVG	FG-FGA	FG%	3FG-3FGA	3FG%	FT-FTA	FT%	OFF	DEF	TOT	AVG	PF-FO	A	TO	BLK	STL		PTS	AVG
2022-23	UNO	32-2	558/17.4	71-190	.374	44-114	.386	37-46	.804	11	77	88	2.8	64-2	14	25	2	7		223	7.0
2023-24	UNO	7-0	83/11.9	9-30	.300	8-23	.348	5-7	.714	2	12	14	2.0	11-0	1	2	0	2		31	4.4
2024-25	Iona	11-3	121/11.0	10-28	.357	9-26	.346	1-4	.250	1	7	8	0.7	16-0	4	10	1	7		30	2.7
TOTAL FOR Iona		11-3	121/11.0	10-28	.357	9-26	.346	1-4	.250	1	7	8	0.7	16-0	4	10	1	7		30	2.7
TOTAL		50-5	763/15.3	90-248	.363	61-163	.374	43-57	.754	14	96	110	2.2	91-2	19	37	3	16		284	5.7

MENARD, Justin

				Field Goals		3-Point		F-Throws		Rebounds										Scoring	
SEASON	TEAM	GP-GS	MIN/AVG	FG-FGA	FG%	3FG-3FGA	3FG%	FT-FTA	FT%	OFF	DEF	TOT	AVG	PF-FO	A	TO	BLK	STL		PTS	AVG
2024-25	Iona	11-0	204/18.6	17-50	.340	11-31	.355	8-9	.889	1	5	6	0.5	13-0	22	11	2	5		53	4.8
TOTAL		11-0	204/18.6	17-50	.340	11-31	.355	8-9	.889	1	5	6	0.5	13-0	22	11	2	5		53	4.8

MICHIGAN, Josh

				Field Goals		3-Point		F-Throws		Rebounds										Scoring	
SEASON	TEAM	GP-GS	MIN/AVG	FG-FGA	FG%	3FG-3FGA	3FG%	FT-FTA	FT%	OFF	DEF	TOT	AVG	PF-FO	A	TO	BLK	STL		PTS	AVG
2024-25	Iona	2-0	26/13.0	4-4	1.000	0-0	.000	0-0	.000	3	2	5	2.5	6-0	1	0	0	0		8	4.0
TOTAL		2-0	26/13.0	4-4	1.000	0-0	.000	0-0	.000	3	2	5	2.5	6-0	1	0	0	0		8	4.0

CAREER STATISTICS FOR CURRENT PLAYERS

MOUNDI, Yaphet

				Field Goals		3-Point		F-Throws		Rebounds										Scoring	
SEASON	TEAM	GP-GS	MIN/AVG	FG-FGA	FG%	3FG-3FGA	3FG%	FT-FTA	FT%	OFF	DEF	TOT	AVG	PF-FO	A	TO	BLK	STL		PTS	AVG
2024-25	Iona	14-9	281/20.1	39-78	.500	0-0	.000	29-61	.475	29	60	89	6.4	30-0	10	24	12	20		107	7.6
TOTAL		14-9	281/20.1	39-78	.500	0-0	.000	29-61	.475	29	60	89	6.4	30-0	10	24	12	20		107	7.6

NJIE JR., Adam

				Field Goals		3-Point		F-Throws		Rebounds										Scoring	
SEASON	TEAM	GP-GS	MIN/AVG	FG-FGA	FG%	3FG-3FGA	3FG%	FT-FTA	FT%	OFF	DEF	TOT	AVG	PF-FO	A	TO	BLK	STL		PTS	AVG
2024-25	Iona	14-12	421/30.0	59-161	.366	13-47	.277	21-34	.618	13	23	36	2.6	27-1	42	41	0	16		152	10.9
TOTAL		14-12	421/30.0	59-161	.366	13-47	.277	21-34	.618	13	23	36	2.6	27-1	42	41	0	16		152	10.9

PATTERSON, James

				Field Goals		3-Point		F-Throws		Rebounds										Scoring	
SEASON	TEAM	GP-GS	MIN/AVG	FG-FGA	FG%	3FG-3FGA	3FG%	FT-FTA	FT%	OFF	DEF	TOT	AVG	PF-FO	A	TO	BLK	STL		PTS	AVG
2022-23	STA	30-29	681/22.7	146-355	.411	17-52	.327	123-161	.764	84	128	212	7.1	69-1	26	55	3	48		432	14.4
2023-24	STA	31-29	867/28.0	239-542	.441	61-170	.359	204-258	.791	79	183	262	8.5	58-0	45	104	8	57		743	24.0
2024-25	Iona	12-9	280/23.3	40-118	.339	11-44	.250	29-39	.744	35	38	73	6.1	30-0	10	32	3	23		120	10.0
TOTAL FOR Iona		12-9	280/23.3	40-118	.339	11-44	.250	29-39	.744	35	38	73	6.1	30-0	10	32	3	23		120	10.0
TOTAL		73-67	1828/25.0	425-1015	.419	89-266	.335	356-458	.777	198	349	547	7.5	157-1	81	191	14	128		1295	17.7

REAVES, Dejour

				Field Goals		3-Point		F-Throws		Rebounds										Scoring	
SEASON	TEAM	GP-GS	MIN/AVG	FG-FGA	FG%	3FG-3FGA	3FG%	FT-FTA	FT%	OFF	DEF	TOT	AVG	PF-FO	A	TO	BLK	STL		PTS	AVG
2023-24	UNC	30-11	876/29.2	165-353	.467	46-121	.380	70-85	.824	20	84	104	3.5	41-0	42	44	4	38		446	14.9
2024-25	Iona	14-14	478/34.2	82-194	.423	26-74	.351	46-53	.868	22	44	66	4.7	29-0	23	19	1	32		236	16.9
TOTAL FOR Iona		14-14	478/34.2	82-194	.423	26-74	.351	46-53	.868	22	44	66	4.7	29-0	23	19	1	32		236	16.9
TOTAL		44-25	1354/30.8	247-547	.452	72-195	.369	116-138	.841	42	128	170	3.9	70-0	65	63	5	70		682	15.5

RUPERT, Clarence

				Field Goals		3-Point		F-Throws		Rebounds										Scoring	
SEASON	TEAM	GP-GS	MIN/AVG	FG-FGA	FG%	3FG-3FGA	3FG%	FT-FTA	FT%	OFF	DEF	TOT	AVG	PF-FO	A	TO	BLK	STL		PTS	AVG
2021-22	SP	30-7	402/13.4	54-117	.462	2-10	.200	22-42	.524	33	46	79	2.6	53-0	20	19	13	12		132	4.4
2022-23	SIU	33-23	524/15.9	84-130	.646	2-9	.222	21-52	.404	34	83	117	3.5	63-0	20	32	12	16		191	5.8
2023-24	SIU	31-30	644/20.8	97-173	.561	5-19	.263	32-56	.571	48	130	178	5.7	76-4	33	39	25	18		231	7.5
2024-25	Iona	10-9	233/23.3	24-52	.462	4-14	.286	19-32	.594	24	22	46	4.6	21-0	19	21	6	7		71	7.1
TOTAL FOR Iona		10-9	233/23.3	24-52	.462	4-14	.286	19-32	.594	24	22	46	4.6	21-0	19	21	6	7		71	7.1
TOTAL		104-69	1803/17.3	259-472	.549	13-52	.250	94-182	.516	139	281	420	4.0	213-4	92	111	56	53		625	6.0

WALLACE, Jojo

				Field Goals		3-Point		F-Throws		Rebounds										Scoring	
SEASON	TEAM	GP-GS	MIN/AVG	FG-FGA	FG%	3FG-3FGA	3FG%	FT-FTA	FT%	OFF	DEF	TOT	AVG	PF-FO	A	TO	BLK	STL		PTS	AVG
2024-25	Iona	6-0	62/10.4	8-28	.286	2-10	.200	0-0	.000	2	5	7	1.2	1-0	0	4	0	0		18	3.0
TOTAL		6-0	62/10.4	8-28	.286	2-10	.200	0-0	.000	2	5	7	1.2	1-0	0	4	0	0		18	3.0

WINBORNE, Christian

				Field Goals		3-Point		F-Throws		Rebounds										Scoring	
SEASON	TEAM	GP-GS	MIN/AVG	FG-FGA	FG%	3FG-3FGA	3FG%	FT-FTA	FT%	OFF	DEF	TOT	AVG	PF-FO	A	TO	BLK	STL		PTS	AVG
2022-23	SJU	30-3	668/22.3	53-173	.306	15-86	.174	59-88	.670	15	43	58	1.9	69-3	33	29	2	27		180	6.0
2023-24	SJU	4-0	55/13.7	6-11	.545	1-4	.250	0-1	.000	1	7	8	2.0	5-0	5	4	0	1		13	3.3
2024-25	Iona	3-3	73/24.4	6-19	.316	1-6	.167	7-8	.875	2	5	7	2.3	11-1	5	4	0	7		20	6.7
TOTAL FOR Iona		3-3	73/24.4	6-19	.316	1-6	.167	7-8	.875	2	5	7	2.3	11-1	5	4	0	7		20	6.7
TOTAL		37-6	796/21.5	65-203	.320	17-96	.177	66-97	.680	18	55	73	2.0	85-4	43	37	2	35		213	5.8



# THE LAST TIME... (TEAM STATISTICS)

The Last Time	Iona	Gms Since	Opponent	Gms Since
<b>Game Duration</b>				
Played in Overtime	Iona 84, Manhattan 76 OT (1/20/23)	64	Iona 84, Manhattan 76 OT (1/20/23)	64
Won in Overtime	Iona 84, Manhattan 76 OT (1/20/23)	64	Niagara 100, Iona 91 OT (2/29/20)	138
Played in Double Overtime	Iona 87, Quinnipiac 82 2OT (2/2/18)	207	Iona 87, Quinnipiac 82 2OT (2/2/18)	207
Won in Double Overtime	Iona 87, Quinnipiac 82 2OT (2/2/18)	207	Manhattan 74, Iona 73 2OT (2/14/13)	374
Played in Triple Overtime	Canisius 90, Iona 88 3OT (1/30/05)	636	Canisius 90, Iona 88 3OT (1/30/05)	636
Won in Triple Overtime	Never (0-2)		Canisius 90, Iona 88 3OT (1/30/05)	636
<b>Ranked Opponent</b>				
Beat a Ranked Opponent	No. 18 Colorado 85, Iona 68 (11/26/23)	42		
Played a Ranked Opponent	Iona 72, No. 10 Alabama 68 (11/25/21)	110		
<b>Score Margin</b>				
Won by 15-19 points	19, Iona 70, Siena 51 (1/26/24)	29	16, Cornell 84, Iona 68 (11/25/24)	9
Won by 20-29 points	20, Iona 85, Colgate 65 (12/21/23)	36	24, Sacred Heart 83, Iona 59 (12/6/24)	5
Won by 30-39 points	33, Iona 93, Siena 60 (2/26/23)	54	31, Louisville 67, Iona 36 (12/29/07)	551
Won by 40-49 points	44, Iona 105, Bucknell 61 (12/2/00)	772	43, West Virginia 86, Iona 43 (11/20/24)	10
Won by 50 points or more	50, Iona 126, Delaware State 76 (11/26/14)	328	50, No. 1 UConn 104, Iona 54 (12/20/03)	678
<b>Score Total</b>				
Scored 100 points or more	103, Iona 103, Monmouth 84 (1/3/19)	184	100, Niagara 100, Iona 91 (2/29/20)	138
Scored 90-99 points	94, Iona 94, Rider 93 (2/4/24)	27	90, Hofstra 90, Iona 76 (11/8/24)	7
Scored 80-89 points	80, Indiana State 83, Iona 80 (11/30/24)	7	83, Sacred Heart 83, Iona 59 (12/6/24)	5
Scored less than 60 points	59, Sacred Heart 83, Iona 59 (12/6/24)	5	51, Iona 62, Tarleton State 51 (11/29/24)	8
Scored less than 50 points	43, West Virginia 86, Iona 43 (11/20/24)	10	48, Iona 72, Quinnipiac 48 (3/9/21)	120
Scored less than 40 points	39, Manhattan 52, Iona 39 (2/9/09)	507	39, Iona 62, Loyola (Md.) 39 (3/7/03)	686
Both teams scored less than 60	Saint Peter's 59, Iona 53 (2/18/24)	23		
Both teams scored less than 50	Iona 49, Saint Peter's 48 (2/28/10)	471		
<b>Field Goal Percentage</b>				
Shot 70.0% or better from the floor	70.0%, vs. Wagner (12/3/02)	709		
Shot 60.0-69.9% from the floor	64.7%, at Canisius (2/10/23)	59	60.8%, at Colorado (11/26/23)	42
Shot 55.0-59.9% from the floor	57.1%, at Saint Peter's (2/19/23)	56	55.4%, at Princeton (11/4/24)	14
Shot 30-35.0% from the floor	33.3%, vs. Marist (1/3/25)	1	30.9%, vs. Saint Francis (12/10/23)	38
Shot 25.0-29.9% from the floor	27.7%, vs. Saint Joseph's (12/16/23)	37	27.6%, at Saint Peter's (2/19/23)	56
Shot less than 25.0% from the floor	23.7%, at West Virginia (11/20/24)	10	23.7%, vs. St. Bonaventure (11/19/04)	653
<b>Three Point Field Goals</b>				
Made 24 or more three-point FGs	24, vs. Delaware State (11/26/14)*	328	Never	
Made 20-23 three-point FGs	20, at Holy Cross (12/19/17)	219	Never	
Made 19 three-point FG	19, vs. Fairfield (12/1/15)	294	Never	
Made 19 three-point FG	19, vs. Monmouth (3/8/15)	300		
Made 18 three-point FG	18, vs. Liberty (12/18/12)	391	Never	
Made 18 three-point FG	18, at Albany (11/23/10)	465		
Made 17 three-point FG	17, vs. Monmouth (1/26/20)	148	17, at Colorado (12/29/19)	156
Made 16 three-point FG	16, vs. Rider (1/14/18)	212	16, vs. Fairfield (1/5/19)	183
Made 15 three-point FG	15, vs. North Carolina (3/22/19)	163	15, at West Virginia (11/20/24)	10
Made 10-14 three-point FG	10, vs. Manhattan (3/12/24)	16	10, at Colgate (12/22/24)	3
Did not make a three-pt. FG	0-10, at Marist (12/5/08)	526	0-12, vs. St. John's (12/17/17)	220
<b>Free Throws</b>				
Attempted 50 or more FT	50 (38-50), at Marist (1/28/05)	637	54 (38-54), vs. Niagara (3/6/04)	656
Attempted 40 or more FT	41 (24-41), vs. Marist (11/29/23)	41	42 (28-42), vs. Marist (11/29/23)	41
Made 35 or more FT	38 (38-50), at Marist (1/28/05)	637	38 (38-50), vs. Niagara (3/6/04)	656
Made 30 or more FT	32 (32-42), vs. Harvard (11/13/21)	142	32 (32-45), vs. Seattle (12/23/22)	71
<b>Rebounds</b>				
Had 55 or more rebounds	58, vs. Delaware (11/12/24)	12	56, at Niagara (12/29/17)	217
Had 50-54 rebounds	50, vs. Belmont (11/26/21)	109	52, vs. North Carolina (3/22/19)	163
Had 45-49 rebounds	45, vs. Vermont (11/15/24)	11	47, vs. Rider (2/4/24)	27
Had 40-44 rebounds	41, vs. Saint Peter's (12/8/24)	4	44, vs. Quinnipiac (3/1/24)	20
Had 25 or less rebounds	19, at Manhattan (3/7/24)	18	21, vs. Vermont (11/15/24)	11
<b>Assists</b>				
Had 35 or more assists	35, vs. Delaware State (11/26/14)*	328		
Had 30-34 assists	34, vs. Niagara (1/4/14)	354	30, at Yale (12/22/18)	186
Had 28-29 assists	29, vs. Marist (2/8/15)	309	28, at UConn (12/20/03)	678
Had 25-27 assists	25, vs. Rider (2/4/24)	27	27, at Manhattan (3/7/24)	18
Had 20-24 assists	21, vs. Manhattan (2/16/24)	24	22, vs. Cornell (11/25/24)	9
<b>Steals</b>				
Made 15-19 steals	17, vs. Niagara (1/7/24)	33	16, at Monmouth (1/5/20)	154
Made 20 or more steals	20, at Loyola Maryland (1/6/08)	548	19, vs. Wagner (12/4/01)	738
<b>Turnovers</b>				
Had 25 or more turnovers	27, vs. Monmouth (2/19/21)	122	25, vs. Long Beach State (11/19/18)	193
Had 20-24 turnovers	21, at West Virginia (11/20/24)	10	23, vs. Marist (1/3/25)	1
Had 6-10 turnovers	7, vs. Manhattan (3/12/24)	16	10, at Princeton (11/4/24)	14
Had 5 or less turnovers	3, vs. Rider (2/4/24)	27	5, at Niagara (2/6/22)	93
<b>Blocks</b>				
Blocked 10 or more shots	11, vs. Quinnipiac (1/29/23)	62	11, at West Virginia (11/20/24)	10
<b>Double Digit Scorers</b>				
Seven or more players	vs. Niagara (1/4/14)	354		
Six players	vs. Marist (1/18/19)	180		
Five players	vs. Mount St. Mary's (1/14/24)	32	vs. Indiana State (11/30/24)	7
Four players	at Colgate (12/22/24)	3	vs. Harvard (12/29/24)	2
Zero Players	vs. Siena (12/7/09)	493	vs. Quinnipiac (3/9/21)	120

# THE LAST TIME AN IONA PLAYER...

## Points Scored

Scored 50 or more	50 – Warren Issac vs. Bates (Dec. 18, 1964)
Scored 45-49 points	45 – A.J. English vs. Monmouth (Jan. 15, 2016)
Scored 40-44 points	40 – Rickey McGill at Rider (Feb. 25, 2018)
Scored 35-39 points	35 – Greg Gordon vs. Fairfield (Feb. 2, 2024)
Scored 30-34 points	30 – Dejour Reaves vs. Indiana State (Nov. 30, 2024)
Scored 25-29 points	25 – Dejour Reaves vs. Harvard (Dec. 29, 2024)
Scored back-to-back 30+ point efforts	A.J. English at Monmouth, at Siena (Feb. 19-22, 2015)
Two players had at least 30 points	Mike Glover (34) and Scott Machado (33) vs. Saint Joseph's (Nov. 23, 2011)
Two players had at least 20 points	Greg Gordon (35) and Jeremiah Quigley (20) vs. Fairfield (Feb. 2, 2024)
Three players had at least 20 points	Asante Gist (23), Tajuan Agee (21), E.J. Crawford (21) vs. Princeton (Dec. 17, 2019)

## Three-Point Field Goals

Hit more than 10 3-point field goals	13 – A.J. English vs. Fairfield (Dec. 1, 2015) (School/MAAC Record)
Hit 10 3-point field goals	10 – Sean Armand vs. Siena (Jan. 3, 2012)
Hit 9 3-point field goals	9 – Isaiah Williams vs. Monmouth (Mar. 8, 2015)
Hit 8 3-point field goals	8 – Deyshonee Much at Canisius (Feb. 5, 2016)
Hit 7 3-point field goals	7 – Wheza Panzo vs. Manhattan (Feb. 16, 2023)
Hit 6 3-point field goals	6 – Dejour Reaves vs. Indiana State (Nov. 30, 2024)
Hit 5 3-point field goals	5 – Idan Tretout vs. Manhattan (Mar. 13, 2024)

## Free Throws

Made at least 10 free throws	11 – Jeremiah Quigley vs. Rider (Feb. 4, 2024)
Made at least 15 free throws	16 – Devon Clarke at Fairfield (Dec. 7, 2008)

## Rebounds

Had 20 or more rebounds	20 – Jonathan Duck vs. Seton Hall (Nov. 24, 1990)
Had 18-19 rebounds	18 – Yaphet Moundi vs. Delaware (Nov. 12, 2024)
Had 17 rebounds	17 – Nelly Jr. Joseph vs. Manhattan (Feb. 17, 2023)
Had 15-16 rebounds	15 – James Patterson vs. Harvard (Dec. 29, 2024)
Two players had 10 rebounds or more	Walter Clayton Jr. (12) and Osborn Shema (10) vs. Saint Louis (Dec. 6, 2022)
Three players had 10 rebounds or more	Berrick JeanLouis (11), Dylan van Eyck (10), Osborn Shema (10) vs. Quinnipiac (Mar. 9, 2021)

## Assists

Had 17 or more assists	17 – Danny Doyle vs. Fairfield (Feb. 19, 1994) (school record)
Had 16 assists	16 – Scott Machado vs. Manhattan (Jan. 12, 2012)
Had 15 assists	15 – Scott Machado vs. Nevada (Feb. 18, 2012)
Had 14 assists	14 – Rickey McGill vs. Canisius (Jan. 8, 2017)
Had 13 assists	13 – A.J. English vs. Monmouth (Feb. 14, 2014)
Had 12 assists	12 – Rickey McGill vs. Canisius (Jan. 21, 2018)
Had 11 assists	11 – Dylan van Eyck at Marist (Dec. 1, 2021)
Had 10 assists	10 – Daniss Jenkins vs. Marist (Mar. 5, 2023)
Had back-to-back 10+ assist efforts	Scott Machado 2 gms (Dec. 21-29, 2011)
Had three straight 10+ assist efforts	Scott Machado 5 gms (Nov. 17-28, 2011)
Had four straight 10+ assist efforts	Scott Machado 5 gms (Nov. 17-28, 2011)
Had five straight 10+ assist efforts	Scott Machado 5 gms (Nov. 17-28, 2011)

## Steals

Had 10 or more steals	10 – Ricky Soliver vs. Portland State (Nov. 25, 2005)
Had 9 steals	9 – Ricky Rivers vs. Akron (Dec. 4, 1993)
Had 8 steals	8 – Ricky Soliver at Rider (Feb. 11, 2006)
Had 7 steals	7 – Walter Clayton Jr. vs. Siena (Feb. 26, 2023)
Had 6 steals	6 – Dejour Reaves at Colgate (Dec. 22, 2024)
Had 5 steals	5 – Jalen Barr vs. Tarleton State (Nov. 29, 2024)

## Blocks

Had 10 or more blocks	11 – Nakiea Miller vs. Fairfield (Mar. 5, 2000)
Had 9 blocks	9 – Greg Jenkins vs. Manhattan (Jan. 25, 2004)
Had 8 blocks	8 – Nakiea Miller vs. St. Francis NY (Nov. 28, 2000)
Had 7 blocks	7 – Isaiah Williams at Manhattan (Feb. 28, 2014)
Had 6 blocks	6 – Nelly Jr. Joseph at Hofstra (Nov. 11, 2022)
Had 5 blocks	5 – Nelly Jr. Joseph vs. Marist (Jan. 2, 2022)

## Double-Doubles

Registered a double-double	James Patterson (18p/11r) vs. Saint Peter's (Dec. 8, 2024)
Back-to-back double-doubles	Greg Gordon 2 gms (Feb. 8-10, 2024)
Three straight double-doubles	Greg Gordon 3 gms (Jan. 21-Feb.2, 2024)
Four straight double-doubles	Nelly Jr. Joseph 11 gms (Dec. 25, 2022-Feb.5, 2023)
Five straight double-doubles	Nelly Jr. Joseph 11 gms (Dec. 25, 2022-Feb.5, 2023)
Ten straight double-doubles	Nelly Jr. Joseph 11 gms (Dec. 25, 2022-Feb.5, 2023)
Eleven straight double-doubles	Nelly Jr. Joseph 11 gms (Dec. 25, 2022-Feb.5, 2023)
At least two players had a double-double	Daniss Jenkins (23p, 10a), Nelly Jr. Joseph (19p/12r) at Marist (Jan. 6, 2023)
Three or more players had a double-double	Mike Glover (13p/12r), Taaj Ridley (16p/12r), Scott Machado (14p/11a) vs. Purdue (Nov. 17, 2011)

## IONA'S TRIPLE-DOUBLES...

Nakiea Miller (14p/10r/11b) vs. Fairfield (Mar. 5, 2000)
Scott Machado (10p/11r/10a) vs. Marist (Feb. 12, 2012)
Isaiah Washington (14p/10r/11a) at Canisius (Feb. 27, 2020)

SEASON/CAREER HIGHS

0 • JAMES PATTERSON

Season High		Career High
19, vs. Rice (12/1/24)	PTS	41, vs. Post (11/18/23)
15, vs. HARV (12/29/24)	REB	15, vs. HARV (12/29/24)
7, vs. UVM (11/15/24)	FG	13, vs. Post (11/18/23)
2, 2x (vs. Rice, 12/1/24)	3FG	5, at Mercy (3/2/24)
9, vs. Rice (12/1/24)	FT	14, vs. Post (3/16/24)
3, vs. HARV (12/29/24)	AST	7, at CSI (12/9/23)
1, 3x (vs. SPU, 12/8/24)	BLK	2, 2x (vs. DAE, 3/10/24)
4, vs. Rice (12/1/24)	STL	5, vs. R-Wes (3/9/24)
33, at PRIN (11/4/24)	MIN	38, vs. Post (11/18/23)

1 • JACOB HOGARTH

Season High		Career High
4, vs. Ind. St. (11/30/24)	PTS	4, vs. Ind. St. (11/30/24)
5, vs. CORN (11/25/24)	REB	5, vs. CORN (11/25/24)
2, vs. Ind. St. (11/30/24)	FG	2, vs. Ind. St. (11/30/24)
0	3FG	0
2, vs. Rice (12/1/24)	FT	2, vs. Rice (12/1/24)
1, 3x (vs. Rice, 12/1/24)	AST	1, 3x (vs. Rice, 12/1/24)
2, vs. Rice (12/1/24)	BLK	2, vs. Rice (12/1/24)
2, vs. Ind. St. (11/30/24)	STL	2, vs. Ind. St. (11/30/24)
20, at WVU (11/20/24)	MIN	20, at WVU (11/20/24)

2 • ADAM NJIE JR.

Season High		Career High
21, vs. Ind. St. (11/30/24)	PTS	21, vs. Ind. St. (11/30/24)
6, 2x (vs. Ind. St., 11/30/24)	REB	6, 2x (vs. Ind. St., 11/30/24)
8, 2x (vs. Rice, 12/1/24)	FG	8, 2x (vs. Rice, 12/1/24)
3, 2x (vs. Rice, 12/1/24)	3FG	3, 2x (vs. Rice, 12/1/24)
5, vs. SPU (12/8/24)	FT	5, vs. SPU (12/8/24)
6, 2x (vs. CORN, 11/25/24)	AST	6, 2x (vs. CORN, 11/25/24)
0	BLK	0
4, 2x (vs. MAR, 1/3/25)	STL	4, 2x (vs. MAR, 1/3/25)
37, vs. UVM (11/15/24)	MIN	37, vs. UVM (11/15/24)

3 • DEJOUR REAVES

Season High		Career High
30, vs. Ind. St. (11/30/24)	PTS	30, 2x (vs. Ind. St., 11/30/24)
9, at COLG (12/22/24)	REB	9, at COLG (12/22/24)
11, vs. Ind. St. (11/30/24)	FG	12, at Port St. (2/15/24)
6, vs. Ind. St. (11/30/24)	3FG	6, vs. Ind. St. (11/30/24)
9, vs. SPU (12/8/24)	FT	9, 2x (vs. SPU, 12/8/24)
5, at PRIN (11/4/24)	AST	6, at UNA (3/4/24)
1, vs. DEL (11/12/24)	BLK	1, 5x (vs. DEL, 11/12/24)
6, at COLG (12/22/24)	STL	6, at COLG (12/22/24)
39, 2x (vs. Rice, 12/1/24)	MIN	43, at TAMCC (12/11/23)

4 • CLARENCE RUPERT

Season High		Career High
20, at HOF (11/8/24)	PTS	20, at HOF (11/8/24)
10, vs. DEL (11/12/24)	REB	11, 6x (vs. UIC, 3/7/24)
5, 2x (at HOF, 11/8/24)	FG	7, at WSU (12/16/23)
2, at COLG (12/22/24)	3FG	2, at COLG (12/22/24)
9, at HOF (11/8/24)	FT	9, at HOF (11/8/24)
5, at COLG (12/22/24)	AST	5, at COLG (12/22/24)
2, 2x (at COLG, 12/22/24)	BLK	4, vs. UIC (12/30/23)
3, at HOF (11/8/24)	STL	3, 5x (at HOF, 11/8/24)
34, vs. SPU (12/8/24)	MIN	34, vs. SPU (12/8/24)

7 • LUKE JUNGERS

Season High		Career High
10, at WVU (11/20/24)	PTS	27, at S.Dak (1/21/23)
3, vs. CORN (11/25/24)	REB	6, 2x (vs. UMKC, 3/3/23)
3, at WVU (11/20/24)	FG	8, at S.Dak (1/21/23)
3, at WVU (11/20/24)	3FG	6, at S.Dak (1/21/23)
1, at WVU (11/20/24)	FT	6, vs. South (11/26/22)
1, 4x (vs. CORN, 11/25/24)	AST	3, at W ILL (1/5/23)
1, at WVU (11/20/24)	BLK	1, 3x (at WVU, 11/20/24)
2, vs. CORN (11/25/24)	STL	2, 3x (vs. CORN, 11/25/24)
19, at PRIN (11/4/24)	MIN	31, at ORU (1/28/23)

8 • CHRISTIAN WINBORNE

Season High		Career High
10, vs. MAR (1/3/25)	PTS	19, vs. FDU (12/3/22)
3, 2x (vs. MAR, 1/3/25)	REB	5, at TEMP (12/6/22)
3, vs. MAR (1/3/25)	FG	6, vs. FDU (12/3/22)
1, vs. MAR (1/3/25)	3FG	3, vs. Loy (III.) (1/14/23)
3, vs. MAR (1/3/25)	FT	8, 2x (vs. Loy (III.), 3/7/23)
0	AST	4, 2x (at Loy (III.), 2/8/23)
3, 2x (vs. MAR, 1/3/25)	BLK	1, 2x (vs. Loy (III.), 1/14/23)
28, at COLG (12/22/24)	STL	4, vs. LAF (11/14/22)
	MIN	34, at TEMP (12/6/22)

10 • COMEH EMUOBOR

Season High		Career High
11, at PRIN (11/4/24)	PTS	11, at PRIN (11/4/24)
8, at WVU (11/20/24)	REB	8, at WVU (11/20/24)
4, at PRIN (11/4/24)	FG	4, at PRIN (11/4/24)
1, at PRIN (11/4/24)	3FG	1, 3x (at PRIN, 11/4/24)
2, at PRIN (11/4/24)	FT	2, 2x (at PRIN, 11/4/24)
2, vs. TARL (11/29/24)	AST	2, vs. TARL (11/29/24)
0	BLK	0
2, vs. TARL (11/29/24)	STL	2, vs. TARL (11/29/24)
22, at WVU (11/20/24)	MIN	22, at WVU (11/20/24)

12 • JOSH MICHIGAN

Season High		Career High
8, at SHU (12/6/24)	PTS	8, at SHU (12/6/24)
3, at SHU (12/6/24)	REB	3, at SHU (12/6/24)
4, at SHU (12/6/24)	FG	4, at SHU (12/6/24)
0	3FG	0
0	FT	0
1, at SHU (12/6/24)	AST	1, at SHU (12/6/24)
0	BLK	0
0	STL	0
19, at SHU (12/6/24)	MIN	19, at SHU (12/6/24)

23 • JOJO WALLACE

Season High		Career High
7, at HOF (11/8/24)	PTS	7, at HOF (11/8/24)
3, 2x (vs. TARL, 11/29/24)	REB	3, 2x (vs. TARL, 11/29/24)
3, at HOF (11/8/24)	FG	3, at HOF (11/8/24)
1, 2x (vs. TARL, 11/29/24)	3FG	1, 2x (vs. TARL, 11/29/24)
0	FT	0
0	AST	0
0	BLK	0
0	STL	0
22, at WVU (11/20/24)	MIN	22, at WVU (11/20/24)

24 • JUSTIN MENARD

Season High		Career High
13, vs. TARL (11/29/24)	PTS	13, vs. TARL (11/29/24)
2, vs. TARL (11/29/24)	REB	2, vs. TARL (11/29/24)
4, vs. TARL (11/29/24)	FG	4, vs. TARL (11/29/24)
3, vs. TARL (11/29/24)	3FG	3, vs. TARL (11/29/24)
3, vs. MAR (1/3/25)	FT	3, vs. MAR (1/3/25)
6, vs. MAR (1/3/25)	AST	6, vs. MAR (1/3/25)
1, 2x (vs. MAR, 1/3/25)	BLK	1, 2x (vs. MAR, 1/3/25)
2, at SHU (12/6/24)	STL	2, at SHU (12/6/24)
28, vs. MAR (1/3/25)	MIN	28, vs. MAR (1/3/25)

25 • KERNAN BUNDY

Season High		Career High
8, vs. TARL (11/29/24)	PTS	8, vs. TARL (11/29/24)
8, vs. Ind. St. (11/30/24)	REB	8, vs. Ind. St. (11/30/24)
3, vs. TARL (11/29/24)	FG	3, vs. TARL (11/29/24)
2, vs. TARL (11/29/24)	3FG	2, vs. TARL (11/29/24)
4, at HOF (11/8/24)	FT	4, at HOF (11/8/24)
1, 5x (vs. MAR, 1/3/25)	AST	1, 5x (vs. MAR, 1/3/25)
1, 2x (vs. Ind. St., 11/30/24)	BLK	1, 2x (vs. Ind. St., 11/30/24)
3, vs. CORN (11/25/24)	STL	3, vs. CORN (11/25/24)
27, vs. DEL (11/12/24)	MIN	27, vs. DEL (11/12/24)

32 • YAPHET MOUNDI

Season High		Career High
16, vs. DEL (11/12/24)	PTS	16, vs. DEL (11/12/24)
18, vs. DEL (11/12/24)	REB	18, vs. DEL (11/12/24)
6, 2x (at COLG, 12/22/24)	FG	6, 2x (at COLG, 12/22/24)
0	3FG	0
5, vs. CORN (11/25/24)	FT	5, vs. CORN (11/25/24)
2, vs. MAR (1/3/25)	AST	2, vs. MAR (1/3/25)
4, vs. HARV (12/29/24)	BLK	4, vs. HARV (12/29/24)
5, vs. CORN (11/25/24)	STL	5, vs. CORN (11/25/24)
27, vs. Ind. St. (11/30/24)	MIN	27, vs. Ind. St. (11/30/24)

33 • JALEN BARR

Season High		Career High
10, vs. CORN (11/25/24)	PTS	22, vs. Lander (2/28/24)
9, vs. SPU (12/8/24)	REB	19, vs. Colmb. St. (2/5/22)
3, vs. CORN (11/25/24)	FG	10, vs. Lander (2/28/24)
0	3FG	2, 3x (vs. Lander, 2/28/24)
4, vs. CORN (11/25/24)	FT	9, vs. Colmb. St. (2/5/22)
2, 2x (vs. Rice, 12/1/24)	AST	5, 2x (at USC Beau, 2/24/24)
2, 2x (vs. SPU, 12/8/24)	BLK	4, 2x (at Colmb. St., 1/5/22)
5, vs. TARL (11/29/24)	STL	5, 4x (vs. TARL, 11/29/24)
24, vs. SPU (12/8/24)	MIN	37, 2x (vs. N.Ga., 3/1/22)



# GAELS BY THE NUMBERS... (UNDER TOBIN ANDERSON IN PARENTHESIS)

## Iona Record:

Overall	4-10 (20-27)
MAAC	1-2 (11-12)
At the Hynes Athletics Center	2-4 (11-9)
On the Road	1-4 (6-12)
Neutral Sites	1-2 (3-6)
MAAC Home Games	1-1 (7-5)
MAAC Away Games	0-1 (4-7)
MAAC Neutral Games	0-0 (0-0)
Leading at the half	3-2 (14-5)
Trailing at the half	1-5 (4-18)
Tied at the half	0-3 (2-4)
Overtime	0-0 (0-0)
After a win	1-3 (7-13)
After a loss	3-7 (13-14)

## Day of the Week:

Sunday	2-2 (6-8)
Monday	0-2 (0-4)
Tuesday	0-1 (1-2)
Wednesday	0-1 (1-4)
Thursday	0-0 (1-1)
Friday	2-3 (9-6)
Saturday	0-1 (2-2)

## Month:

November	2-6 (4-11)
December	2-3 (6-5)
January	0-1 (3-4)
February	0-0 (4-4)
March	0-0 (3-3)

## Tip-off Time

Day games	3-3 (10-11)
Night games (after 5 p.m.)	1-7 (10-16)

## When Iona Scores

Less than 50 points	0-1 (0-1)
50-59 points	0-2 (0-6)
60-69 points	2-4 (6-13)
70-79 points	2-1 (8-4)
80-89 points	0-2 (4-3)
90-99 points	0-0 (2-0)
More than 99 points	0-0 (0-0)

## When Opponent Scores:

Less than 50 points	0-0 (0-0)
50-59 points	2-0 (7-1)
60-69 points	1-2 (7-6)
70-79 points	1-2 (3-8)
80-89 points	0-5 (2-10)
90-99 points	0-1 (1-2)
More than 99 points	0-0 (0-0)

## When Iona's FG Percentage is:

Less than 35%	0-4 (1-7)
35-39.9%	1-3 (2-7)
40-44.9%	1-1 (6-8)
45-49.9%	2-1 (5-3)
50% or higher	0-1 (6-2)

## When Opponents' FG Percentage is:

Less than 35%	0-0 (1-0)
35-39.9%	2-1 (5-1)
40-44.9%	0-0 (5-7)
45-49.9%	1-4 (6-8)
50% or higher	1-5 (3-11)

## When Iona's 3FG Percentage is:

Less than 35%	4-6 (10-19)
35% or greater	0-4 (10-8)
35-39.9%	0-3 (3-5)
40-44.9%	0-0 (1-0)
45-49.9%	0-1 (2-3)
50% or higher	0-0 (4-0)

## When Opponents' FG Percentage is:

Less than 35%	2-2 (12-7)
35% or greater	2-8 (8-20)
35-39.9%	0-2 (4-7)
40-44.9%	1-4 (2-6)
45-49.9%	1-2 (1-4)
50% or higher	0-0 (1-3)

## At the Free Throw Line:

When Iona makes more FTs	2-3 (9-5)
When Iona shoots more FTs	2-3 (10-5)
When opponents make more FTs	2-7 (10-21)
When opponents shoot more FTs	1-6 (7-21)
When free throws made are equal	0-0 (1-1)
When free throws shot are equal	1-1 (3-1)

## From Behind the Arc:

When Iona makes more threes	2-1 (13-7)
When opponents make more threes	2-8 (5-17)
Three pointers are equal	0-1 (2-3)

## Rebounds:

When Iona out rebounds opponent	4-4 (10-7)
When opponent out rebounds Iona	0-5 (9-18)
When rebounds are equal	0-1 (1-2)

## Assists:

When Iona has more assists	1-2 (12-8)
When opponent has more assists	2-7 (7-15)
When assists are equal	1-1 (1-4)

## Turnovers:

When Iona has more TOs	2-5 (2-8)
When opponent has more TOs	2-5 (17-17)
When turnovers are equal	0-0 (1-2)

## Margin of Victory/Loss:

1 point	0-1 (1-1)
2 points	0-0 (0-2)
4 points or less	1-3 (4-10)
5-9 points	2-3 (7-7)
Less than 10	3-6 (11-17)
10 or more	1-4 (9-10)
10-14 points	1-1 (5-3)
15-19 points	0-1 (2-4)
20 or more points	0-2 (2-3)

## Uniform Color

White	1-3 (8-9)
Maroon	1-5 (5-12)
Gold	2-1 (6-4)
Grey	0-1 (1-2)

## Assists:

	Iona	Opponent
Less than 10	1-3 (3-6)	1-2 (3-5)
10-14	3-6 (7-14)	2-2 (10-8)
15-19	0-1 (5-7)	1-4 (7-10)
15+	0-1 (10-7)	1-6 (7-14)
20+	0-0 (5-0)	0-2 (0-4)
25+	0-0 (1-0)	0-0 (0-1)
30+	0-0 (0-0)	0-0 (0-0)

## 3-Pt Field Goals:

	Iona	Opponent
Less than 5	0-4 (1-7)	0-1 (2-4)
Less than 10	4-10 (11-24)	3-5 (17-17)
5-9	4-6 (10-17)	3-4 (15-13)
10-14	0-0 (9-3)	1-4 (3-8)
15-19	0-0 (0-0)	0-1 (0-2)
10+	0-0 (9-3)	1-5 (3-10)
15+	0-0 (0-0)	0-1 (0-2)
20+	0-0 (0-0)	0-0 (0-0)

## Turnovers:

	Iona	Opponent
Less than 5	0-0 (1-0)	0-0 (0-0)
Less than 10	0-0 (10-4)	0-0 (0-0)
5-9	0-0 (9-4)	0-0 (0-0)
10-14	1-3 (6-14)	0-2 (7-11)
15-19	3-6 (4-8)	3-7 (10-14)
10+	4-10 (10-23)	4-10 (20-27)
15+	3-7 (4-9)	4-8 (13-16)
20+	0-1 (0-1)	1-1 (3-2)

## Free Throw Made:

	Iona	Opponent
Less than 10	1-0 (7-8)	1-0 (5-3)
10-14	1-8 (8-14)	2-3 (10-5)
15-19	1-1 (2-3)	0-5 (3-13)
10+	3-10 (13-19)	3-10 (15-24)
15+	2-2 (5-5)	1-7 (5-19)
20+	1-1 (3-2)	1-2 (2-6)

## Free Throw Att:

	Iona	Opponent
Less than 10	0-0 (2-3)	0-0 (0-2)
10-14	1-1 (4-8)	1-0 (6-1)
15-19	1-4 (6-8)	2-3 (8-4)
10+	4-10 (18-24)	4-10 (20-25)
15+	3-9 (14-16)	3-10 (14-24)
20+	2-5 (8-8)	1-7 (6-20)

## Free Throw Pct:

	Iona	Opponent
50-59.9%	1-1 (4-4)	0-1 (3-1)
60-69.9%	3-3 (9-8)	3-2 (8-8)
70-79.9%	2-5 (8-12)	1-3 (2-6)
80-89.9%	0-1 (2-3)	0-4 (5-10)
90-100%	0-0 (0-1)	0-0 (1-2)
Less than 75%	4-7 (18-19)	3-3 (12-10)
75% or greater	0-3 (2-8)	1-7 (8-17)

## Margin:

	Rebound	Turnover
+15 or more	1-1 (1-1)	0-0 (2-0)
+10 to +15	0-0 (1-0)	0-0 (2-1)
+5 to +10	1-2 (4-3)	1-3 (10-9)
+3 to +4	2-1 (3-3)	1-2 (1-6)
+1 to +2	0-0 (1-0)	0-0 (2-1)
Even	0-1 (1-2)	0-0 (1-2)
-1 to -2	0-2 (2-4)	0-2 (0-4)
-3 to -4	0-3 (1-4)	2-1 (2-2)
-5 to -10	0-0 (3-4)	0-2 (0-2)
-10 to -15	0-0 (0-4)	0-0 (0-0)
-15 or more	0-0 (3-2)	0-0 (0-0)

IONA GAME-BY GAME TEAM STATISTICS

				Total		3-Pointers		Free throws		Rebounds											
Opponent	Date	Score		FG-FGA	PCT	3FG-3FGA	PCT	FT-FTA	PCT	OFF	DEF	TOT	AVG	PF	A	TO	BLK	STL	PTS	AVG	
at Princeton	11/04/2024	80-81	L	30-56	.536	6-13	.462	14-22	.636	11	22	33	33.0	21	14	17	0	7	80	80.0	
at Hofstra	11/08/2024	76-90	L	23-59	.390	8-24	.333	22-30	.733	15	20	35	34.0	22	10	15	2	10	76	78.0	
Delaware	11/12/2024	58-64	L	22-73	.301	4-22	.182	10-22	.455	31	27	58	42.0	17	9	17	5	10	58	71.3	
Vermont	11/15/2024	62-59	W	21-57	.368	5-19	.263	15-23	.652	19	26	45	42.8	15	8	19	1	8	62	69.0	
at West Virginia	11/20/2024	43-86	L	14-59	.237	5-19	.263	10-15	.667	18	18	36	41.4	17	6	21	2	7	43	63.8	
Cornell	11/25/2024	68-84	L	26-65	.400	4-21	.190	12-19	.632	13	23	36	40.5	20	13	14	3	11	68	64.5	
vs Tarleton St.	11/29/2024	62-51	W	24-53	.453	9-27	.333	5-10	.500	10	22	32	39.3	18	11	15	0	10	62	64.1	
vs Indiana St.	11/30/2024	80-83	L	30-64	.469	9-23	.391	11-19	.579	14	22	36	38.9	17	12	14	3	10	80	66.1	
vs Rice	12/01/2024	66-70	L	22-62	.355	8-22	.364	14-20	.700	17	15	32	38.1	26	8	15	3	12	66	66.1	
at Sacred Heart	12/06/2024	59-83	L	22-60	.367	3-14	.214	12-16	.750	13	22	35	37.8	17	14	19	2	8	59	65.4	
Saint Peter's	12/08/2024	72-63	W	21-50	.420	6-18	.333	24-35	.686	20	21	41	38.1	22	10	19	6	8	72	66.0	
at Colgate	12/22/2024	79-73	W	31-63	.492	7-22	.318	10-16	.625	15	17	32	37.6	16	14	14	3	14	79	67.1	
Harvard	12/29/2024	61-67	L	23-67	.343	3-18	.167	12-14	.857	18	16	34	37.3	19	12	11	5	12	61	66.6	
Marist	01/03/2025	65-70	L	20-60	.333	7-20	.350	18-24	.750	15	20	35	37.1	20	17	16	1	13	65	66.5	
Total		931		329-848	.388	84-282	.298	189-285	.663	229	291	520	37.1	267	158	226	36	140	931	66.5	
Opponents		1024		344-721	.477	119-316	.377	217-298	.728	128	330	458	32.7	241	197	238	62	98	1024	73.1	

Iona Averages

Games Played	Points/game	FG Pct	3FG Pct	FT Pct	Rebounds/game	Assists/game	Turnovers/game	Assist/Turnover ratio	Steals/game	Blocks/game
14	66.5	38.8	29.8	66.3	37.1	11.3	16.1	0.7	10.0	2.6

OPPONENT GAME-BY GAME TEAM STATISTICS

				Total		3-Pointers		Free throws		Rebounds											
Opponent	Date	Score		FG-FGA	PCT	3FG-3FGA	PCT	FT-FTA	PCT	OFF	DEF	TOT	AVG	PF	A	TO	BLK	STL	PTS	AVG	
at Princeton	11/04/2024	80-81	L	31-56	.554	8-26	.308	11-22	.500	9	16	25	25.0	15	14	10	2	6	81	81.0	
at Hofstra	11/08/2024	76-90	L	32-59	.542	10-21	.476	16-24	.667	12	27	39	32.0	23	22	14	8	7	90	85.5	
Delaware	11/12/2024	58-64	L	22-59	.373	7-20	.350	13-17	.765	13	26	39	34.3	19	8	15	6	9	64	78.3	
Vermont	11/15/2024	62-59	W	21-46	.457	8-25	.320	9-12	.750	1	20	21	31.0	21	12	16	7	8	59	73.5	
at West Virginia	11/20/2024	43-86	L	29-56	.518	15-31	.484	13-19	.684	12	27	39	32.6	17	15	16	11	11	86	76.0	
Cornell	11/25/2024	68-84	L	27-56	.482	13-32	.406	17-20	.850	8	29	37	33.3	15	22	19	3	8	84	77.3	
vs Tarleton St.	11/29/2024	62-51	W	17-43	.395	5-12	.417	12-18	.667	7	21	28	32.6	8	5	18	2	6	51	73.6	
vs Indiana St.	11/30/2024	80-83	L	27-51	.529	11-27	.407	18-24	.750	6	23	29	32.1	15	17	17	2	6	83	74.8	
vs Rice	12/01/2024	66-70	L	21-46	.457	3-19	.158	25-29	.862	10	26	36	32.6	21	6	19	2	5	70	74.2	
at Sacred Heart	12/06/2024	59-83	L	28-57	.491	10-24	.417	17-21	.810	10	27	37	33.0	15	18	16	1	7	83	75.1	
Saint Peter's	12/08/2024	72-63	W	19-51	.373	5-22	.227	20-33	.606	16	17	33	33.0	24	10	16	4	5	63	74.0	
at Colgate	12/22/2024	79-73	W	26-49	.531	10-21	.476	11-16	.688	9	20	29	32.7	15	16	20	2	7	73	73.9	
Harvard	12/29/2024	61-67	L	20-44	.455	7-19	.368	20-24	.833	8	26	34	32.8	14	14	19	9	6	67	73.4	
Marist	01/03/2025	65-70	L	24-48	.500	7-17	.412	15-19	.789	7	25	32	32.7	19	18	23	3	7	70	73.1	
Total		1024		344-721	.477	119-316	.377	217-298	.728	128	330	458	32.7	241	197	238	62	98	1024	73.1	
Iona		931		329-848	.388	84-282	.298	189-285	.663	229	291	520	37.1	267	158	226	36	140	931	66.5	

Opponents Averages

Games Played	Points/game	FG Pct	3FG Pct	FT Pct	Rebounds/game	Assists/game	Turnovers/game	Assist/Turnover ratio	Steals/game	Blocks/game
14	73.1	47.7	37.7	72.8	32.7	14.1	17.0	0.8	7.0	4.4

# SUPERLATIVES

Individual Superlatives	IONA HIGHS	OPPONENT HIGHS
Points, Game:	30, Dejour Reaves, vs. Indiana State (11/30/24)	29, Marcus Randolph, vs. Saint Peter's (12/8/24)
Points, 1st Half:	23, Dejour Reaves, vs. Indiana State (11/30/24)	17, Nicolas Louis-Jacques, at Colgate (12/22/24)
Points, 2nd Half:	15, Adam Njie Jr., vs. Indiana State (11/30/24)	19, Xavian Lee, at Princeton (11/4/24)
Points, Overtime:	0	0
Field Goals Made:	11, Dejour Reaves, vs. Indiana State (11/30/24)	11, Nicolas Louis-Jacques, at Colgate (12/22/24)
Field Goals Attempted:	18, 3x (Dejour Reaves), vs. Harvard (12/29/24)	18, Nicolas Louis-Jacques, at Colgate (12/22/24)
FG Pct. (min. 10 att.):	70.0% (7-10), Dejour Reaves, vs. Tarleton State (11/29/24)	70.0% (7-10), 2x (Anquan Hill), at Sacred Heart (12/6/24)
FG Pct. (min. 5 att.):	83.3% (5-6), Clarence Rupert, at Princeton (11/4/24)	100% (5-5), 2x (Silas Sunday), at Hofstra (11/8/24)
3-Point FG Made:	6, Dejour Reaves, vs. Indiana State (11/30/24)	5, 2x (Javon Small), at West Virginia (11/20/24)
3-Point FG Attempted:	9, Dejour Reaves, vs. Indiana State (11/30/24)	11, Nicolas Louis-Jacques, at Colgate (12/22/24)
3-FG% (4 att.):	75.0% (3-4), 2x (Adam Njie Jr.), vs. Rice (12/1/24)	66.7% (4-6), Jake Fiegen, vs. Cornell (11/25/24)
Free Throws Made:	9, 3x (Dejour Reaves), vs. Saint Peter's (12/8/24)	11, Marcus Randolph, vs. Saint Peter's (12/8/24)
Free Throws Attempted:	13, Clarence Rupert, at Hofstra (11/8/24)	13, Marcus Randolph, vs. Saint Peter's (12/8/24)
FT% (10 att.):	90.0% (9-10), Dejour Reaves, vs. Saint Peter's (12/8/24)	84.6% (11-13), Marcus Randolph, vs. Saint Peter's (12/8/24)
FT% (7 att.):	100% (7-7), Dejour Reaves, vs. Vermont (11/15/24)	100% (7-7), Cooper Noard, vs. Cornell (11/25/24)
Rebounds:	18, Yaphet Moundi, vs. Delaware (11/12/24)	10, Jeff Woodward, at Colgate (12/22/24)
Off. Rebounds:	9, 2x (James Patterson), vs. Harvard (12/29/24)	6, Michael Graham, at Hofstra (11/8/24)
Def. Rebounds:	9, 3x (Yaphet Moundi), vs. Indiana State (11/30/24)	8, 3x (Jeff Woodward), at Colgate (12/22/24)
Assists:	6, 3x (Justin Menard), vs. Marist (1/3/25)	9, Jean Aranguren, at Hofstra (11/8/24)
Turnovers:	6, 2x (Adam Njie Jr.), vs. Saint Peter's (12/8/24)	8, Trae Broadnax, vs. Rice (12/1/24)
Blocks:	4, Yaphet Moundi, vs. Harvard (12/29/24)	6, Thomas Batties II, vs. Harvard (12/29/24)
Steals:	6, Dejour Reaves, at Colgate (12/22/24)	4, 3x (Amiri Stewart), at Sacred Heart (12/6/24)
Minutes Played:	39, 2x (Dejour Reaves), vs. Rice (12/1/24)	40, 4x (Jordan Mizell), vs. Tarleton State (11/29/24)

Team Superlatives	IONA HIGH	IONA LOW	OPPONENT HIGH	OPPONENT LOW
Points	80, 2x (vs. Indiana State)	43, at West Virginia	90, at Hofstra	51, vs. Tarleton State
Points (1st Half)	49, at Princeton	18, vs. Delaware	47, at Sacred Heart	20, vs. Tarleton State
Points (2nd Half)	43, at Colgate	21, at West Virginia	46, at Hofstra	28, vs. Vermont
Victory Margin	11, vs. Tarleton State	3, vs. Vermont	43, at West Virginia	1, at Princeton
Field Goals Made	31, at Colgate	14, at West Virginia	32, at Hofstra	17, vs. Tarleton State
Field Goals Att.	73, vs. Delaware	50, vs. Saint Peter's	59, 2x (vs. Delaware)	43, vs. Tarleton State
Field Goal Pct.	53.6%, at Princeton	23.7%, at West Virginia	55.4%, at Princeton	37.3%, 2x (vs. Saint Peter's)
First Half FG%	56.3%, vs. Indiana State	21.1%, vs. Delaware	62.1%, at Sacred Heart	29.3%, vs. Delaware
Second Half FG%	52.0%, vs. Tarleton State	19.4%, at West Virginia	65.0%, at West Virginia	35.7%, 2x (vs. Saint Peter's)
3-Pt FG Made	9, 2x (vs. Indiana State)	3, 2x (vs. Harvard)	15, at West Virginia	3, vs. Rice
3-Pt FG Attempted	27, vs. Tarleton State	13, at Princeton	32, vs. Cornell	12, vs. Tarleton State
3-Pt FG%	46.2%, at Princeton	16.7%, vs. Harvard	48.4%, at West Virginia	15.8%, vs. Rice
Free Throws Made	24, vs. Saint Peter's	5, vs. Tarleton State	25, vs. Rice	9, vs. Vermont
Free Throws Att.	35, vs. Saint Peter's	10, vs. Tarleton State	33, vs. Saint Peter's	12, vs. Vermont
Free Throw %	85.7%, vs. Harvard	45.5%, vs. Delaware	86%, vs. Rice	50.0%, at Princeton
Offensive Rebounds	31, vs. Delaware	10, vs. Tarleton State	16, vs. Saint Peter's	1, vs. Vermont
Defensive Rebounds	27, vs. Delaware	15, vs. Rice	29, vs. Cornell	16, at Princeton
Rebounds	58, vs. Delaware	32, 3x (at Colgate)	39, 3x (at West Virginia)	21, vs. Vermont
Assists	17, vs. Marist	6, at West Virginia	22, 2x (vs. Cornell)	5, vs. Tarleton State
Turnovers	21, at West Virginia	11, vs. Harvard	23, vs. Marist	10, at Princeton
Steals	14, at Colgate	7, 2x (at West Virginia)	11, at West Virginia	5, 2x (vs. Saint Peter's)
Blocked Shots	6, vs. Saint Peter's	0, 2x (vs. Tarleton State)	11, at West Virginia	1, at Sacred Heart
Possessions	76, vs. Cornell	63, vs. Tarleton State	76, vs. Cornell	63, vs. Tarleton State
Double Digit Scorers	4, 3x (at Colgate)	1, at Sacred Heart	5, 2x (vs. Indiana State)	2, 6x (vs. Marist)



IONA POINTS-REBOUNDS-ASSISTS

Opponent	Date	Score	0	1	2	3	4	7	8	10	12	23	24
			PATTERSON, J	HOGARTH, J	NJIE JR., A	REAVES, D	RUPERT, C	JUNGERS, L	WINBORNE, C	EMUOBOR, C	MICHIGAN, J	WALLACE, J	MENARD, J
at Princeton	11/04/2024	80-81 L	8-10-0	2-0-0	19-1-6	12-7-5	15-6-0	6-1-1	DNP	11-4-1	DNP	0-0-0	DNP
at Hofstra	11/08/2024	76-90 L	7-1-2	0-0-0	7-4-1	12-6-1	20-6-3	3-0-1	DNP	4-3-0	DNP	7-3-0	3-0-0
Delaware	11/12/2024	58-64 L	5-5-0	0-1-0	6-6-3	16-4-3	1-10-1	5-1-1	DNP	0-0-0	DNP	4-0-0	0-0-0
Vermont	11/15/2024	62-59 W	18-6-1	DNP	5-4-4	22-5-2	6-4-0	0-1-0	DNP	1-1-0	DNP	DNP	DNP
at West Virginia	11/20/2024	43-86 L	12-4-1	0-0-0	6-1-4	0-4-0	5-1-0	10-0-0	DNP	1-8-1	DNP	2-1-0	DNP
Cornell	11/25/2024	68-84 L	7-1-0	0-5-1	14-4-6	19-5-1	DNP	0-3-1	DNP	5-2-0	DNP	DNP	0-0-1
vs Tarleton St.	11/29/2024	62-51 W	DNP	2-3-1	9-1-3	17-5-0	DNP	0-0-0	DNP	0-4-2	DNP	5-3-0	13-2-4
vs Indiana St.	11/30/2024	80-83 L	DNP	4-1-0	21-6-4	30-4-2	DNP	0-1-0	DNP	3-2-1	DNP	0-0-0	3-0-1
vs Rice	12/01/2024	66-70 L	19-9-0	2-2-1	19-0-2	10-2-2	DNP	DNP	DNP	4-1-1	0-2-0	DNP	8-0-0
at Sacred Heart	12/06/2024	59-83 L	8-4-2	2-3-0	4-1-1	17-4-1	0-1-2	0-1-0	DNP	5-4-1	8-3-1	DNP	4-1-4
Saint Peter's	12/08/2024	72-63 W	18-11-0	0-0-0	16-2-1	19-4-3	9-9-4	3-0-0	DNP	0-1-0	DNP	DNP	3-1-1
at Colgate	12/22/2024	79-73 W	11-4-0	DNP	12-3-3	20-9-1	9-3-5	3-0-0	4-3-1	0-1-0	DNP	DNP	7-1-3
Harvard	12/29/2024	61-67 L	2-15-3	2-0-0	12-1-3	25-4-2	0-3-1	DNP	6-1-1	0-0-0	DNP	DNP	4-0-2
Marist	01/03/2025	65-70 L	5-3-1	DNP	2-2-1	17-3-0	6-3-3	DNP	10-3-3	DNP	DNP	DNP	8-1-6

Opponent	Date	Score	25	32	33
			BUNDY, KERN	MOUNDI, YAP	BARR, JALEN
at Princeton	11/04/2024	80-81 L	2-1-0	5-1-1	DNP
at Hofstra	11/08/2024	76-90 L	7-4-1	6-1-1	DNP
Delaware	11/12/2024	58-64 L	5-7-0	16-18-1	DNP
Vermont	11/15/2024	62-59 W	5-6-1	5-7-0	0-4-0
at West Virginia	11/20/2024	43-86 L	5-4-0	2-7-0	DNP
Cornell	11/25/2024	68-84 L	0-0-1	13-9-1	10-4-1
vs Tarleton St.	11/29/2024	62-51 W	8-7-0	8-6-1	0-1-0
vs Indiana St.	11/30/2024	80-83 L	7-8-1	12-9-1	0-1-2
vs Rice	12/01/2024	66-70 L	DNP	4-5-0	0-4-2
at Sacred Heart	12/06/2024	59-83 L	DNP	5-8-1	6-0-1
Saint Peter's	12/08/2024	72-63 W	DNP	0-0-1	4-9-0
at Colgate	12/22/2024	79-73 W	0-0-0	13-5-0	0-0-1
Harvard	12/29/2024	61-67 L	2-2-0	8-5-0	0-0-0
Marist	01/03/2025	65-70 L	5-3-1	10-8-2	2-3-0

STARTING LINEUPS (13 GAMES, EIGHT LINEUPS)

Opponent	F	F	G	G	G	Record
at Princeton	Moundi	Rupert	Patterson	Reaves	Njie	-
at Hofstra	Moundi	Rupert	Patterson	Reaves	Njie	-
DELAWARE	Hogarth	Rupert	Bundy	Reaves	Njie	0-1
VERMONT	Moundi	Rupert	Patterson	Reaves	Njie	-
at West Virginia	Moundi	Rupert	Patterson	Reaves	Njie	1-3
CORNELL	Moundi	Jungers	Patterson	Reaves	Bundy	0-1
vs. Tarleton State	Moundi	Barr	Bundy	Reaves	Njie	-
vs. Indiana State	Moundi	Barr	Bundy	Reaves	Njie	1-1
vs. Rice	Moundi	Barr	Emuobor	Reaves	Njie	-
at Sacred Heart	Moundi	Barr	Emuobor	Reaves	Njie	0-2
SAINT PETER'S	Rupert	Barr	Patterson	Reaves	Njie	1-0
at Colgate	Rupert	Patterson	Winborne	Reaves	Njie	-
HARVARD	Rupert	Patterson	Winborne	Reaves	Njie	1-1
MARIST	Rupert	Barr	Patterson	Reaves	Winborne	0-1
at Siena						

SPECIALTY STATISTICS

Opponent	Points Off Turnovers	Paint Points	2nd Chance Points	Fast Break Points	Bench Points	Lead Changes	Tie Scores	Leads overcome
at Princeton	15-19 (-4)	44-42 (+2)	13-12 (+1)	10-12 (-2)	21-13 (+8)	19	12	led by 16 (2nd-16:35)
at Hofstra	22-15 (+7)	30-44 (-14)	13-14 (-1)	11-16 (-5)	24-14 (+10)	2	1	led by 1 (1st-18:12)
DELAWARE	14-14 (0)	32-24 (+8)	18-9 (+9)	11-18 (-7)	30-21 (+9)	3	4	led by 2 (1st-18:28)
VERMONT	18-20 (-2)	28-22 (+6)	18-2 (+16)	7-9 (-2)	6-9 (-3)	5	4	trailed by 15 (2nd-14:43)
at West Virginia	7-26 (-19)	10-24 (-14)	12-19 (-7)	5-12 (-7)	18-27 (-9)	0	0	
CORNELL	20-10 (+10)	40-26 (+14)	12-6 (+6)	18-10 (+8)	29-25 (+4)	2	1	led by 2 (1st-16:16)
vs. Tarleton State	29-21 (+8)	20-16 (+4)	9-5 (+4)	2-4 (-2)	29-4 (+25)	3	3	trailed by 4 (1st-18:37)
vs. Indiana State	37-18 (+19)	38-32 (+6)	10-7 (+3)	18-7 (+11)	17-38 (-21)	11	6	led by 11 (1st-12:35)
vs. Rice	13-23 (-10)	14-30 (-16)	10-17 (-7)	3-5 (-2)	29-19 (+10)	3	10	led by 6 (1st-15:40)
at Sacred Heart	11-19 (-8)	34-42 (-8)	10-12 (-2)	10-16 (-6)	22-25 (-3)	3	1	led by 5 (1st-18:54)
SAINT PETER'S	16-18 (-2)	28-24 (+4)	16-12 (+4)	11-4 (+7)	6-8 (-2)	10	3	trailed by 3 (1st-16:48)
at Colgate	27-12 (+15)	40-26 (+14)	12-9 (+3)	18-21 (-3)	23-15 (+8)	5	8	trailed by 3 (1st-18:16)
HARVARD	20-14 (+6)	38-22 (+16)	15-9 (+6)	14-11 (+3)	30-19 (+11)	9	3	led by 6 (2nd-10:11)
MARIST	20-16 (+4)	22-32 (-10)	11-6 (+5)	7-11 (-4)	25-24 (+1)	10	4	led by 5 (2nd-16:13)
at Siena								

SIENA SAINTS ROSTER AND STATISTICS

Roster

No.	Name	Cl.	Pos.	Ht.	Wt.	Hometown / High School
0	Justice Shoats	Jr.	G	5-11	175	Wilkes-Barre, PA / Holy Redeemer / Lock Haven
1	Chris Torres	Fr.	G	6-2	175	Suffern, NY / Millbrook
2	Bralyn Smith	So.	G	6-5	175	Grand Prairie, TX / St. Benedict's Prep (NJ)
3	Major Freeman	Jr.	G	6-3	190	Atlanta, GA / Archer / Spartanburg Methodist JC
5	Myles Wilmoth	Gr.	F	6-10	220	Chestnut Ridge, NY / St. Andrew's (RI) / Hofstra
7	Tajae Jones	Fr.	F	6-8	205	Waterbury, CT / Long Island Lutheran (NY)
8	Mosi Clayton	So.	G	6-1	180	Brooklyn, NY / Believe Prep (SC)
11	Michael Ojo	So.	F	6-7	210	Virginia Beach, VA / Moravian Prep (GA)
12	Reid Ducharme	Fr.	G	6-7	190	Milton, MA / Brewster Academy (NH) / Xavier
13	Peter Carey	So.	C	6-11	205	Sunderland, MA / Northfield Mount Hermon / Syracuse /
14	Gavin Doty	Fr.	G	6-5	185	Fulton, NY / Fulton
15	Luke Cecchi	Gr.	G	6-2	185	Cazenovia, NY / Tyburn Academy / Thomas Aquinas College (MA)
20	Kyle Winters	So.	G	6-3	200	Corte Madera, CA / New Hampton School (NH)
21	Brendan Coyle	Jr.	F	6-7	205	Niskayuna, NY / Cushing Academy (MA)
22	Devin Brafford	Fr.	C	7-1	205	Waynesville, NC / PHHoenix Prep (AZ)
24	Cooper Nadler	Fr.	G	6-5	195	Lake George, NY / Glens Falls
44	Marcus Jackson	Jr.	G	6-2	185	Amsterdam, NY / Cushing Academy (MA) / UAlbany

Head Coach: Gerry McNamara (Syracuse '06), first season

Assistant Coach: Ben Lee (Union '19)

Assistant Coach: Ryan Blackwell (Syracuse '00)

Assistant Coach: Arinze Onuaku (Syracuse '10)

Director of Operations: Ryan Beaury (Syracuse '21)

Spec. Asst. to the H. Coach: Brian Beaury (Saint Rose '82)

No.	Player				Total		3-Point		F-Throw		Rebounds											
		GP-GS	MIN	AVG	FG-FGA	FG%	3FG-3FGA	3FG%	FT-FTA	FT%	OFF	DEF	TOT	AVG	PF	DQ	A	TO	BLK	STL	PTS	AVG
3	FREEMAN, Major	14-14	490:26	35.0	74-171	.433	30-89	.337	30-40	.750	14	41	55	3.9	17	0	28	35	2	16	208	14.9
0	SHOATS, Justice	14-7	480:06	34.3	72-179	.402	10-27	.370	52-77	.675	10	29	39	2.8	23	0	56	47	8	18	206	14.7
21	COYLE, Brendan	14-14	454:35	32.5	48-115	.417	40-99	.404	20-27	.741	13	48	61	4.4	36	0	9	13	2	10	156	11.1
44	JACKSON, Marcus	14-14	362:20	25.9	27-61	.443	7-21	.333	29-41	.707	16	45	61	4.4	38	4	29	18	7	12	90	6.4
13	CAREY, Peter	14-14	213:21	15.2	34-54	.630	0-0	.000	16-21	.762	22	21	43	3.1	35	3	15	16	20	7	84	6.0
14	DOTY, Gavin	14-0	227:01	16.2	28-61	.459	5-20	.250	23-31	.742	11	34	45	3.2	19	0	7	5	0	6	84	6.0
12	DUCHARME, Reid	13-7	166:20	12.8	16-53	.302	8-37	.216	8-10	.800	1	12	13	1.0	14	0	3	7	2	6	48	3.7
5	WILMOTH, Myles	14-0	227:22	16.2	13-37	.351	4-10	.400	12-14	.857	22	26	48	3.4	28	1	6	13	15	9	42	3.0
22	BRAFFORD, Devin	5-0	41:44	8.3	5-13	.385	1-6	.167	3-5	.600	1	4	5	1.0	6	0	2	2	2	1	14	2.8
7	JONES, Tajae	14-0	150:48	10.8	13-31	.419	1-6	.167	11-17	.647	13	21	34	2.4	17	0	4	7	5	2	38	2.7
20	WINTERS, Kyle	4-0	21:09	5.3	2-3	.667	1-2	.500	0-0	.000	1	1	2	0.5	1	0	0	0	0	1	5	1.3
11	OJO, Michael	6-0	48:37	8.1	2-8	.250	1-5	.200	0-1	.000	2	3	5	0.8	9	0	1	1	3	0	5	0.8
2	SMITH, Bralyn	3-0	16:12	5.4	0-2	.000	0-1	.000	2-2	1.000	0	1	1	0.3	0	0	0	1	0	1	2	0.7
Team											16	23	39					8				
Total		14	2900		334-788	.424	108-323	.334	206-286	.720	142	309	451	32.2	243	8	160	173	66	89	982	70.1
Opponents		14	2900		357-776	.460	103-276	.373	198-267	.742	120	339	459	32.8	268	8	178	171	44	89	1015	72.5

LAST TIME OUT... (MARIST 70, IONA 65 • JAN. 3, 2025)



Official Basketball Box Score - Final

Marist at Iona

01/03/25 Hynes Center, New Rochelle

2024-25 Men's Basketball

Game Time: 7:00 PM

Game Duration: 2:07

Attendance: 1,702

Officials: Mike Roberts, Ed Corliss, Michael Kitts

Marist - 70			Record: 10-2 (3-0)														
NO. Name		Min	FG M-A	3P M-A	FT M-A	Rebounds			Fouls		TP	AS	TO	ST	Blocks		+/-
						OR	DR	TOT	PF	FD					BS	BA	
11	Jaden Daughtry	F 25:34	2-5	0-1	1-2	2	4	6	4	1	5	1	1	0	1	0	6
24	Jackson Price	F 20:59	3-7	2-5	0-1	1	2	3	3	2	8	2	1	0	0	0	-2
0	Jadin Collins-Roberts	G 36:00	4-8	0-2	0-0	0	4	4	2	4	8	5	4	2	0	0	-2
5	Josh Pascarelli	G 37:00	4-8	2-4	6-6	1	4	5	1	4	16	3	4	2	0	0	1
13	Elijah Lewis	G 25:57	3-6	1-1	2-3	0	5	5	5	4	9	3	5	1	1	1	11
2	Caleb Mackrey	19:53	2-4	2-4	2-2	0	0	0	1	1	8	1	2	0	0	0	6
25	Tarik Watson	08:00	0-1	0-0	2-3	0	1	1	1	2	2	1	1	0	1	0	-3
10	Trace Salton	14:26	1-2	0-0	0-0	0	0	0	0	1	2	0	1	1	0	0	-1
1	Jason Schofield	11:01	5-7	0-0	2-2	1	2	3	2	1	12	2	1	1	0	0	10
4	Travis Roberts	01:11	0-0	0-0	0-0	0	0	0	0	0	0	0	0	0	0	0	-1
Team						2	3	5			0			3			
Totals			24-48	7-17	15-19	7	25	32	19	20	70	18	23	7	3	1	5

Shooting By Period			
1 <sup>st</sup>	FG%	10-23	43.5%
	3PT%	6-10	60.0%
	FT%	10-11	90.9%
2 <sup>nd</sup>	FG%	14-25	56.0%
	3PT%	1-7	14.3%
	FT%	5-8	62.5%
GM	FG%	24-48	50.0%
	3PT%	7-17	41.2%
	FT%	15-19	78.9%

Dead Ball Rebounds: 1, 1

Technical Fouls::NONE

Iona - 65			Record: 4-10 (1-2)														
NO.	Name	Min	FG M-A	3P M-A	FT M-A	Rebounds			Fouls		TP	AS	TO	ST	Blocks		+/-
						OR	DR	TOT	PF	FD					BS	BA	
4	Clarence Rupert	F 17:26	3-5	0-1	0-0	1	2	3	1	0	6	3	1	1	0	0	-15
33	Jalen Barr	F 15:48	1-2	0-0	0-0	0	3	3	2	1	2	0	2	0	0	0	1
0	James Patterson	G 15:49	1-9	1-4	2-2	1	2	3	4	2	5	1	2	3	0	1	-9
3	DeJour Reaves	G 28:38	4-12	3-6	6-7	2	1	3	4	5	17	0	2	0	0	0	-2
8	Christian Winborne	G 24:44	3-9	1-3	3-4	2	1	3	3	3	10	3	3	3	0	0	-2
2	Adam Njie Jr.	29:37	1-9	0-3	0-2	2	0	2	1	1	2	1	3	4	0	1	-13
24	Justin Menard	27:45	2-3	1-1	3-3	0	1	1	1	2	8	6	0	0	1	0	3
32	Yaphet Moundi	22:32	3-7	0-0	4-6	1	7	8	2	4	10	2	3	2	0	1	10
25	Kernan Bundy	17:41	2-4	1-2	0-0	1	2	3	2	1	5	1	0	0	0	0	2
Team						5	1	6			0			0			
Totals			20-60	7-20	18-24	15	20	35	20	19	65	17	16	13	1	3	-5

Shooting By Period			
1 <sup>st</sup>	FG%	13-28	46.4%
	3PT%	6-13	46.2%
	FT%	5-8	62.5%
2 <sup>nd</sup>	FG%	7-32	21.9%
	3PT%	1-7	14.3%
	FT%	13-16	81.3%
GM	FG%	20-60	33.3%
	3PT%	7-20	35.0%
	FT%	18-24	75.0%

Dead Ball Rebounds: 5, 0

Technical Fouls::NONE

	MARIST	IONA
Biggest lead	9 (2 <sup>nd</sup> 9:04)	5 (2 <sup>nd</sup> 16:13)
Best Scoring Run	8(2 <sup>nd</sup> 13:41)	7(2 <sup>nd</sup> 19:44)
Lead Changes	10	
Times Tied	4	
Time with Lead	28:39	08:22

Points from	MARIST	IONA
Turnovers	16	20
Paint	32	22
Second Chance	6	11
Fast Breaks	11	7
Bench	24	25

Period by Period Scoring			
	1st	2nd	TOT
MARIST	36	34	70
IONA	37	28	65

IONA PERFORMERS

- Dejour Reaves scored 11 of his 17 points in the first 4:14 of the contest - the Gaels first 11 of the game. He connected on three three-pointers and had three rebounds.
- Yaphet Moundi posted 10 points and a game-high eight rebounds adding two assists and two steals.
- Christian Winborne - in his third game of the season for the Gaels - reached 10 points for the first time in Maroon & Gold. He had three rebounds, three assists and three steals.
- Justin Menard posted eight points and a season-best six assists.

THE OPPONENT

- Josh Pascarelli posted 16 points on eight attempts from the field, going 6-for-6 from the line with two three pointers.
- Jason Schofield had 12 points off the bench with five boards and two assists.
- Jadin Collins-Roberts led with five assists and Jaden Daughtry had six rebounds for the visitors.

TEAM STATISTICS

- Marist out shot the Iona 50.0%-33.3% for the game with a second half advantage of 56.0%-21.9%.
- The Gaels held a 35-22 rebounding advantage including 15 offensive boards and a 11-6 lead in second chance points.
- Iona also won the assist/turnover battle, posting 17 assists with 16 turnovers to Marist's 18 assists and 24 giveaways.



LAST TIME VS. SIENA... (IONA 68, SIENA 54 • MAR. 9, 2024)



Official Basketball Box Score - Final  
**Siena at Iona**  
03/09/24 Hynes Center, New Rochelle  
2023-24 Men's Basketball

Game Time: 1:00 PM  
Game Duration: 2:03  
Attendance: 1,884

Officials: Mike Nardone, Scott Gooden, Randall Wells

Siena - 54                      Record: 4-27 (3-17)

NO. Name		Min	FG M-A	3P M-A	FT M-A	Rebounds			Fouls		TP	AS	TO	ST	Blocks		+/-	
						OR	DR	TOT	PF	FD						BS	BA	
5	Giovanni Emejuru	F	18:00	4-5	0-0	3-4	2	3	5	1	2	11	0	1	0	0	0	-3
11	Michael Ojo	F	10:59	1-3	1-1	0-0	2	1	3	0	0	3	0	0	0	0	2	-4
21	Brendan Coyle	F	23:31	1-5	1-5	2-2	0	3	3	1	2	5	2	1	1	0	0	-11
13	Kyle Winters	G	34:38	3-7	1-4	1-2	0	2	2	2	2	8	2	6	1	0	0	-13
15	Mason Courtney	G	31:14	0-4	0-4	0-0	1	2	3	1	2	0	5	1	0	1	0	-6
12	Sveinn Birgisson		12:55	2-2	1-1	3-3	0	1	1	1	3	8	0	1	0	0	0	-4
20	Killian Gribben		17:13	0-2	0-1	2-2	2	1	3	3	2	2	0	2	0	2	0	-13
2	Bralyn Smith		25:48	1-5	0-3	0-0	0	2	2	2	1	2	2	0	0	0	0	-11
3	Michael Eley		20:45	7-15	1-5	0-0	0	3	3	3	2	15	0	0	0	0	1	-3
34	Max Frazier		03:45	0-0	0-0	0-0	0	1	1	0	0	0	0	0	0	0	0	0
33	Steven Lazar		01:12	0-1	0-0	0-0	0	0	0	0	0	0	0	0	0	0	0	-2
Team						1	5	6			0			1				
Totals				19-49	5-24	11-13	8	24	32	14	16	54	11	13	2	3	3	-14

Shooting By Period			
1st	FG%	11-26	42.3%
	3PT%	4-16	25.0%
	FT%	0-0	0%
2nd	FG%	8-23	34.8%
	3PT%	1-8	12.5%
	FT%	11-13	84.6%
GM	FG%	19-49	38.8%
	3PT%	5-24	20.8%
	FT%	11-13	84.6%

Dead Ball Rebounds: 0, 0

Technical Fouls::NONE

Iona - 68                      Record: 15-16 (10-10)

				FG	3P	FT	Rebounds			Fouls		TP	AS	TO	ST	Blocks		+/-
NO.	Name		Min	M-A	M-A	M-A	OR	DR	TOT	PF	FD					BS	BA	
1	Wheza Panzo	F	38:15	2-9	2-9	2-2	0	4	4	1	1	8	1	0	2	0	0	12
55	Osborn Shema	F	31:54	2-4	1-3	0-0	0	3	3	1	1	5	1	0	0	3	0	17
3	Jeremiah Quigley	G	30:36	5-11	1-3	2-2	1	4	5	3	3	13	3	2	0	0	2	10
5	Joel Brown	G	23:56	4-7	1-2	1-6	2	4	6	4	6	10	4	0	3	0	0	14
7	Idan Tretout	G	32:59	8-19	3-10	0-0	1	1	2	1	0	19	0	2	0	0	1	8
4	Jean Aranguren		26:22	3-6	0-1	4-4	2	1	3	3	3	10	3	0	2	0	0	1
11	Sultan Adewale		06:09	0-1	0-0	0-0	1	0	1	2	0	0	0	0	1	0	0	-5
13	Alex Bates IV		02:39	0-0	0-0	0-0	0	0	0	0	0	0	0	0	0	0	0	4
0	Isaac Brice		07:10	1-2	1-1	0-0	1	1	2	1	0	3	0	1	0	0	0	9
Team							4	6	10			0		1				
Totals				25-59	9-29	9-14	12	24	36	16	14	68	12	6	8	3	3	14

Shooting By Period			
1st	FG%	12-30	40.0%
	3PT%	4-12	33.3%
	FT%	4-5	80%
2nd	FG%	13-29	44.8%
	3PT%	5-17	29.4%
	FT%	5-9	55.6%
GM	FG%	25-59	42.4%
	3PT%	9-29	31.0%
	FT%	9-14	64.3%

Dead Ball Rebounds: 3, 0

Technical Fouls::NONE

	SIE	ION	Points from	SIE	ION	Period by Period Scoring			
Biggest lead	0 (1 <sup>st</sup> 20:00)	16 (2 <sup>nd</sup> 6:41)	Turnovers	4	13		1st	2nd	TOT
Best Scoring Run	8 (1 <sup>st</sup> 15:15)	8 (1 <sup>st</sup> 17:05)	Paint	20	28	SIE	26	28	54
Lead Changes	0		Second Chance	1	14	ION	32	36	68
Times Tied	3		Fast Breaks	13	9				
Time with Lead	00:00	37:25	Bench	27	13				

IONA PERFORMERS

- Idan Tretout led all scorers with 19 points, shooting 8-of-19 from the field with three long distance connections.
- Jeremiah Quigley posted 13 points, with five rebounds and three assists.
- Joel Brown extended his career-long double-digit scoring stretch to five games with a 10 point effort. He stuffed the stat sheet and led the Gaels with six rebounds, four assists and three steals.
- Jean Aranguren had 10 points, three rebounds, three assists and two steals.
- Wheza Panzo posted eight points and four rebounds and Shema had five points, three boards and three blocks.

THE OPPONENT

- Michael Eley led the Saints with 14 points off the bench.
- Giovanni Emejuru posted 11 points and five boards.
- Mason Courtney led with five assists.

TEAM STATS

- The Gaels outshot the Saints 42.4%-38.8% and 9-5 on three-point makes.
- Iona also had a 36-32 advantage on the boards, including 12-8 on the offensive glass and 14-1 on second chance points.
- Iona had 12 assists to just six turnovers while Siena recorded 11 and 14.

- The home team also led 13-4 on points off turnovers.
- The 60 total possessions in the game according to KenPom.com were the fewest in an Iona game this season.

NOTABLE NUGGETS

- The Gaels swept the regular season series from the Saints for the first time since 2014-15. Iona has won a regular season or tournament title in seven of the eight seasons since, split the series in those seven years and fell in both games in 2019-20. The two teams did not meet in the regular season in 2020-21 due to COVID scheduling.
- Panzo has now hit 86 three-point field goals, the seventh-highest single-season total in program history. He is eight away from fifth place and 10 away from third.
- Brown also entered the single season Top 10 in steals, tying Iona Hall of Famer Kevin Hamilton's 63 steals in 1979-80 in the No. 8 slot. He is just the third Gael to enter the Top 10 this century joining Rickey Soliver in 2005-06 (84, first) and Rickey McGill from 2016-17 (62, 10th) and 2018-19 (78, third).

# IONA GAELS (4-10, 1-2 MAAC)



RECORD	THIS YR	LAST YR	STATS	IONA	OPPONENT	UPCOMING SCHEDULE		
OVERALL	4-10	16-17	FG%	38.8%	47.7%	1/10	at Fairfield*	7 p.m. ESPN+
MAAC	1-2	10-10	FT%	66.3%	72.8%	1/12	QUINNIPIAC*	1 p.m. ESPN+
HOME	2-4	9-5	3FG%	29.8%	37.7%	1/16	CANISIUS*	7 p.m. ESPN+
ROAD	1-4	5-8	POINTS	66.5	73.1	1/23	at Rider*	7 p.m. ESPN+
VS. SIE	0-0	2-0	REBOUNDS	37.1	32.7	1/25	SIENA*	1 p.m. ESPN+
LAST5	2-3	3-2	TURNOVERS	16.1	17.0	1/31	at Manhattan*	7 p.m. ESPN+

0	<b>James PATTERSON</b> Jr. • 6-7 • 200 • Richmond, VA		<ul style="list-style-type: none"> <li>Averaging 10.5 points and 7.7 rebounds in last six games.</li> <li>Goes by nickname "Biggie"</li> <li>New York MET Writers DII Player of the Year, ECC Player of the Year.</li> <li>Two time All-ECC First Team selection and 2023 ECC Rookie to the Year.</li> </ul>			PRESEASON ALL-MAAC 2nd TEAM
	CAREER HIGH P-R-A 41-15-7	10.0 PPG 6.1 RPG 0.8 APG 33.9% FG 25.0% 3FG 74.4% FT				LAST GAME
						5 pts, 3 reb, 1 ast 3 stl, 1-9 FG, 1 3FG
1	<b>Jacob HOGARTH</b> (HOE-garth) Fr. • 6-9 • 210 • Brooklyn, NY		<ul style="list-style-type: none"> <li>Early signee in Fall 2023.</li> <li>Versatile defender capable of altering shot and forcing turnovers.</li> <li>Moves well and is very strong in the post.</li> <li>Played at Archbishop Stepinac for his first two years.</li> </ul>			
	CAREER HIGH P-R-A 4-5-1	1.3 PPG 1.4 RPG 0.3 APG 35.3% FG 0.0% 3FG 50.0% FT				LAST GAME
						DNP
2	<b>Adam NJIE JR.</b> (JYE) Fr. • 6-3 • 175 • Bronx, NY		<ul style="list-style-type: none"> <li>Averaing 12.3 ppg in last seven games.</li> <li>One of Iona's highest rated freshman guard recruits in program history.</li> <li>CSHAA product out from Cardinal Hayes High School in the Bronx.</li> </ul>			MAAC ROOKIE OF THE WEEK (11/11)
	CAREER HIGH P-R-A 21-6-6	10.9 PPG 2.6 RPG 3.0 APG 36.6% FG 27.7% 3FG 61.8% FT				LAST GAME
						2 pts, 2 reb, 1 ast 4 stl, 1-9 FG
3	<b>DeJour REAVES</b> (dah-ZHOR) Sr. • 6-0 • 170 • Syracuse, NY		<ul style="list-style-type: none"> <li>Goes by nickname "DaeDae"</li> <li>Iona's top scorer and No. 4 in MAAC</li> <li>Named 2024-25 tri-captain with Clarence Rupert and Jalen Barr.</li> <li>Averaged 14.9 points, 3.5 rebounds, 1.4 assists, 38 3FG%, 1.5 makes per game in one season at Northern Colorado.</li> <li>2024 All-Big Sky Third Team and Big Sky Sixth Man of the Year.</li> </ul>			PRESEASON ALL-MAAC 1ST TEAM TEAM CAPTAIN
	CAREER HIGH P-R-A 30-9-6	16.9 PPG 4.7 RPG 1.6 APG 42.3% FG 35.1% 3FG 86.8% FT				LAST GAME
						17 pts, 3 reb, 0 ast 4-12 FG, 3 3FG
4	<b>Clarence RUPERT</b> (ROO-pert) Sr. • 6-8 • 240 • Philadelphia, PA		<ul style="list-style-type: none"> <li>Named 2024-25 tri-captain with Dejour Reaves and Jalen Barr.</li> <li>Averaged 7.5 points, 5.7 rebounds as a junior at Southern Illinois.</li> <li>Played freshman season at Saint Peter's and was instrumental in Elite 8 run.</li> <li>Vocal leader for the 2024-25 Gaels.</li> </ul>			PRESEASON ALL-MAAC 3RD TEAM TEAM CAPTAIN
	CAREER HIGH P-R-A 20-11-5	7.1 PPG 4.6 RPG 1.9 APG 46.2% FG 28.6% 3FG 59.4% FT				LAST GAME
						6 pts, 3 reb, 3 ast 3-5 FG
7	<b>Luke JUNGERS</b> (JUNG-ers) Jr. • 6-9 • 220 • Omaha, NE		<ul style="list-style-type: none"> <li>Averaged 7.0 points in 32 games as a freshman at Omaha.</li> <li>Injured most of his sophomore season.</li> <li>Shot 38 3FG% with 1.3 makes per game in two years.</li> <li>Poured in a career-high 27 points vs. South Dakota as a freshman at Omaha.</li> </ul>			
	CAREER HIGH P-R-A 27-6-3	2.7 PPG 0.7 RPG 0.4 APG 35.7% FG 34.6% 3FG 25.0% FT				LAST GAME
						DNP
8	<b>Christian WINBORNE</b> Jr. • 6-2 • 185 • Baltimore, MD		<ul style="list-style-type: none"> <li>Posted a season-best 10 points on Friday vs. Marist.</li> <li>Made season debut at Colgate two games ago.</li> <li>Averaged 6.0 points, 1.1 assists, 1.0 steals in 22.3 minutes per game as a freshman at St. Joseph's</li> <li>Had his career-high point effort of 19 vs. Tobin Anderson's FDU squad.</li> </ul>			
	CAREER HIGH P-R-A 19-5-4	6.7 PPG 2.3 RPG 1.7 APG 31.6% FG 16.7% 3FG 87.5% FT				LAST GAME
						10 pts, 3 reb, 3 ast 3 stl, 3-9 FG, 1 3FG
10	<b>Comeh EMUOBOR</b> (CO-may eh-MOE-bore) So. • 6-5 • 205 • Raleigh, NC		<ul style="list-style-type: none"> <li>Earned starts in vs. Rice and at Sacred Heart.</li> <li>Enters his second season in Division I after competing for UCF as a freshman.</li> <li>3-star wing out of high school.</li> <li>Appeared in 10 games as a freshman at UCF in the Big 12.</li> </ul>			
	CAREER HIGH P-R-A 11-8-2	2.6 PPG 2.4 RPG 0.5 APG 29.5% FG 10.0% 3FG 46.7% FT				LAST GAME
						DNP

<b>12</b>	<b>Josh MICHIGAN</b> Fr. • 6-4 • 195 • Brick, NJ	<ul style="list-style-type: none"><li>Made season debut vs. Rice in the Bahamas.</li><li>Scored eight points of the bench at Sacred Heart.</li><li>Rookie walk-on from the New Jersey shore.</li><li>Played scholastically for Brick Memorial High School and Compass Academy in postgrad season.</li></ul>	
CAREER HIGH P-R-A			LAST GAME
8-3-1	4.0 PPG 2.5 RPG 0.5 APG 100.0% FG 0-0 3FG 0-0 FT		DNP
<b>23</b>	<b>JoJo WALLACE</b> Fr. • 6-3 • 175 • Milford, CT	<ul style="list-style-type: none"><li>Early signee in Fall 2023</li><li>A pure scorer and another three-level scorer</li><li>Great in transition and finishes well at the rim with both hands.</li><li>Son of former Syracuse standout and New York Knick draft pick John Wallace</li></ul>	
CAREER HIGH P-R-A			LAST GAME
7-3-0	3.0 PPG 1.2 RPG 0.0 APG 30.8% FG 20.0% 3FG 0-0 FT		DNP
<b>24</b>	<b>Justin MENARD</b> Fr. • 6-3 • 175 • Higganum, CT	<ul style="list-style-type: none"><li>Averaging 6.3 ppg, 2.6 apg, 37.0% 3FG in last eight games after 1.0 ppg, 0.3 apg, 25.0% 3FG in first six games.</li><li>Has great size for the point guard position and can score from all three levels.</li><li>Iona alums that played at St. Thomas More: Anthony Bruin, Tre Bowman, E.J. Crawford, and A.J. English.</li></ul>	
CAREER HIGH P-R-A			LAST GAME
13-2-6	4.8 PPG 0.5 RPG 2.0 APG 34.0% FG 35.5% 3FG 88.9% FT		8 pts, 1 reb, 6 ast 2-3 FG, 1 3FG
<b>25</b>	<b>Kernan BUNDY</b> (CURR-nan) Jr. • 6-3 • 190 • Overland Park, KS	<ul style="list-style-type: none"><li>Returned to lineup at Colgate after missing three games due to injury.</li><li>Averaged 9.8 points, 3.6 rebounds and 2.1 assists in 68 career games at perennial JUCO national contender Hutchison Community College.</li></ul>	
CAREER HIGH P-R-A			LAST GAME
8-8-1	4.2 PPG 3.8 RPG 0.5 APG 43.8% FG 46.2% 3FG 100% FT		5 pts, 3 reb, 1 ast 2-4 FG, 1 3FG
<b>32</b>	<b>Yaphet MOUNDI</b> (ya-FET MOON-dee) Jr. • 6-8 • 205 • Paris, France	<ul style="list-style-type: none"><li>#26 ranked JUCO joining recent Iona Top 30 recruits Daniss Jenkins #3, Greg Gordon #16, Berrick Jeanlouis #27 and Osborn Shema #29</li><li>Averaged 13.7 points, 10.1 rebounds with 54.2 FG% in 62 games at Panola College (JUCO)</li></ul>	
CAREER HIGH P-R-A			LAST GAME
16-18-2	7.6 PPG 6.4 RPG 0.7 APG 50.0% FG 0-0 3FG 47.5% FT		10 pts, 8 reb, 2 ast 3-7 FG
<b>33</b>	<b>Jalen BARR</b> (JAY-len) Sr. • 6-4 • 185 • Charlotte, NC	<ul style="list-style-type: none"><li>Came off bench at Colgate after starting five previous games.</li><li>Named 2024-25 tri-captain with Clarence Rupert and Dejour Reaves.</li><li>Averaged 8.8 points, 6.7 rebounds, 2.0 assists as a red shirt junior at Flagler College</li><li>Two time All-Peach Belt Conference team selection and two-time PBC Defender of the Year</li></ul>	TEAM CAPTAIN
CAREER HIGH P-R-A			LAST GAME
22-19-5	2.2 PPG 2.6 RPG 0.7 APG 30.4% FG 0.0% 3FG 57.1% FT		2 pts, 3 reb, 0 ast 1-2 FG

### MAAC TEAM STATS LEADERBOARD

Scoring Offense	10th	66.5	3FG Made	13th	6.0	Turnover Margin	4th	+0.9
Scoring Defense	8th	73.1	FT Pct.	12th	.663	Turnovers	12th	16.2
Scoring Margin	11th	-6.6	Reb. Offense	5th	37.1	<b>TURNOVERS FORCED</b>	<b>1ST</b>	<b>16.5</b>
FG Pct.	13th	.388	Reb. Defense	2nd	32.7	Ast./TO Ratio	13th	0.7
FG Pct. Defense	11th	.477	<b>OFFENSIVE REB.</b>	<b>1ST</b>	<b>16.4</b>	Blocks	10th	2.6
3FG Pct.	11th	.298	Defensive Reb.	12th	20.8	Assists	11th	11.3
3FG Pct. Defense	13th	.377	<b>REB. MARGIN</b>	<b>1ST</b>	<b>+4.4</b>	<b>STEALS</b>	<b>1ST</b>	<b>10.0</b>

### MAAC INDIVIDUAL STATS LEADERBOARD

<b>Justin Menard</b>	<b>Adam Njie Jr.</b>	<b>James Patterson</b>	<b>Dejour Reaves</b>
3-Point FG Pct 23rd .355	Scoring 25th 10.9	Rebounding 15th 6.1	Scoring 4th 16.9
	Assists 10th 3.0	Free Throw Pct 19th .744	Rebounding 25th 4.7
<b>Yaphet Moundi</b>	Steals 24th 1.1	Steals 4th 1.9	Free Throw Pct 3rd .868
Rebounding 9th 6.4	A/T Ratio 10th 1.0		Steals 2nd 2.3
Steals 12th 1.4	Minutes Played 22nd 30.1		3-Point FG Pct 25th .351
Blocked Shots 13th .9			3-Point FG Made 13th 1.9
			Minutes Played 5th 34.2



MAAC STATISTICS

Game Records

Record	Overall	Home	Away	Neutral
ALL GAMES	1-2	1-1	0-1	0-0
CONFERENCE	1-2	1-1	0-1	0-0
NON-CONFERENCE	0-0	0-0	0-0	0-0

Score by Periods

Team	1st	2nd	OT	TOT
Iona	95	101	0	196
Opponents	106	110	0	216

Team Box Score

No.	Player				Total		3-Point		F-Throw		Rebounds													
		GP-GS	MIN	AVG	FG-FGA	FG%	3FG-3FGA	3FG%	FT-FTA	FT%	OFF	DEF	TOT	AVG	PF	DQ	A	TO	BLK	STL	PTS	AVG		
3	REAVES, Dejour	3-3	96:37	32.2	15-36	.417	6-13	.462	17-19	.895	3	8	11	3.7	8	0	4	2	0	4	53	17.7		
0	PATTERSON, James	3-2	62:39	20.9	9-28	.321	3-10	.300	10-12	.833	11	7	18	6.0	7	0	3	10	1	7	31	10.3		
8	WINBORNE, Christian	1-1	24:44	24.7	3-9	.333	1-3	.333	3-4	.750	2	1	3	3.0	3	0	3	3	0	3	10	10.0		
12	MICHIGAN, Josh	1-0	19:06	19.1	4-4	1.000	0-0	.000	0-0	.000	1	2	3	3.0	2	0	1	0	0	0	8	8.0		
2	NJIE JR., Adam	3-2	84:22	28.1	8-32	.250	1-10	.100	5-9	.556	2	3	5	1.7	4	0	3	11	0	4	22	7.3		
4	RUPERT, Clarence	3-2	62:45	20.9	6-12	.500	0-2	.000	3-8	.375	9	4	13	4.3	6	0	9	3	2	1	15	5.0		
24	MENARD, Justin	3-0	65:49	21.9	4-9	.444	3-6	.500	4-5	.800	0	3	3	1.0	4	0	11	3	1	3	15	5.0		
25	BUNDY, Kernan	1-0	17:41	17.7	2-4	.500	1-2	.500	0-0	.000	1	2	3	3.0	2	0	1	0	0	0	5	5.0		
32	MOUNDI, Yaphet	3-1	59:25	19.8	4-13	.308	0-0	.000	7-11	.636	3	13	16	5.3	5	0	4	9	3	5	15	5.0		
33	BARR, Jalen	3-3	53:15	17.7	4-8	.500	0-1	.000	4-6	.667	2	10	12	4.0	10	1	1	2	2	1	12	4.0		
10	EMUOBOR, Comeh	2-1	25:06	12.6	2-7	.286	0-1	.000	1-1	1.000	3	2	5	2.5	1	0	1	3	0	0	5	2.5		
7	JUNGERS, Luke	2-0	14:53	7.4	1-4	.250	1-4	.250	0-0	.000	0	1	1	0.5	7	0	0	4	0	1	3	1.5		
1	HOGARTH, Jacob	2-0	13:38	6.8	1-4	.250	0-0	.000	0-0	.000	1	2	3	1.5	0	0	0	0	0	0	2	1.0		
Team											10	5	15					4						
Total		3	600		63-170	.371	16-52	.308	54-75	.720	48	63	111	37.0	59	1	41	54	9	29	196	65.3		
Opponents		3	600		71-156	.455	22-63	.349	52-73	.712	33	69	102	34.0	58	2	46	55	8	19	216	72.0		

Team Statistics

	IONA	OPP
Scoring	196	216
Points per game	65.3	72.0
Scoring margin	-6.7	-
Field goals-att	63-170	71-156
Field goal pct	.371	.455
3 point fg-att	16-52	22-63
3-point FG pct	.308	.349
3-pt FG made per game	5.3	7.3
Free throws-att	54-75	52-73
Free throw pct	.720	.712
F-Throws made per game	18.0	17.3
Rebounds	111	102
Rebounds per game	37.0	34.0
Rebounding margin	+3.0	-
Assists	41	46
Assists per game	13.7	15.3
Turnovers	54	55
Turnovers per game	18.0	18.3
Turnover margin	+0.3	-
Assist/turnover ratio	0.8	0.8
Steals	29	19
Steals per game	9.7	6.3
Blocks	9	8
Blocks per game	3.0	2.7
Winning streak	0	-
Home win streak	0	-
Attendance	3312	1126
Home games-Avg/Game	2-1656	1-1126
Neutral site-Avg/Game	-	0-0

Team Results

Date	Opponent		Score	Att.
12/06/2024	at Sacred Heart	L	59-83	1126
12/08/2024	Saint Peter's	W	72-63	1610
01/03/2025	Marist	L	65-70	1702



# IONA GAELS BASKETBALL

## ROSTER / QUICK FACTS

### NUMERICAL

No.	Name	Cl.	Pos.	Ht.	Wt.	Hometown / Last School
0	James Patterson	Jr.	G/F	6-7	200	Richmond, VA / Church Hill Academy / STAC
1	Jacob Hogarth	Fr.	F	6-9	210	Brooklyn, NY / South Kent School (CT)
2	Adam Njie Jr.	Fr.	G	6-3	175	Bronx, NY / Cardinal Hayes
3	Dejour Reaves	Sr.	G	6-0	170	Syracuse, NY / Northern Colorado
4	Clarence Rupert	Sr.	F	6-8	240	Philadelphia, PA / Southern Illinois
5	Tyruse Boock	Jr.	G	6-3	180	New York, NY / Mohawk Valley CC
7	Luke Jungers	Jr.	F	6-9	220	Omaha, NE / Nebraska-Omaha
8	Christian Winborne	Jr.	G	6-2	185	Baltimore, MD / Saint Joseph's (PA)
10	Comeh Emuobor	So.	G	6-5	205	Raleigh, NC / UCF
12	Josh Michigan	Fr.	G	6-4	195	Brick, NJ / Compass Academy (GA)
15	Connor Horan	Fr.	F	6-8	230	Fairfax, VA / Blue Ridge School
23	JoJo Wallace	Fr.	G	6-3	175	Milford, CT / South Kent School
24	Justin Menard	Fr.	G	6-3	175	Higganum, CT / St. Thomas More
25	Kernan Bundy	Jr.	G	6-3	190	Overland Park, KS / Hutchison CC
32	Yaphet Moundi	Jr.	F	6-8	205	Paris, France / Panola College (TX)
33	Jalen Barr	Sr.	G/F	6-4	185	Charlotte, NC / Flagler College

**Head Coach:** Tobin Anderson (Wesleyan '95, Florida State '96MA), second season

**Assistant Coaches:** Tom Bonacum (Ramapo '18), Kam Murrell (St. Thomas Aquinas '19),  
Patrick Wallace (Charleston Southern '17), Kyle Washington (Cincinnati '18)

**Director of Operations:** Ray Savage (Staten Island '19)

**Director of Analytics/Player Personnel:** Luke Testani (Michigan '20)

**Graduate Managers:** Parker Weiss (Iona '23), Pat Buckley (Catholic '23), Jules LeJamtel (Washington '22),  
Robert Gerity (Xavier '24)

**Strength & Conditioning Coach:** Richard Irving (East Stroudsburg '15)

**Athletic Communications Contact:** Brian Beyrer (Iona '01)

### SOCIAL

Twitter	Instagram
@_patt10	@_patt10
@JacobHogarth2	@easymoneyjacob
@2_adamm	@adammm.2
@reaves_dejour	@hoodrichsilk
@CMILLLY4	@1cmilly_
@luke_jungers21	@ljungo.7
@Polothedon__	@polothedon__
@comeh_emuobor	@comeh5
@JoshuaMichigan	@josh_michigan
@ConnorHoran35	@connorhran31
	@jojow44
@just_menard	@justin_menard
@13Kcb	@kernan.bundy
@yaphet_wmoundi	@yaphetmoundi32
@kingbarr23	@jbwitdabuckets

### Coaching Staff (Twitter only):

Tobin Anderson	@andersontobin
Tom Bonacum	@tom_bonacum
Kam Murrell	@kam_murrell
Patrick Wallace	@PWfor3
Ray Savage	@Ray_Savageee
Kyle Washington	@Washingtonk24
Luke Testani	@luketestani
Parker Weiss	@parker_weiss4
Pat Buckley	@PBuckl3y

### BASKETBALL INFORMATION

**First Season** ..... 1940-41 (79 years)

**All-Time Record** ..... 1,286-934 (.579)

**NCAA Appearances** ..... **16**  
(1979, 1980, 1984, 1985, 1998, 2000, 2001, 2006, 2012, 2013,  
2016, 2017, 2018, 2019, 2021, 2023)

**NIT Appearances** ..... **Six**  
(1982, 1983, 1996, 1997, 2014, 2015)

**MAAC Tournament Championships** ..... **14**  
(1982, 1984, 1985, 1998, 2000, 2001, 2006, 2013, 2016, 2017,  
2018, 2019, 2021, 2023)

**MAAC Regular Season Championships** ..... **13**  
(1982-83, 1983-1984, 1984-85, 1995-96, 1996-97, 1997-98, 2000-01,  
2011-12, 2013-14, 2014-15, 2018-19, 2021-22, 2022-23)

**2023-24 Record** ..... 16-17

**2023-24 MAAC Record/Finish** ..... 10-10/7th

**Head Coach** ..... Tobin Anderson

**Record at Iona** ..... 20-27 (.426) / two seasons

**NCAA Record** ..... 435-234 (.650) / 24 seasons

**Assistant Coach** ..... Tom Bonacum

**Assistant Coach** ..... Kam Murrell

**Assistant Coach** ..... Patrick Wallace

**Assistant Coach** ..... Kyle Washington

### SOCIAL MEDIA GUIDE



@IonaGaels, @IonaGaelsMBB, #GaelNation

### BY CLASS:

Seniors - 3	Sophomores - 1
Juniors - 6	Freshmen - 6

### BY STATE:

4	New York
2	Connecticut, North Carolina, Virginia
1	Kansas, Maryland, Nebraska, New Jersey, Pennsylvania
Int'l	France

### BY TENURE:

Returners - 0
Newcomers - 16

### PRONUNCIATION GUIDE:

#	Player	Name	Hometown
1	J. Hogarth	HOE-garth	
2	A. Njie Jr.	JYE	
3	D. Reaves	dah-ZHOR	
4	C. Rupert	ROO-pert	
5	T. Boock	ty-ROOSE BOOK	
7	L. Jungers	JUNG-ers	
10	C. Emuobor	CO-may eh-MOE-bore	
24	J. Menard		HIGG-ah-num
25	K. Bundy	CURR-nan	
32	Y. Moundi	ya-FET MOON-dee	
33	J. Barr	JAY-len	

### QUICK FACTS

Name	Iona University
Location	New Rochelle, NY 10801-1890
Founded	1940
Enrollment (2023-24)	3,134
Nickname	Gaels
Colors	Maroon & Gold
Affiliation	NCAA Division I
Conference	Metro Atlantic Athletic (MAAC)
Home Court (Capacity)	Hynes Center (2,578)
President	Seamus Carey, Ph.D.
Director of Athletics	Matthew Glovaski
Athletic Trainer	Stephanie Carpinello
Strength and Conditioning Coach	Richard Irving
Athletics Phone	(914) 633-2654

### ATHLETIC COMMUNICATIONS

Sr. Associate AD	Brian Beyrer (Iona '01)
Office	(914) 637-2726
Cell	(914) 497-3136
E-mail	bbeyrer@iona.edu
Assistant AD	Brian Duane (York '15)
Office	(914) 633-2334
E-mail	bduane@iona.edu
Assistant AD	Garrett Murray (Iona '19)
Office	(914) 633-2057
E-mail	gmurray@iona.edu

OVERALL STATISTICS

Game Records

Record	Overall	Home	Away	Neutral
ALL GAMES	4-10	2-4	1-4	1-2
CONFERENCE	1-2	1-1	0-1	0-0
NON-CONFERENCE	3-8	1-3	1-3	1-2

Score by Periods

Team	1st	2nd	OT	TOT
Iona	450	481	0	931
Opponents	495	529	0	1024

Team Box Score

No.	Player				Total		3-Point		F-Throw		Rebounds											
		GP-GS	MIN	AVG	FG-FGA	FG%	3FG-3FGA	3FG%	FT-FTA	FT%	OFF	DEF	TOT	AVG	PF	DQ	A	TO	BLK	STL	PTS	AVG
3	REAVES, Dejour	14-14	478:28	34.2	82-194	.423	26-74	.351	46-53	.868	22	44	66	4.7	29	0	23	19	1	32	236	16.9
2	NJIE JR., Adam	14-12	420:39	30.0	59-161	.366	13-47	.277	21-34	.618	13	23	36	2.6	27	1	42	41	0	16	152	10.9
0	PATTERSON, James	12-9	279:39	23.3	40-118	.339	11-44	.250	29-39	.744	35	38	73	6.1	30	0	10	32	3	23	120	10.0
32	MOUNDI, Yaphet	14-9	281:18	20.1	39-78	.500	0-0	.000	29-61	.475	29	60	89	6.4	30	0	10	24	12	20	107	7.6
4	RUPERT, Clarence	10-9	232:31	23.3	24-52	.462	4-14	.286	19-32	.594	24	22	46	4.6	21	0	19	21	6	7	71	7.1
8	WINBORNE, Christian	3-3	73:19	24.4	6-19	.316	1-6	.167	7-8	.875	2	5	7	2.3	11	1	5	4	0	7	20	6.7
24	MENARD, Justin	11-0	204:18	18.6	17-50	.340	11-31	.355	8-9	.889	1	5	6	0.5	13	0	22	11	2	5	53	4.8
25	BUNDY, Kernan	11-2	189:50	17.3	14-32	.438	6-13	.462	12-12	1.000	24	18	42	3.8	24	0	5	10	2	7	46	4.2
12	MICHIGAN, Josh	2-0	25:54	13.0	4-4	1.000	0-0	.000	0-0	.000	3	2	5	2.5	6	0	1	0	0	0	8	4.0
23	WALLACE, JoJo	6-0	62:11	10.4	8-28	.286	2-10	.200	0-0	.000	2	5	7	1.2	1	0	0	4	0	0	18	3.0
7	JUNGERS, Luke	11-3	121:29	11.0	10-28	.357	9-26	.346	1-4	.250	1	7	8	0.7	16	0	4	10	1	7	30	2.7
10	EMUOBOR, Comeh	13-2	158:31	12.2	13-44	.295	1-10	.100	7-15	.467	17	14	31	2.4	10	0	7	17	0	4	34	2.6
33	BARR, Jalen	10-6	166:37	16.7	7-23	.304	0-3	.000	8-14	.571	8	18	26	2.6	33	2	7	9	7	8	22	2.2
1	HOGARTH, Jacob	11-1	105:13	9.6	6-17	.353	0-4	.000	2-4	.500	6	9	15	1.4	16	0	3	7	2	4	14	1.3
Team											42	21	63					17				
Total		14	2800		329-848	.388	84-282	.298	189-285	.663	229	291	520	37.1	267	4	158	226	36	140	931	66.5
Opponents		14	2800		344-721	.477	119-316	.377	217-298	.728	128	330	458	32.7	241	4	197	238	62	98	1024	73.1

Team Statistics

	IONA	OPP
Scoring	931	1024
Points per game	66.5	73.1
Scoring margin	-6.6	-
Field goals-att	329-848	344-721
Field goal pct	.388	.477
3 point fg-att	84-282	119-316
3-point FG pct	.298	.377
3-pt FG made per game	6.0	8.5
Free throws-att	189-285	217-298
Free throw pct	.663	.728
F-Throws made per game	13.5	15.5
Rebounds	520	458
Rebounds per game	37.1	32.7
Rebounding margin	+4.4	-
Assists	158	197
Assists per game	11.3	14.1
Turnovers	226	238
Turnovers per game	16.1	17.0
Turnover margin	+0.9	-
Assist/turnover ratio	0.7	0.8
Steals	140	98
Steals per game	10.0	7.0
Blocks	36	62
Blocks per game	2.6	4.4
Winning streak	0	-
Home win streak	0	-
Attendance	11150	15541
Home games-Avg/Game	6-1858	5-3108
Neutral site-Avg/Game	-	3-285

Team Results

Date	Opponent		Score	Att.
11/04/2024	at Princeton	L	80-81	1690
11/08/2024	at Hofstra	L	76-90	3347
11/12/2024	Delaware	L	58-64	2028
11/15/2024	Vermont	W	62-59	2200
11/20/2024	at West Virginia	L	43-86	8591
11/25/2024	Cornell	L	68-84	2000
11/29/2024	vs Tarleton St.	W	62-51	237
11/30/2024	vs Indiana St.	L	80-83	325
12/01/2024	vs Rice	L	66-70	294
12/06/2024	at Sacred Heart	L	59-83	1126
12/08/2024	Saint Peter's	W	72-63	1610
12/22/2024	at Colgate	W	79-73	787
12/29/2024	Harvard	L	61-67	1610
01/03/2025	Marist	L	65-70	1702





# IONA GAELS BASKETBALL

## RADIO-TV ROSTER



**JAMES PATTERSON**

**0** Jr. • G/F • 6-7 • 200  
RICHMOND, VA



**JACOB HOGARTH**

**1** Fr. • F • 6-9 • 210  
BROOKLYN, NY  
*HOG-E-GARTH*



**ADAM NJIE JR.**

**2** Fr. • G • 6-3 • 175  
BRONX, NY  
*JYE*



**DEJOUR REAVES**

**3** Sr. • G • 6-0 • 170  
SYRACUSE, NY  
*DAH-ZHOR*



**CLARENCE RUPERT**

**4** Sr. • F • 6-8 • 240  
PHILADELPHIA, PA  
*ROO-PERT*



**TYRUSE BOOCK**

**5** Jr. • G • 6-3 • 190  
NEW YORK, NY  
*TY-ROOSE BOOK*



**LUKE JUNGERS**

**7** Jr. • F • 6-9 • 220  
OMAHA, NE  
*JUNG-ERS*



**CHRISTIAN WINBORNE**

**8** Jr. • G • 6-2 • 185  
BALTIMORE, MD



**COMEH EMUOBOR**

**10** So. • G • 6-5 • 205  
RALEIGH, NC  
*CO-MAY EH-MOE-BORE*



**JOSH MICHIGAN**

**12** Fr. • G • 6-4 • 195  
BRICK, NJ



**JoJo WALLACE**

**23** Fr. • G • 6-3 • 175  
MILFORD, CT



**JUSTIN MENARD**

**24** Fr. • G • 6-3 • 175  
HIGGANUM, CT  
*(HT: HIGG-AH-NUM)*



**KERNAN BUNDY**

**25** Jr. • G • 6-3 • 190  
OVERLAND PARK, KS  
*CURR-NAN*



**YAPHET MOUNDI**

**32** Jr. • F • 6-8 • 205  
PARIS, FRANCE  
*YA-FET MOON-DEE*



**JALEN BARR**

**33** Sr. • G/F • 6-4 • 185  
CHARLOTTE, NC  
*JAY-LEN*

### COACHING STAFF



**TOBIN ANDERSON**

HEAD COACH  
SECOND SEASON



**TOM BONACUM**

ASSISTANT COACH  
SECOND SEASON



**KAM MURRELL**

ASSISTANT COACH  
SECOND SEASON



**PATRICK WALLACE**

ASSISTANT COACH  
SECOND SEASON



**KYLE WASHINGTON**

ASSISTANT COACH  
SECOND SEASON



**RAY SAVAGE**

DIR. OF OPERATIONS  
SECOND SEASON



**LUKE TESTANI**

DIR. OF ANALYTICS  
SECOND SEASON